

PO Box 425
Baldwinsville, NY 13027
800 356-8964 315 638-9431

FAX 315 638-9433

www.typac.net
info@typac.com

**ATLANTIS** 

AUTOMATIC POLYPROPYLENE

# ACTOMATIC TOETT NOT TELNE

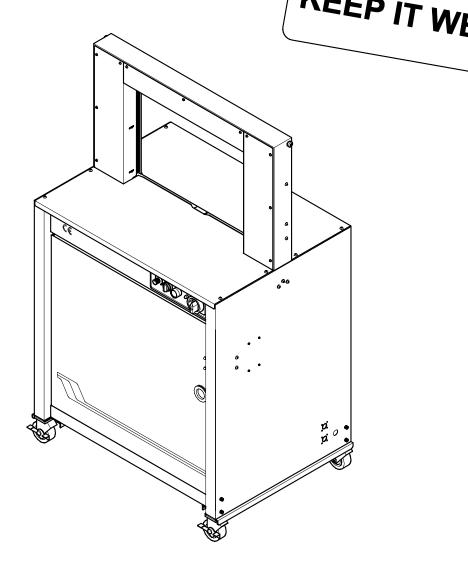
STRAPPING MACHINE

SM 2000

**OPERATION MANUAL** 

& SPARE PARTS LIST





# PART I

# **CONTENTS**

1.	Safety Instructions	. 1~2
2.	Construction and Function of Units	. 3~4
3.	General Safety Remarks	5~8
	(1) Basic Operation	
	(2) Basic Safety Precautions	
	(3) Safety Instructions Governing Specific Operational Phases	
	(4) Warning of Electrical Dangers	
	(5) Grounding Instructions Shall Include the Following	
	(6) Extension Cords	
4.	Machine Information	8~17
	(1) Areas of Application and Machine Description	
	(2) Technical Safety Devices	
	(3) Electrical Specifications	
	(4) Technical Data	
	(5) Machine and Operating Elements	
	(6) Installation Diagram	
	(7) Wiring Diagram	
	(8) Pneumatic System Diagram	
5.	Operating the Machine	. 18~26
	(1) How to Load and Thread P.P. Strap, and How to Operate	4.0
	(2) Strap Tension Adjustment	
	(3) How to Adjust the Right Strap Guide After Changing to a	
	Different Strap Width	20
	(4) How to Adjust the Pressure Between the Feed Wheels of M2.	
	(5) SQ2 Functioning	
	(6) How to Adjust the Strap Amount in the Accumulator Box	
	(7) Timer Box Functioning	
	(8) Installation of Cylinder Unit	26

# PART I

# **CONTENTS**

6.	Preventive Maintenance	.27
	(1) Maintenance and Lubrication	
7.	Transport Safety Devices	. 28

# 1. Safety Instructions

### (1) Before operating

a. Please always wear proper eye protection and safety gloves before operating this machine.



Eye protection must be worn



Safety gloves must be worn

- b. Please make sure if the power voltage is correct.
- c. It can only be operated with P.P. strap; not PET strap or Polyester cord strap.


### (2) During operating

- a. The weight of package should not exceed 80kg, and the size should not be less than 80mmx20mm
- b. Check if the machine emits any smokes or unusual sound when it is running.
- c. Warning
  - a-1. For your own safety, please read instruction manual before operating. Keep away from arch while the machine is running.
  - b-2. Do not put your hands or body into the Archworking area when the machine is running.

## (3) After operating

- a. Please pull out the power plug.
- b. Please get rid of the dirt or impurity on the machine.

# (4) Signs



Caution, risk of electric shock



Do not touch!

### (5) Maintenance

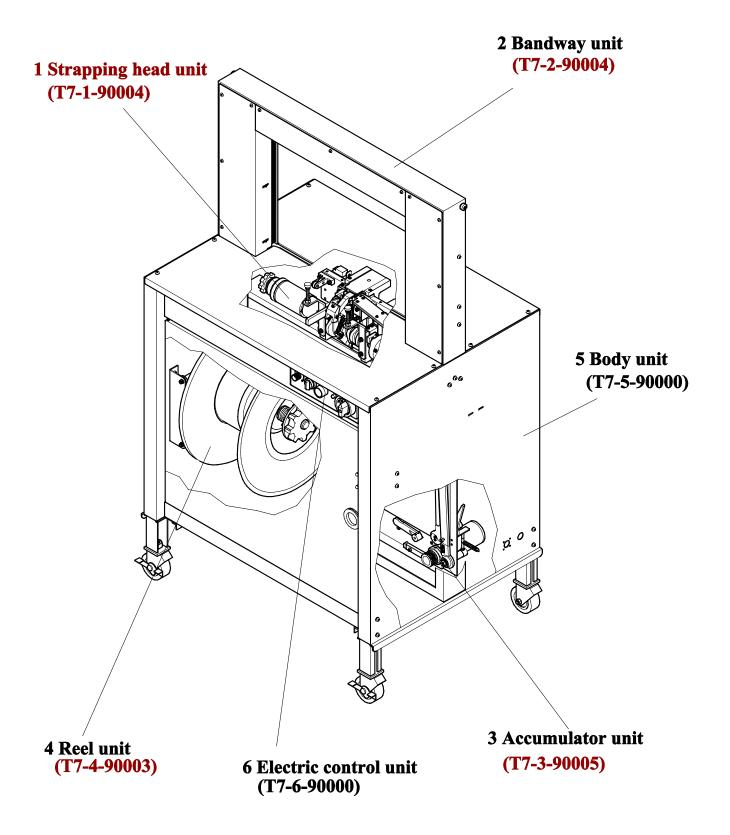
- a. Please turn off the power before opening the top plate.
- b. Please do not touch the heater due to the high temperature.
- c. Be careful with the heater if you open the upper rear top plate for 30mm.

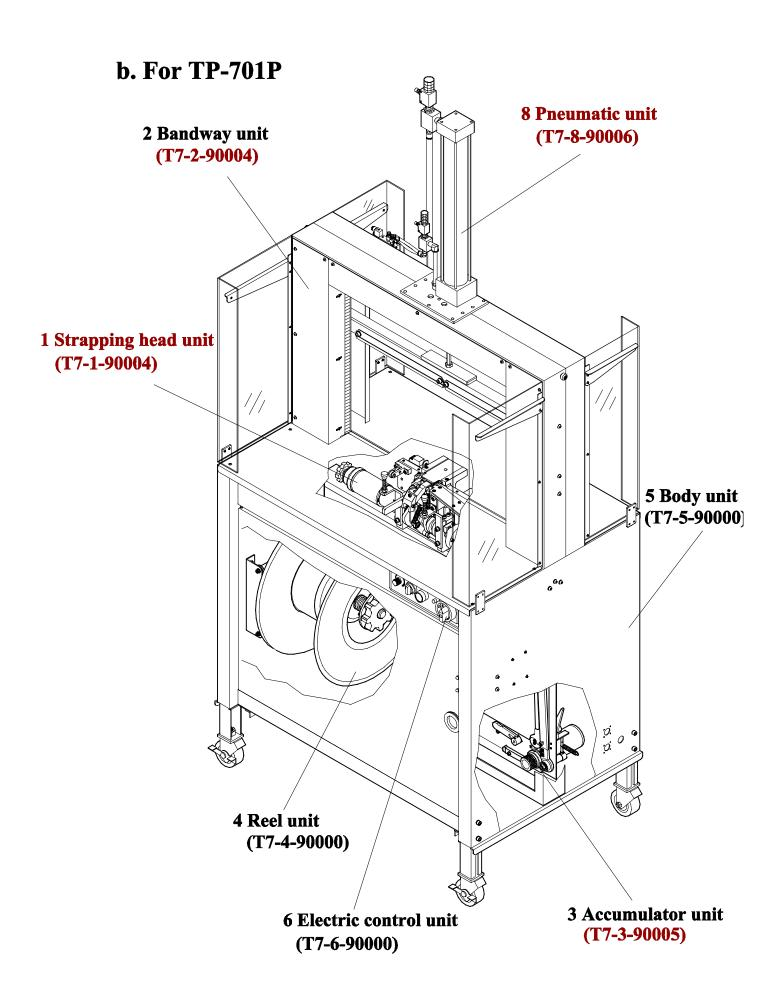
### (6) Other remainders

- a. Do not alter or bypass protective interlocks
- b. A safety manual must remain attached to the machine at all times
- c. Do not alter circuits and machine unless authorized to do so by the manufacturer.
- d. All electrical apparatus must be properly grounded.
- e. Wire the machine according to the local electrical code.

# 2. Construction and Function of Units

# a. For TP-701





## 3. General Safety Remarks

### (1) Basic Operation

The manual and the safety remarks are to be read before use. The operation manual is to be kept with the machine. Intervals for maintenance and inspections are to be adhered to.

The machine was built in accordance with state-of-the-art standards and recognized safety rules. Nevertheless, Improper use may cause a risk to life and limb of the user or a third party and it may cause damage to the machine and other material property.

The machine must only be used in technically perfect condition in accordance with its designated use and the instructions stated in the operation manual. It is only to be operated by reliable, well trained personnel that is aware of the risks in using the machine. Therefore, any malfunctions, especially those affecting the safety of the machine, must be eliminated.

The machine may be operated for its designated use only.

### (2) Basic Safety Precautions

The user is to be instructed in all other generally applicable legal and other mandatory regulations relevant to accident prevention and environmental protection in addition to the operation instructions.

Long hair must be tied back or otherwise secured, garments must be closefitting and no jewelry may be worn for reasons of security.

Use protective equipment whenever required by circumstances or by law.

Carefully observe all safety instructions and warnings attached to the machine and make sure that they are always complete and perfectly legible.

Always make sure that persons being trained and instructed in working on or with the machine are permanently supervised by an experienced person.

Work on the electrical system and equipment of the machine is only to be carried out by a skilled electrician or by instructed persons under the supervision and guidance of a skilled electrician and in accordance with the rules and regulations of electrical engineering.

#### (3) Safety Instructions Governing Specific Operational Phases

Avoid any operation mode that might be unsafe.

All necessary precautions to ensure that the machine is only used being in a safe and reliable state are to be taken. The machine is only to be operated if all protective and safety devices, such as removable safety devices, emergency shut-off equipment, noise-protection elements and exhausters are in right place and fully functional.

The machine is to be checked for damage and defects at least once per work shift. Any changes including the working behaviour of the machine are to be reported to competent persons immediately. If necessary, the machine is to be stopped and locked off immediately.

In case of any malfunction the machine is to be stopped and locked off immediately and the defect has been eliminated.

Generally make sure that nobody is at risk before starting the machine.

Operating personnel are to be briefed before executing special operations and maintenance work and a supervisor is to be appointed.

Always tighten unscrewed connections after maintenance and repair.

After completing maintenance and repair all safety devices removed for setting up or repairing the machine must be refitted and checked for functionality immediately.

To minimize the environmental impact all consumables and replaced parts must be disposed of safely.

Before starting the machine check that the accessories have been stowed away safely.

Operations that may be a risk to the stability of the machine are to be avoided.

Do not step on conveying equipment.

### (4) Warning of Electrical Dangers

### **Electrical Energy**

Only use original fuses with specified current rating. Switch off the machine immediately in case of trouble occurring in the electrical system.

Only a skilled electrician or specially instructed personnel under the supervision of a skilled electrician may work on the electrical system and always in accordance with the applicable electrical engineering rules.

If necessary according to the regulations, the power supply to the machine is to be cut off from parts of the machine for inspection, maintenace and repair work. Safe working procedures are to be employed while working on the machine in accordance with local and national legal regulations.

The electrical equipment of the machine is to be checked and inspected at regular intervals. Loose connections or scorched wires must be replaced at once.

Always ensure that work on live parts and elements is carried out under the surveillance of a second person who cuts off the power supply in case of danger by actuating the emergency shut-off or main power switch. Always secure the working area with safety tape and a warning sign. Only use insulated tools for work.

Ground the supply cable and short-circuit components, such as capacitors with a ground rod before starting to work on high-voltage assemblies. Cut off the power supply before doing any work.

Before recommissioning the machine carefully refit and fasten all parts removed for transport.

Before moving the machine always cut off the external power supply. Before recommissioning reconnect the machine to the mains supply properly.

### (5) Gronding Instructions Shall Include the Following:

#### -GROUNDING INSTRUCTIONS

-This product should be grounded. In the event of an electrical short circuit, grounding reduces the risk of electric shock by providing an escape wire for the electric current. This product is equipped with a cord having a grounding wire with an appropriate grounding plug. The plug must be plugged into an outlet that is properly installed and grounded in accordance with all local codes and ordinances.

#### -DANGER-

-Improper installation of the grounding plug bears the risk of electrocution. If repair or replacement of the cord or plug is necessary, do not connect the grounding wire to any of the flat blade terminal. The wire with a green insulation sheath (with or without yellow stripes) is the grounding wire.

- -Check with a qualified electrician or serviceman if the grounding instructions are not completely understood, or if in doubt as to whether the product is properly grounded. Do not modify the plug provided; if it will not fit the outlet, have the proper outlet installed by a qualified electrician.
- -This product is for use on a nominal 120(230)-volt circuit and has a grounding plug. Make sure that the product is connected to an outlet having the same configuration as the plug.

### (6) Extension Cords:

-Only use a 3-wire extension cord that has a 3-blade grounding plug, and a 3-slot receptacle suitable for the plug of the product. Make sure your extension cord is in good condition. When using an extension cord, be sure to use the right cable size to carry the load of your product. A cord of unsufficient capacity will cause a drop in line voltage resulting in loss of power and overheating. Refer to the following table.

#### 4. Machine Information

### (1) Areas of Application and Machine Description

This plastic strapping machine can be used for all types of packing applications and package sizes of 60 mm and up.

This machine is particularly suitable for heavy packaged goods as well as printed products, boxes, etc.

#### **Machine Description**

Fully automatic plastic strapping machine for use with polypropylene strapping

Extra tough construction

Simple, safe and user-friendly operation

Automatic feeding-system

Automatic strap-end ejection

Small-loopejection

Mobile, with large table area and high capacity strap reel

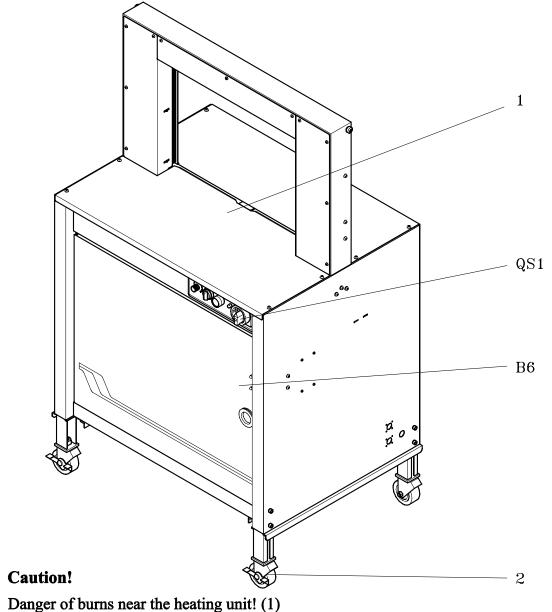
Table surface made of stainless steel

Extremely low noise sealing unit

Strap tension adjustable from low to extremely high and soft tension

### (2) Technical Safety Devices

This machine must only be operated with polypropylene strapping. The use of other synthetic straps can produce substances hazardous to health.



Dangerous points in the machine are covered by the screwed table top.

In case the door is opened approximately 3-5 mm the safety switch (B6) is actuated which keeps the strapping unit from operating even if initiated.

To move the machine the two lockable castors (2) have to be unlocked. Relock the two castors when machine is in new position.

#### **Description of the Safety Devices**

The machine is turned on when connected to the main supply and the main switch QS1 switched to ON position. After approximately 1 minute when the heating element has reached its operating temperature, the machine is ready for use.

The machine is switched on and off with the main switch QS1 which is located on the machine front operating panel.

If it is necessary to make adjustments inside the machine during operation, for example after a strap jam, the table top can be unscrewed. In this case the safety switch B6 cuts off a the supply voltage to the power supply unit and to the heating controller on all poles.

Then all electrical circuits as well as the power boards are de-energized. As soon as the problem has been eliminated the table can be closed and the machine can be operated again.

### (3) Electrical Specifications

System configuration:	1L+N+PE	1L+N+PE
Nominal power:	0.5kW	0.5kW
Rated current:	3A	5A
Rated voltage:	220V/230V/240V	110V
Rated frequency:	50Hz	60Hz
Type of current:	1AC	1AC

#### **Minimum Requirements**

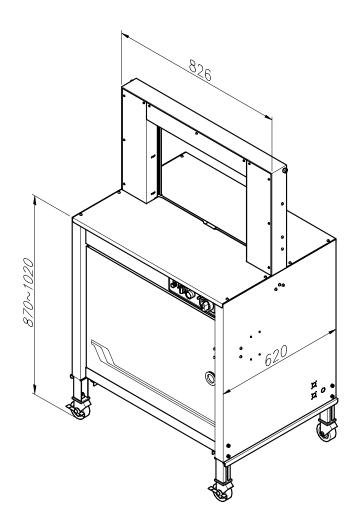
The electrical supply line for the machine has to have a minimum cross-section of at least  $3 \times 1.0 \text{ mm}^2$ .

Maximum fuse protection for the suply line may be up to 10 amps. The machine is connected to a 10 amps earthed 3 pin plug.

The machine must be set up in dry rooms only.

# (4) Technical Data

# a. For TP-701



Sealing method Heat

Strap width: 5.0 mm ,6.0 mm ,9.0 mm Strap thickness: 0.35 mm up to 0.65 mm

Strap reel diameter: 200 mm
Width: 830 mm
Depth: 570 mm

Table height: minimum 870mm maximum 1020mm

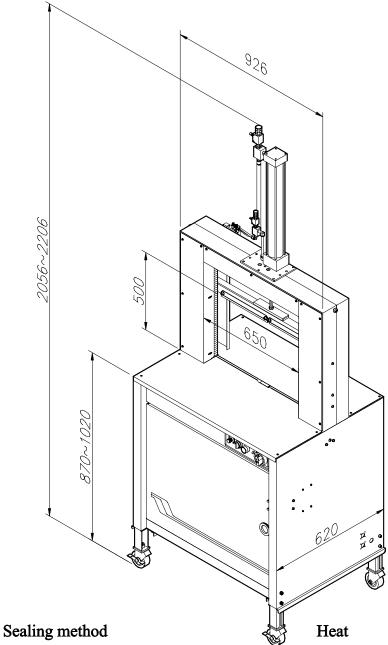
AC 110V, 220V/230V/240V

(50/60Hz) Single phase

Weight: 150kg
Noise emission: 70dB (A)

Electrical connection:

# b. For TP-701P



Strap width:

Strap thickness:

5.0 mm ,6.0 mm ,9.0 mm

0.35 mm up to 0.65 mm

Strap reel diameter: 200 mm
Width: 830 mm
Depth: 570 mm

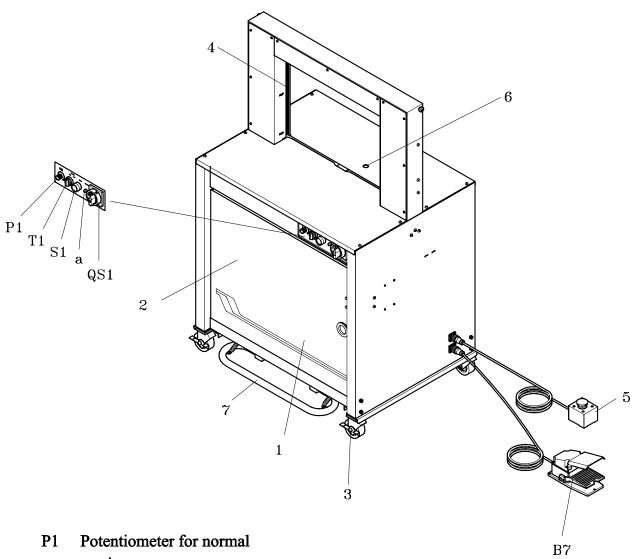
Table height: minimum 870mm maximum 1020mm

Electrical connection: AC 110V, 220V/230V/240V

(50/60Hz) Single phase

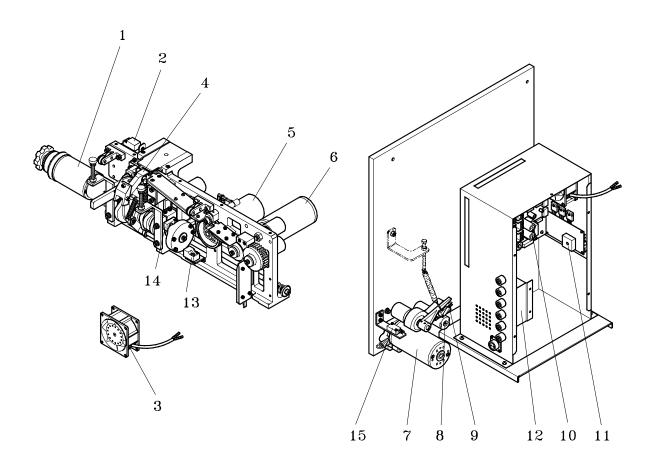
Weight: 170kg
Noise emission: 70dB (A)

# (5) Machine and Operating Elements



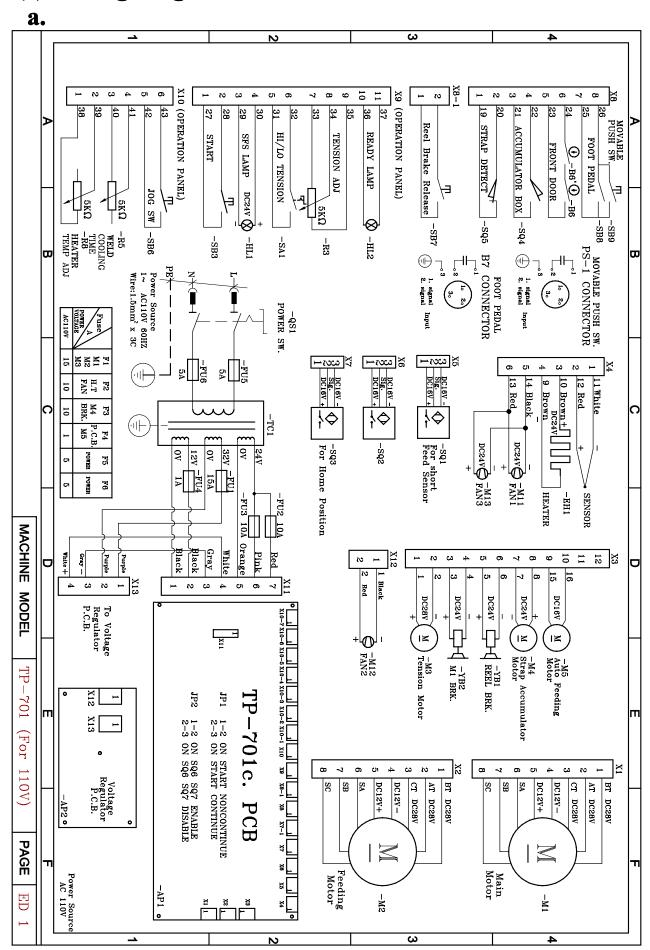
- tension range
- **T**1 Selector switch (normal-low)
- Start switch **S**1
- Ready lamp a
- QS1 Main switch
- Front door 1
- Strap coil 2
- 3 Casters
- Strap chute 4
- Foot pedal **B**7
- Movable control box (OPTION) 5
- Photo eye (OPTION) 6
- Foot Bar (OPTION) 7

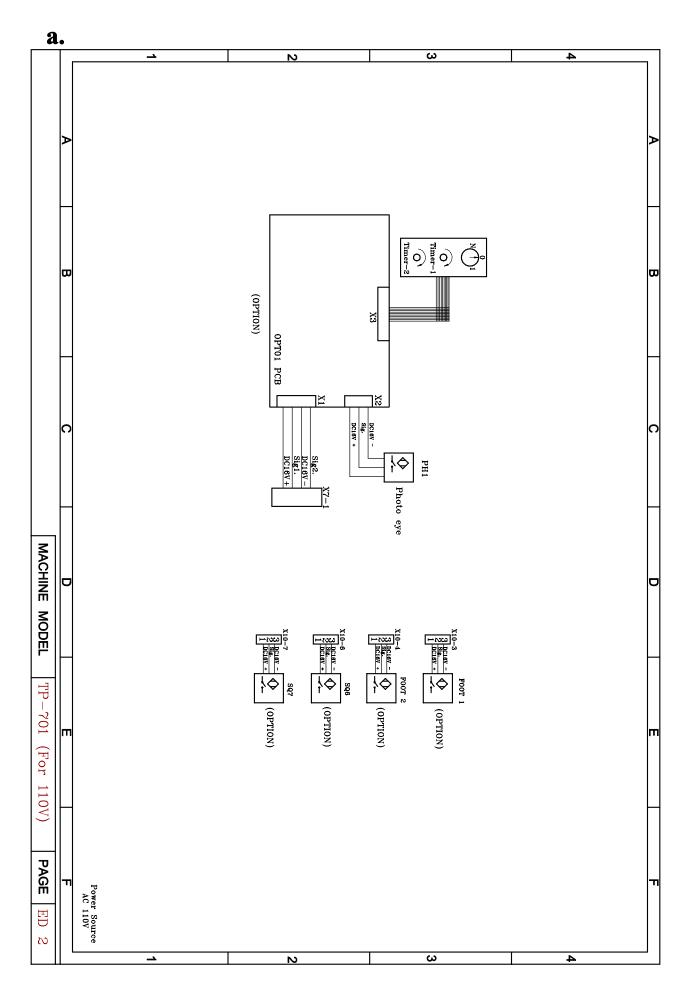
# (6) Installation Diagram

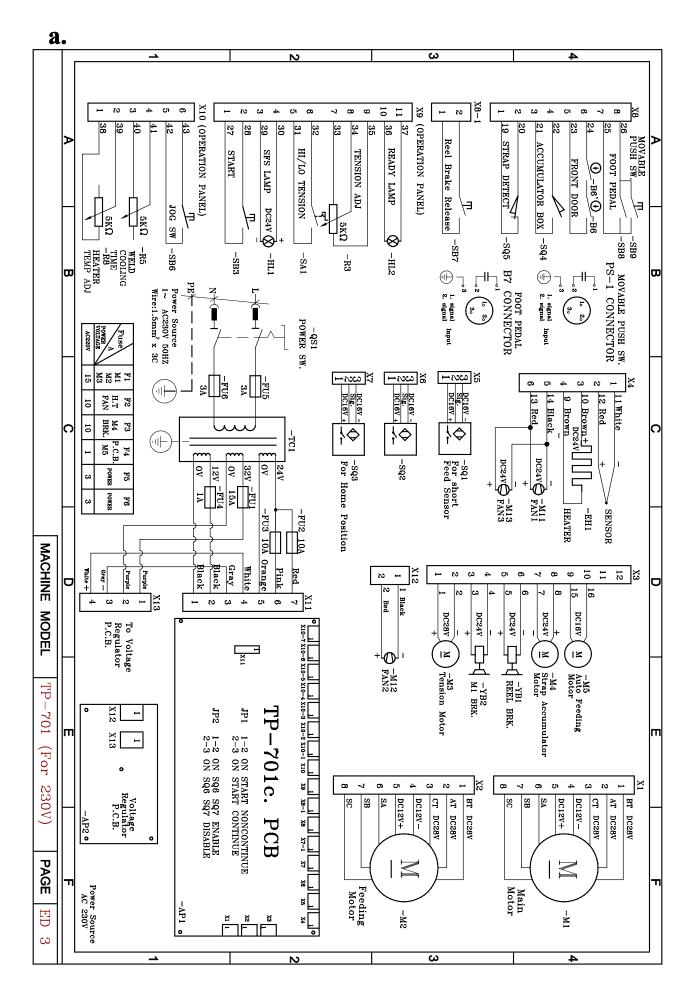


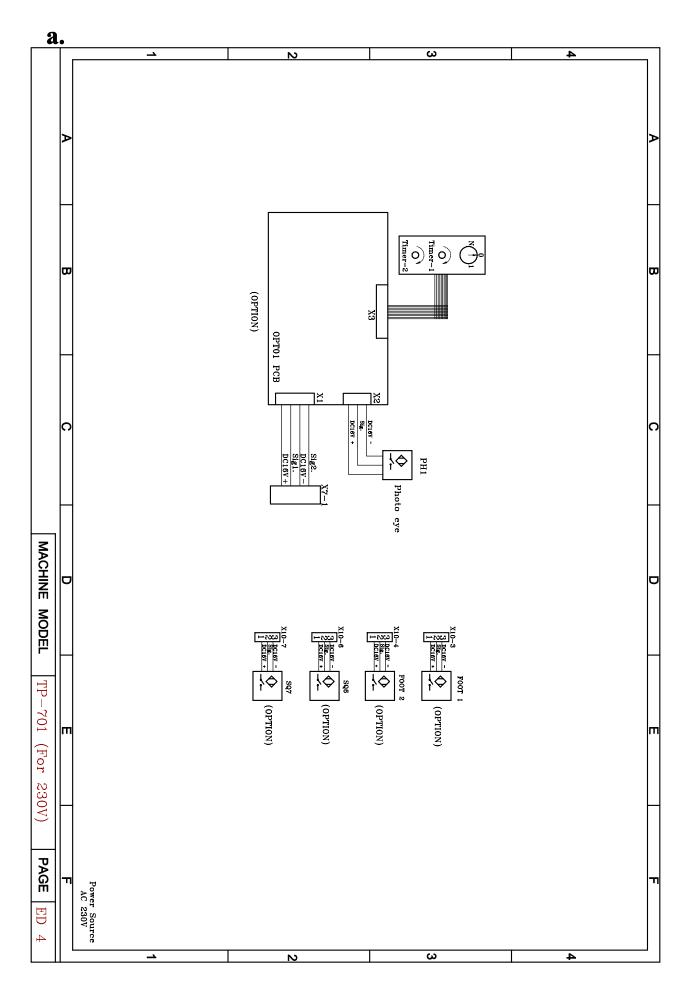
- 1 Main motor M1
- 2 Proximity switch SQ1 (For short feed sensor)
- 3 Fan
- 4 Heater
- 5 Feeding motor M2
- 6 Tension motor M3
- 7 Strap accumulator motor M4
- 8 Automatic feeding motor M5
- 9 Micro switch SQ4 (Control the amount of P.P. strap in the accumulator box)
- 10 P.C.B.
- 11 Auto voltage regulator
- 12 Transformer
- 13 Proximity switch SQ2 (Functioning of values set when connected to tension cam)
- 14 Proximity switch SQ3 (For home position)
- 15 Micro switch SQ5 (End of strap detector switch)

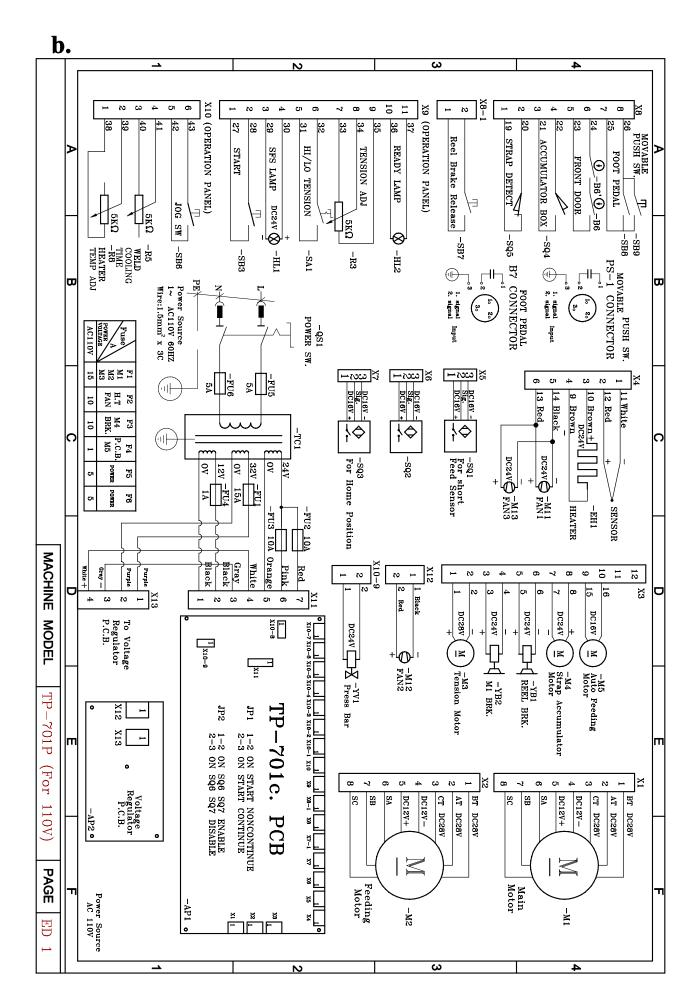
# (7) Wiring Diagram

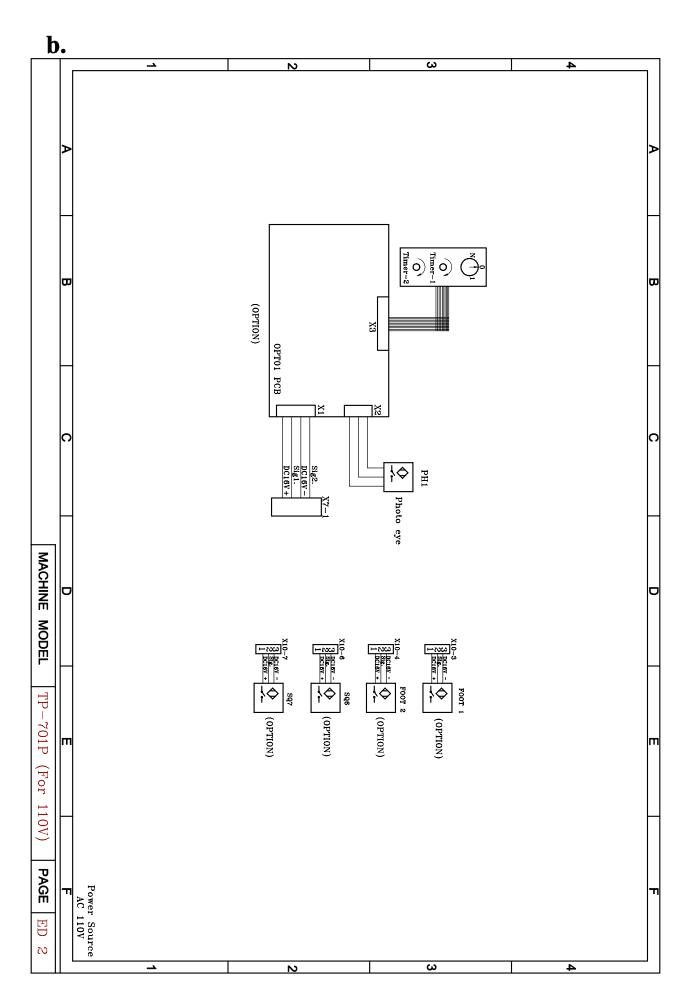


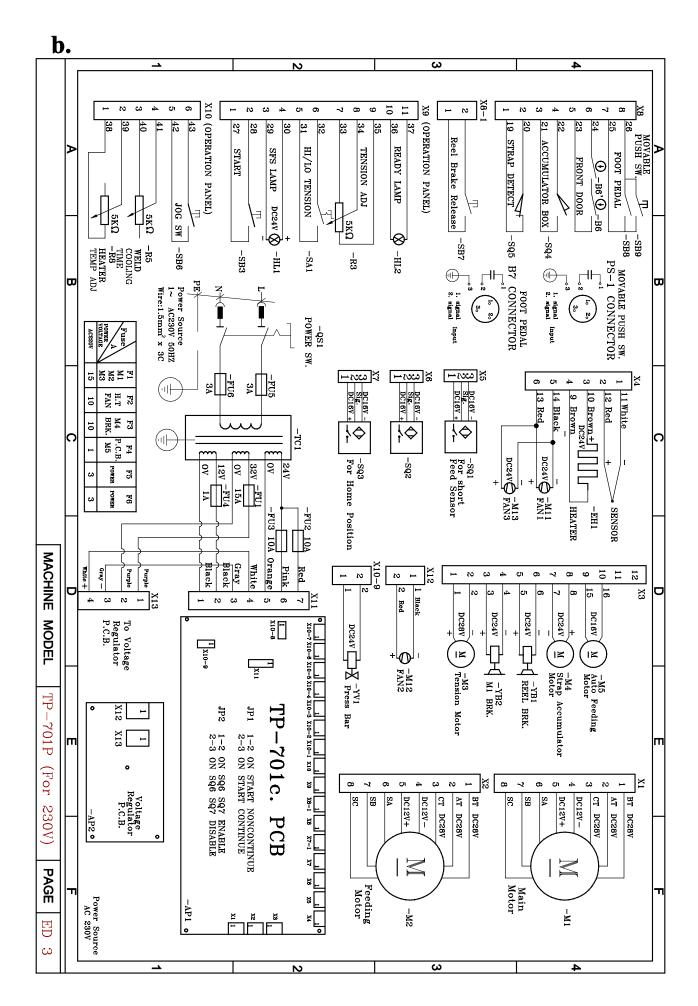


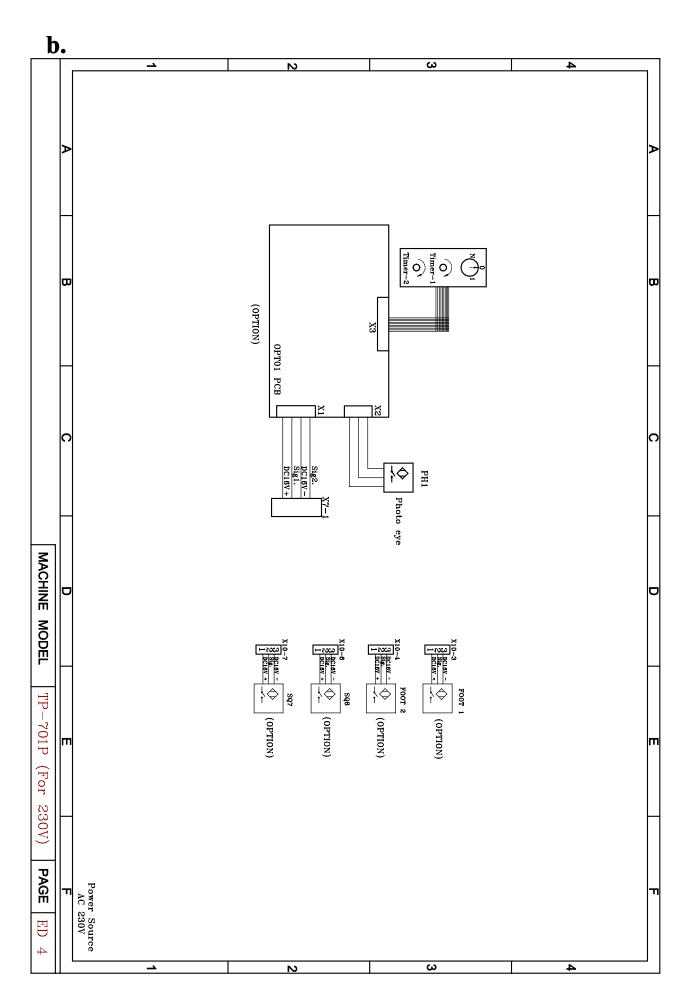




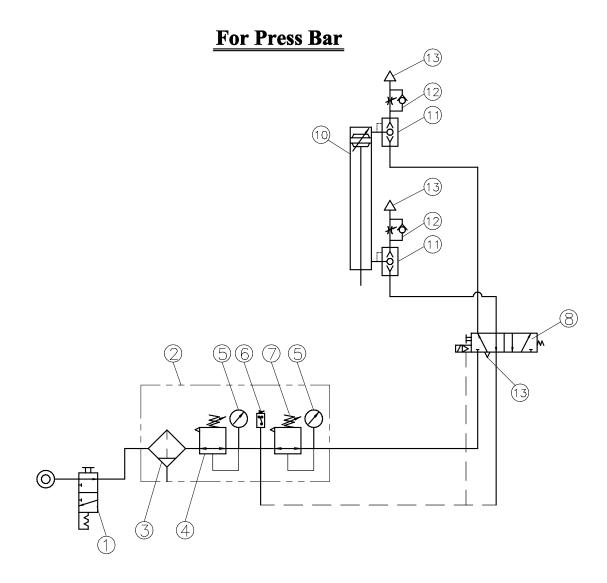








# (8) Pneumatic System Diagram (For TP-701P)



REF. NO.	DESCRIPTION	Q'TY
1	Slide Valve	1
2	Filter/Regulator Combination	1
3	Filter	1
4	Regulator (Hi-Pressure)	1
5	Pressure Guage	2
6	Pressure Switch (SQ11)	1
7	Regulator (Low-Pressure)	1
8	Solenoid Valve (Special)	1
10	Cylinder	1
11	Quick Exhaust Valve	1
12	Control Valve	1
13	Resin Silencer (3/8")	3

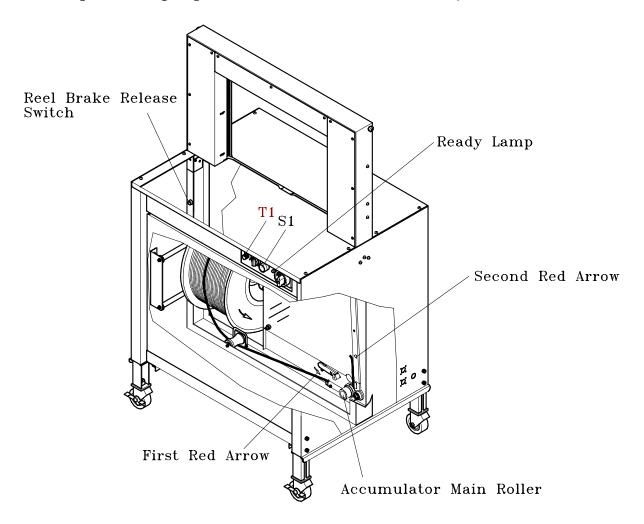
# 5. Operating the Machine

#### (1) How to Load and thread P.P. Strap, and How to Operate

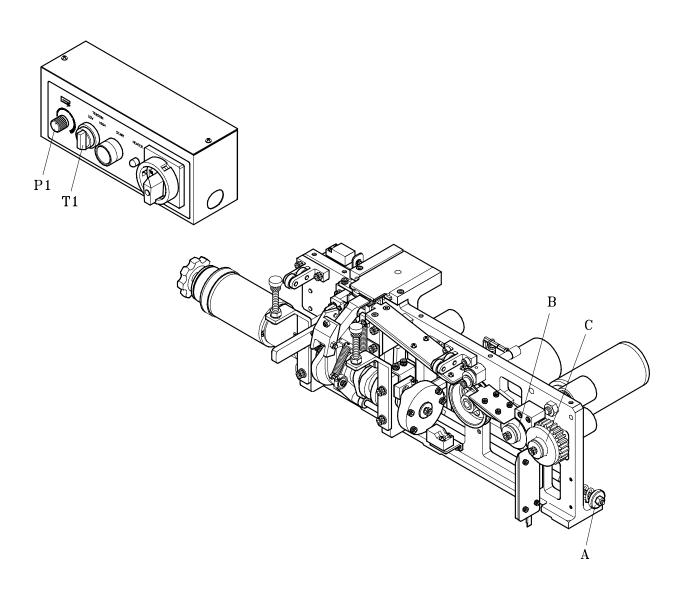
- a. Turn main switch QS1 to ON (about 3 secords, chute will antomatically open).
- b. Open the front door.
- c. Place a strap coil on the reel holder. The direction of the strap coil should be counterclockwise. Then slide on the reel outer flange and tighten with the reel nut handle.
- d. Push the Reel Brake Release Switch with your left hand and pull out about 80 cm of the P.P. strap from the strap coil and thread the strap end in parallel according to its parallel direction over the white plastic guide roller and then into the first inlet (there is First Red Arrow).

Continuously push the strap with your left hand up to the Accumulator Main Roller. Then use your right hand to turn the Accumulator Main Roller counterclockwise until the strap end reaches the Second Red Arrow.

- e. Close the front door to engage safety switch B6.
- f. Push start switch S1 or press down foot pedal switch B7 so that the strap will be automatically fed into the strap chute and reaches the strapping head.
- g. Place the package in the middle of the chute.
- h. Set tension by using selector switch T1 (normal-low).
- i. Push start switch S1 or actuate foot pedal switch B7 to start strapping. (As soon as the heating element reaches the preset working temperature which will take about 2 minutes, the Ready Lamp on the control panel will light up and the Start Switch will be activated).



# (2) Strap Tension Adjustment

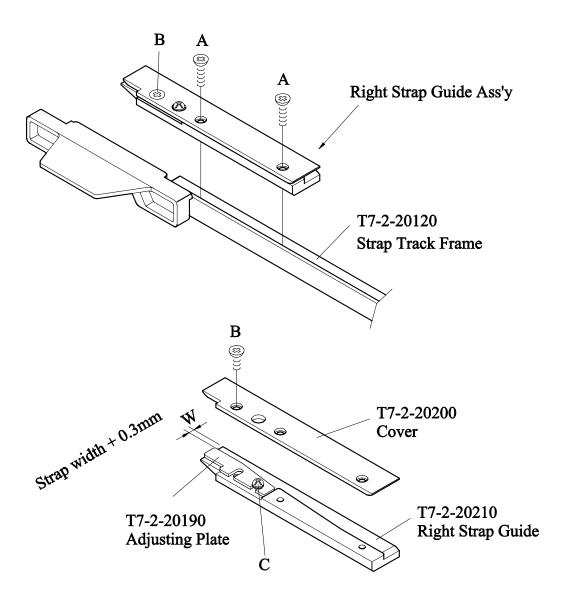


## Adjustment:

P1 will function only if tension selector switch T1 is set to "high". If P1(strap tension adjustment) is on MAX position make sure that A is turned clockwise until the strap is no longer sliding between rollers B and C. Reverse action to reduce strap tension.

# (3) How to Adjust the Right Strap Guide After Changing the Strap Width Between 5mm and 6mm

- a. Please refer to the following drawing and take off the two screws A and then unscrew screw B so that you can take out T7-2-20200 Cover.
- b. Please loosen Screw C and then adjust T7-2-20190 Adjusting Plate so that the width of W is 0.3mm wider than the strap you would like to use. Then, please tighten Screw C.
- c. Please put the T7-2-20200 Cover back and then tighten screws B and A.

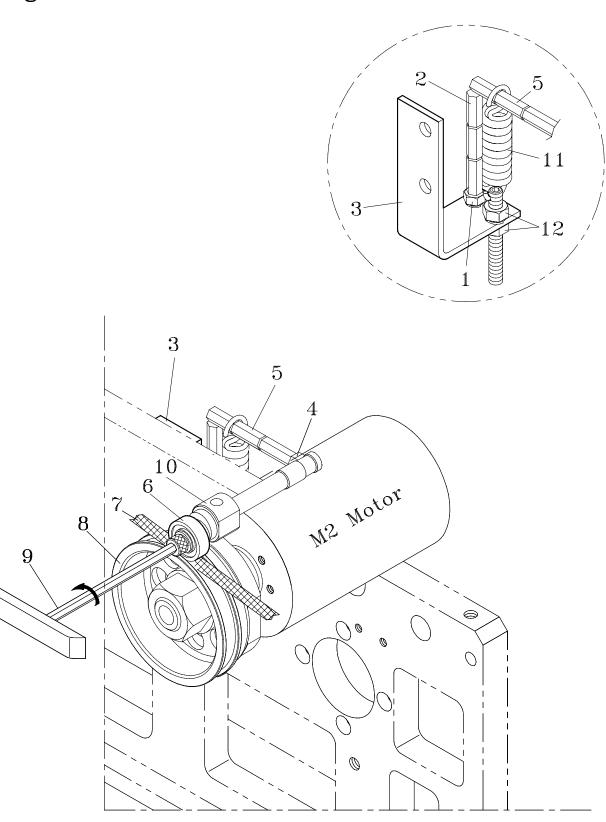


### (4) How to Adjust the Pressure Between the Feed Wheels of M2.

Please refer to the following drawing. (Fig. 1)

- a. Please loosen #1. Then, turn up #2 until its bottom is equal with the bottom of #3.
- b. Please loosen #4 & #5.
- c. Please put the strap you are using (called #7 in the drawing) between #6 and #8.
- d. Please slightly turn the wrench (shown as #9 in the drawing) to the left to make #6 lightly press on #7. At the same time, please also make #5 press on #2. Then tighten #5 and then #4 while you still have not released wrench #9. After you have tightened #5 and #4, you can take out wrench #9.
- e. Pull #11 Spring down about 3mm then fix #12 Nut.
- f. Please turn #2 down until there is about at the least 1 mm clearance between #2 and #5. Then, tighten #1 Nut.
- g. Take away #7 Strap.
- h. Now, the pressure of rollers has been set. Please pay attention that there should not be any clearance left for the #10 Shaft to move forward or backward after you have tightened #5 & #4.

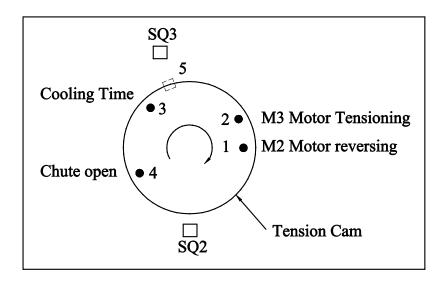
Fig. 1



## (5) SQ2 Functioning

This switch has the following functions when it is activated by different lobes of Tension Cam T7-1-11210 (the following drawing):

- a. The drawing shows machine at home position, This is because SQ3 is activated by point 5 and makes motor M1 stop.
- b. When the machine works, motor M1 starts to turn clockwise. When point 1 of tension cam rotates and activates SQ2, motor M1 will stop and motor M2 will do reversing.
- c. When point 2 of tension cam rotates and activates SQ2, motor M1 will stop and motor M3 will do tensioning. However, when tension selestor switch is set at "low", point 2 will not work.
- d. When point 3 of tension cam rotates and activates SQ2, motor M1 will stop and press bar will keep holding the sealed point of the strap. However, when weld cooling time adjustment knob is turned to the lowest position, point 3 will not work.
- e. When the strap can not reach the sealing point through chute, motor M1 will run in opposite direction. The tension cam rotates in opposite direction and when point 4 of tension cam activates SQ2, motor M1 will stop and the chute will open. In normal situation (machine works fine), point 4 will not work.



## (6) How to Adjust the Srap Amount in the Accumulator Box

Please refer to the following drawing.

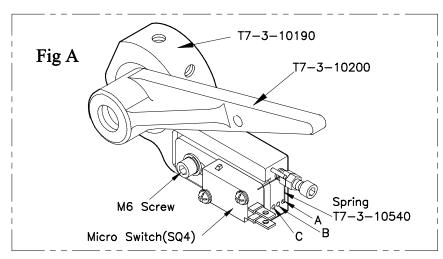
Loosen the M6 Screw, then you can move the SQ4 Micro Switch to adjust the amount of strap in accumulator box. Move SQ4 to the right to increase the amount of P.P. strap and move SQ4 to the left to reduce the amount of P.P. strap. Afterwards, you can retighten the M6 Screw.

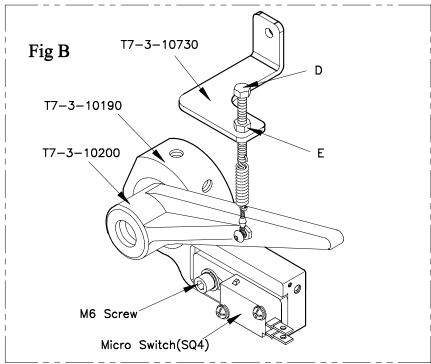
#### a. Fig A For 550W,650W,850W,1050W:

If you have moved the SQ4 Micro Switch to the right up to the bottom but you still do not have enough P.P. strap in the accumulator box, you can gently pull the T7-3-10540 Spring at position A and then insert it into point B or C to increase the amount of P.P. strap in the accumulator box.

#### b. Fig B For 1250W,1650W:

If you have moved the SQ4 Micro Switch to the right up to the bottom but you still do not have enough P.P. strap in the accumulator box, you can loosen nut E and turn the bolt D counter clockwise to increase the amount of P.P. strap in the accumulator box. Finally tighten the nut E.





### (7) Timer Box Functioning (option)

It is used to adjust the photo eye. Below there are the functions for the selector & timers on the timer box:

## (1) Selector Switch

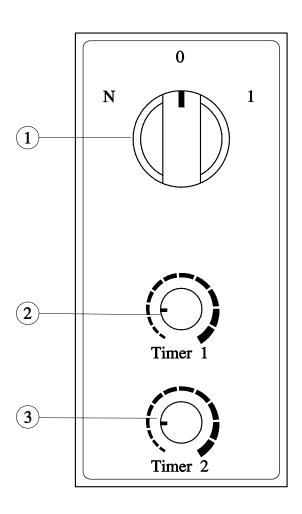
- (a) If this selector switch is set to N, the machine will continuously strap until the package uncovers the photo eye.
- (b) If this selector switch is set to 0, the photo eye will not function. You have to use the start switch or foot pedal switch to activate the cycle.
- (c) If this selector switch is set to 1, the machine will cycle once when the photo eye detects the package.

### (2) Timer 1

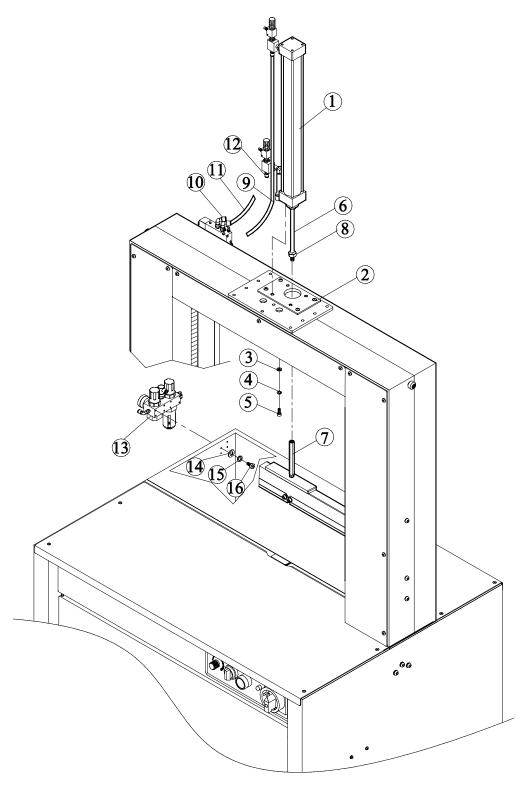
This Timer 1 controls when to start the first cycle after the photo eye detects package. This timer can be adjusted to a value between 0 to 5 seconds.

## 3 Timer 2

This timer controls when to start the following cycles after the first cycle (the intervals between each cycle). This timer can also be adjusted to a value between 0 to 5 seconds.



# (8) Installation of Cylinder Unit



- 1. Stand the cylinder unit 1 and through the shaft 6 into cylinder base 2.
- 2. Fix the cylinder unit 1 on cylinder base 2 by 3, 4, 5.
- 3. Screw the shaft 6 all into 7 then tighten 8 down.
- 4. Insert the PU Tubing 9 into Tube Fitting 10.
- 5. Insert the PU Tubing 11 into Tube Fitting 12.
- 6. Fix the air conditioner (13) on left side of the machine by (14)(15)(6).

### 4. Preventive Maintenance

#### (1) Maintenance and Lubrication

#### Maintenance:

To ensure that the automatic strapping machine is always ready for proper and reliable operation keep to a regular and attentive maintenance schedule.

Thereore keep the machine clean, take particular care of strap guides and the unit.

All small particles of loose strap should always be removed from the machine.

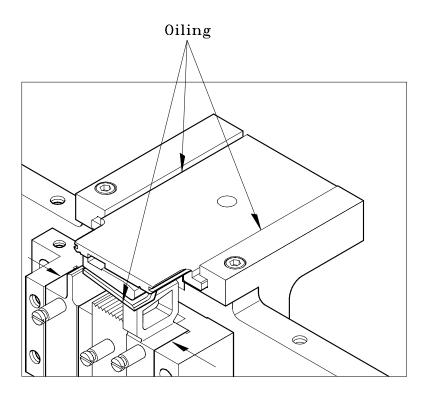
In addition, pay particular attention to the strap guides, the strap feed devices of the unit, the tops of the grippers and seal anvil and the feed devices on the strap accumulator.

These areas must be blown free of strap residues once a week.

#### Lubrication:

The grippers and sealing anvil on the unit have to be lightly lubricated weekly.

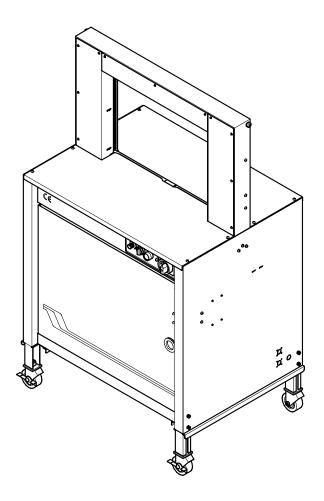
#### (2) Maintenance of the Unit



Lubricate the marked points weekly. Only use resin-free branded oil for lubrication. All other assemblies are maintenance-free. Remember that the strap guides and the sealing unit have to be kept clean!

Note: Any other servicing shall be performed by an authorized service representative.

#### 7. Transport Safety Devices



The machine is to be shipped on a pallet. The machine is lifted using a belt and a lifting device. Proper packaging requires the castors to rest in special recesses. A foldable box is used to cover the machine during transport. Please use a case of sturdy material to protect the machine from damage. To prevent the machine from shipping damage use plastic straps to hold it in place.

To remove the machine from the pallet use belts and a lifting device or remove it manually.

Retain the pallet and box for the event of the machine being re-shipped.

shape	classification		shape	classification
	HBS	•	E	ER
	TMS			RR
	PMS		O	SR
	FMS			SP
	НВ			BR
	THS			MB
	HSS		0	KYA
	CAP		0	KYB
	HN		$\oslash$	KYC
	WN			HBW
	FLG		<b>©</b>	PWA  § 8x § 12~ § 16x0.4~0.8t  § 6x § 13~ § 14x0.8~1.5t
	NTE		0	PWB § 8x § 14~ § 16x1.3~1.5t § 6x § 15~ § 16x1.0~1.5t
	PN			PWC § 8x § 20~ § 23x2.0t § 6x § 16~ § 19x2.0t
0	PW		<u></u>	DS
Ø	SW			ТТР
	TW			FTP
	BWW			

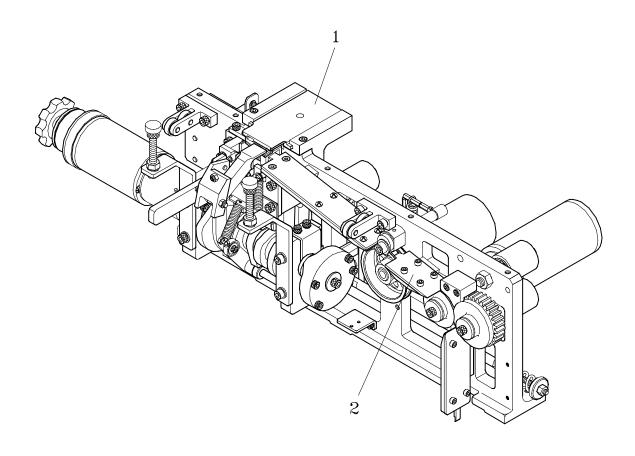
# PART II

# **CONTENTS**

1.	Strapping Head Unit	1~21
2.	Bandway Unit	22~27-5
3.	Accumulator Unit	28~33
4.	Reel Unit	34~36
5.	Body Unit	37~45-1
6.	Electric Control Unit	46~51
7.	Pneumatic Unit	52~57

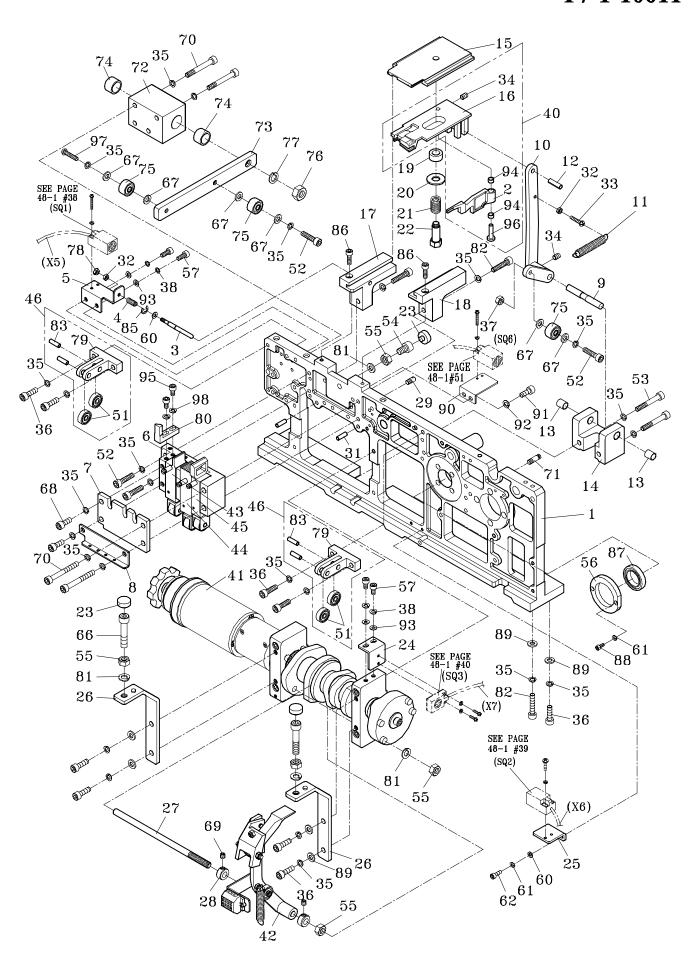
### STRAPPING HEAD UNIT T7-1-90010 T7-1-90011

1



REF.	PART NO.	DESCRIPTION	Q'TY	REMARKS
	T7-1-90010	Strapping Head Unit (For 5-6 mm)	1	
	T7-1-90011	Strapping Head Unit (For 9 mm)	1	
1	T7-1-10010	Strapping Head Group (For 5-6 mm)	1	SEE PAGE 2
	T7-1-10011	Strapping Head Group (For 9 mm)	1	SEE PAGE 2
2	T7-1-20016	Feed Group (For 5-6mm)	1	SEE PAGE 13
	T7-1-20017	Feed Group (For 9mm)	1	SEE PAGE 13

# 1-1 STRAPPING HEAD GROUP T7-1-10010 T7-1-10011



# 1-1 STRAPPING HEAD GROUP

T7-1-10010 T7-1-10011

			,	17 1 10011
REF.	PART NO.	DESCRIPTION	Q'TY	REMARKS
NO.	T7-1-10010	Strapping Head Group (For 5-6mm)	1	
	T7-1-10010	Strapping Head Group (For 9mm)	1	
1	T7-1-10112	Main Body Block	1	
2	T7-1-10550	Switch Lever	1	
3	T7-1-10130	Switch Pin	1	
4	T7-1-10140	Spring	1	
5	T7-1-10150	Switch Bracket	1	
6	TA-064	Bar Guide	1	
7	T7-1-10170	Bar Guide Lid	1	
•	T7-1-10170S	Bar Guide Lid (Stainless Steel Model)	1	
8	T7-1-10180	Spring Hook	1	
9	T7-1-10190	Shaft	1	
10	TA-090	Arm	1	
11	TB-114	Return Spring	1	
12	SP0620	Spring Pin, 6x20	1	
13	MB0808	Metal Bush, 0808	2	
14	T7-1-10240	Arm Block	1	
15	T7-1-10250	Slide Plate	1	
	T7-1-10250S	Slide Plate (Stainless Steel Model)	1	
16	T7-1-10263	Separator (For 5-6mm)	1	
	T7-1-10264	Separator (For 9mm)	1	
17	T7-1-10270	Guide (L)	1	
18	T7-1-10280	Guide (R)	1	
19	T7-1-10290	Bumper	1	
20	T7-1-10300	Washer	1	
21	T7-1-10310	Spring	1	
22	T7-1-10320	Bolt	1	
23	T7-1-10330	Bumper	3	
24	T7-1-10340	Switch Bracket	1	
25	T7-1-10350	Switch Bracket	1	
26	T7-1-10360	Bumper Bracket	2	
27	T7-1-10370	Shaft	1	
28	TA-229	Collar	2	
29	TA-089	Spring Hook	1	
31	SP0514	Spring Pin, 5x14	2	
32	HN04	HN, M4	2	

# 1-1 STRAPPING HEAD GROUP T7-1-10010 T7-1-10011

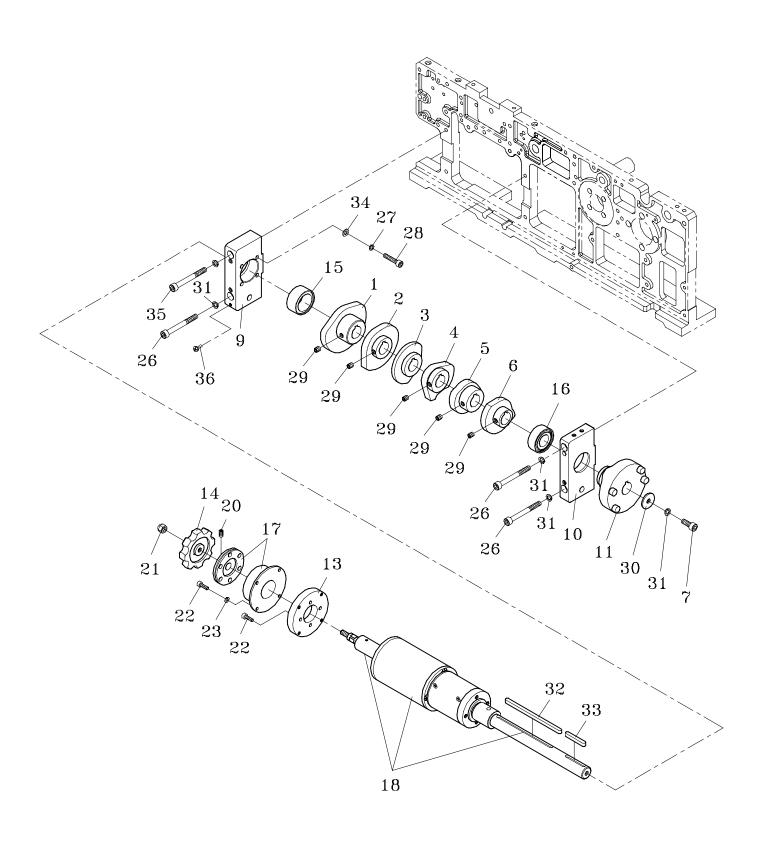
DEE			l	
REF. NO.	PART NO.	DESCRIPTION	Q'TY	REMARKS
33	PMS0420	PMS, M4x20	1	
34	HSS0405N	HSS, M4x5 (N)	1	
35	SW06	SW, M6	29	
	SW06	SW, M6 (For 1250W/1650W)	30	
36	HBS0620N	HBS, M6x20 (N)	7	
37	HN06	HN, M6	1	
38	SW05	SW, M5	4	
40	T7-1-10263A	Separator Ass'y (For 5-6mm)	1	
	T7-1-10264A	Separator Ass'y (For 9mm)	1	
41	T7-1-11000	Cam Group	1	SEE PAGE 6
42	T7-1-12002	Heater Ass'y	1	SEE PAGE 8
43	T7-1-13001	Rear Bar Ass'y	1	SEE PAGE 10
	T7-1-13001S	Rear Bar Ass'y (Stainless Steel Model)	1	SEE PAGE 10
44	T7-1-14002	Press Bar Ass'y	1	SEE PAGE 11
	T7-1-14002S	Press Bar Ass'y (Stainless Steel Model)	1	SEE PAGE 11
45	T7-1-15002	Front Bar Ass'y	1	SEE PAGE 12
	T7-1-15002S	Front Bar Ass'y (Stainless Steel Model)	1	SEE PAGE 12
46	T7-1-16000	Block Ass'y	2	
	DD 44200	5		
51	BR635ZZ	Bearing, 635ZZ	4	
52	HBS0625N	HBS, M6x25 (N)	2	
53	HBS0640HN	HBS, M6x40 (H)(N)	2	
54	HBS0816N	HBS, M8x16 (N)	1	
55	HN08	HN, M8	4	
56	T7-1-10560	Bearing Housing	1	
57	HBS0512N	HBS, M5x12 (N)	4	
60	PW04	PW, M4	4	
61	SW04	SW, M4	4	
62	HBS0412N	HBS, M4x12 (N)	2	
		, , ,		
66	HBS0840HN	HBS, M8x40 (H)(N)	2	
67	PW06B	PW, M6 (B)	2	
	PW06B	PW, M6 (B)(For 1250W~1650W)	4	
68	HBS0616N	HBS, M6x16 (N)	6	
69	HSS0606N	HSS, M6x6 (N)	2	

# 1-1 STRAPPING HEAD GROUP

T7-1-10010 T7-1-10011

REF. NO.	PART NO.	DESCRIPTION	Q'TY	REMARKS
70	HBS0655HN	HBS, M6x55 (H)(N)	6	
71	TA-073	Spring Hook	1	
72	T7-1-10820	Block	1	
73	T7-1-10830	Lever	1	
	T7-1-10831	Lever (For 1250W/1650W)	1	
74	MB1512	Metal Bush, 1512	2	
75	BRNAST6	Bearing, Nast6	2	
	BRNAST6	Bearing, Nast6 (For 1250W/1650W)	3	
76	HN10	HN, M10	1	
77	SW10	SW, M10	1	
78	FLG04	FLG, M4	1	
79	T7-1-10890	Block	2	
80	T7-1-10540	Cutter Holder	1	
	T7-1-10540S	Cutter Holder (Stainless Steel Model)	1	
81	SW08	SW, M8	4	
82	HBS0630N	HBS, M6x30 (N)	5	
83	SP0516	Spring Pin, 5x16	4	
85	ER04	Snap Ring, E-4	1	
86	HBS0520N	HBS, M5x20 (N)	2	
87	BR6905ZZ	Bearing 6905ZZ	1	
88	HBS0416N	HBS, M4x16 (N)	2	
89	PW06C	PW, M6 (C)	10	
90	T7-1-10980	Separator Arm Sensor Bracket (OPTION)	1	
91	HBS0616N	HBS, M6x16 (N) (OPTION)	2	
92	SW06	SW, M6 (OPTION)	2	
93	PW05	PW, M5	4	
94	MB0505	Metal Bush, 0505	2	
95	HBS0308N	HBS, M3x8 (N)	2	
96	T7-1-10390	Shaft	1	
97	THS0625N	THS, M6x25(N) (For 1250W/1650W)	1	
98	SW03	SW, M3	2	
		•		

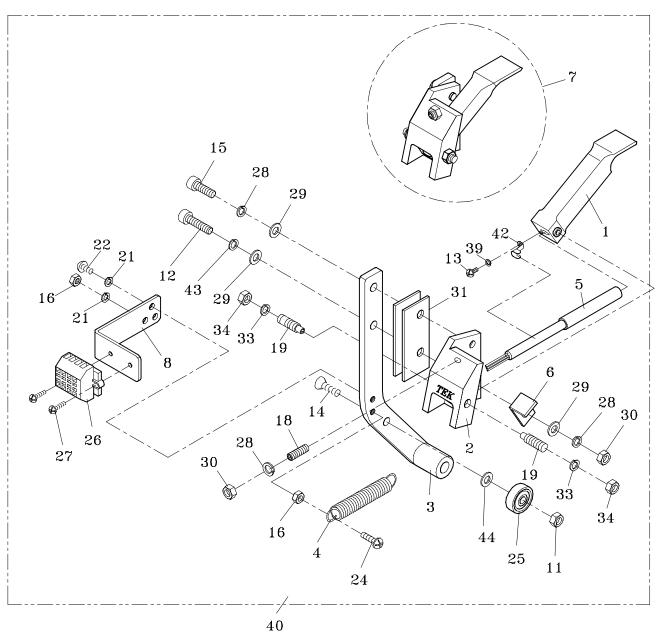
1-1-1 CAM GROUP

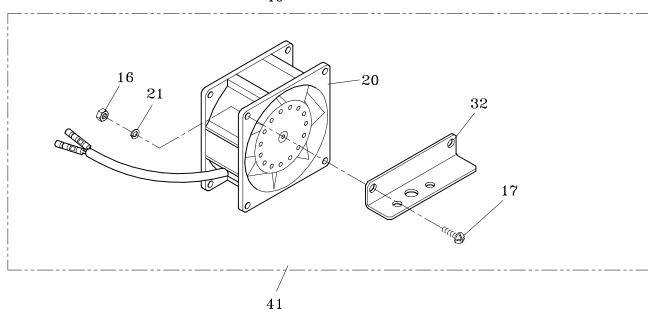


# CAM GROUP

REF. NO.   PART NO.   DESCRIPTION   QTY   REMARKS	1-1-1	<b>L</b>	CAM GROCI		17-1-11000
1         T7-1-1110         Arch Cam         1           2         T7-1-11120         Rear Bar Cam         1           3         T7-1-11130         Heater Cam         1           4         T7-1-11150         Pross Bar Cam         1           5         T7-1-11160         Front Bar Cam         1           6         T7-1-11160         Slide Plate Cam         1           7         HBS0616N         HBS, M6x16 (N)         1           9         T7-1-11200         Bearing Support (L)         1           10         T7-1-12120         Bearing Support (R)         1           11         T7-1-11230         Plate         1           14         T7-1-11240         Handle         1           15         BRHK2516         Bearing, HK2516         1           16         BR6003ZZ         Bearing, 6003ZZ         1           17         T7-1-11270         Magnet Brake         1           18         T7-1-11281         Main Motor Ass'y (M1)         1           20         HSS0608N         HSS, M6x8 (N)         2           21         CAP06         CAP, M6         1           22         HBS0412N         HBS, M5x30 (N)		PART NO.	DESCRIPTION	Q'TY	REMARKS
2       T7-1-11120       Rear Bar Cam       1         3       T7-1-11130       Heater Cam       1         4       T7-1-11140       Press Bar Cam       1         5       T7-1-11160       Front Bar Cam       1         6       T7-1-11160       Slide Plate Cam       1         7       HBS0616N       HBS, M6x16 (N)       1         9       T7-1-1120       Bearing Support (L)       1         10       T7-1-1120       Bearing Support (R)       1         11       T7-1-11210       Tension Cam       1         13       T7-1-11230       Plate       1         14       T7-1-11240       Handle       1         15       BRHK2516       Bearing, HK2516       1         16       BR6003ZZ       Bearing, 6003ZZ       1         17       T7-1-11281       Main Motor Ass'y (M1)       1         20       HSS0608N       HSS, M6x8 (N)       2         21       CAP06       CAP, M6       1         22       HBS0412N       HBS, M4x12 (N)       8         23       SW04       SW, M5       4         26       HBS0655HN       HBS, M5x30 (N)       4		T7-1-11110	Arch Cam	1	
3         T7-1-11130         Heater Cam         1           4         T7-1-11140         Press Bar Cam         1           5         T7-1-11150         Front Bar Cam         1           6         T7-1-11160         Slide Plate Cam         1           7         HBS0616N         HBS, M6x16 (N)         1           9         T7-1-11200         Bearing Support (L)         1           10         T7-1-11210         Bearing Support (R)         1           11         T7-1-11230         Plate         1           14         T7-1-11240         Handle         1           15         BRHK2516         Bearing, HK2516         1           16         BR6003ZZ         Magnet Brake         1           17         T7-1-11270         Magnet Brake         1           18         T7-1-11281         Main Motor Ass'y (M1)         1           20         HSS0608N         HSS, M6x8 (N)         2           21         CAP06         CAP, M6         1           22         HBS0412N         HBS, M5x30 (N)         4           23         SW04         SW, M5         4           24         HBS, M6x50 (N)         5					
4       T7-1-11140       Press Bar Cam       1         5       T7-1-11150       Front Bar Cam       1         6       T7-1-11160       Slide Plate Cam       1         7       HBS0616N       HBS, M6x16 (N)       1         9       T7-1-11190       Bearing Support (L)       1         10       T7-1-11200       Bearing Support (R)       1         11       T7-1-11210       Tension Cam       1         13       T7-1-11230       Plate       1         14       T7-1-11240       Handle       1         15       BRHK2516       Bearing, HK2516       1         16       BR6003ZZ       Bearing, 6003ZZ       1         17       T7-1-11270       Magnet Brake       1         18       T7-1-11281       Main Motor Ass'y (M1)       1         20       HSS0608N       HSS, M6x8 (N)       2         21       CAP06       CAP, M6       1         22       HBS0412N       HBS, M4x12 (N)       8         23       SW04       SW, M5       4         24       HBS0530N       HBS, M6x55 (H) (N)       5         30       TB-223       Washer       1					
5         T7-1-11150         Front Bar Cam         1           6         T7-1-11160         Slide Plate Cam         1           7         HBS0616N         HBS, M6x16 (N)         1           9         T7-1-11190         Bearing Support (L)         1           10         T7-1-11200         Bearing Support (R)         1           11         T7-1-11210         Tension Cam         1           13         T7-1-11230         Plate         1           14         T7-1-11240         Handle         1           15         BRHK2516         Bearing, HK2516         1           16         BR6003ZZ         Bearing, 6003ZZ         1           17         T7-1-11270         Magnet Brake         1           18         T7-1-11281         Main Motor Ass'y (M1)         1           20         HSS0608N         HSS, M6x8 (N)         2           21         CAP06         CAP, M6         1           22         HBS0412N         HBS, M4x12 (N)         8           23         SW04         SW, M5         4           26         HBS0655HN         HBS, M5x30 (N)         4           27         SW05         SW, M5					
6       T7-1-11160       Slide Plate Cam       1         7       HBS0616N       HBS, M6x16 (N)       1         9       T7-1-11190       Bearing Support (L)       1         10       T7-1-11200       Bearing Support (R)       1         11       T7-1-11210       Tension Cam       1         13       T7-1-11230       Plate       1         14       T7-1-11240       Handle       1         15       BRHK2516       Bearing, HK2516       1         16       BR6003ZZ       Bearing, 6003ZZ       1         17       T7-1-11270       Magnet Brake       1         18       T7-1-11281       Main Motor Ass'y (M1)       1         20       HSS0608N       HSS, M6x8 (N)       2         21       CAP06       CAP, M6       1         22       HBS0412N       HBS, M4x12 (N)       8         23       SW04       SW, M4       4         26       HBS0655HN       HBS, M5x30 (N)       4         28       HBS0650HN       HBS, M5x30 (N)       4         29       HSS0606N       HSS, M6x6 (N)       5         30       TB-223       Washer       1					
7       HBS0616N       HBS, M6x16 (N)       1         9       T7-1-11190       Bearing Support (L)       1         10       T7-1-11200       Bearing Support (R)       1         11       T7-1-11210       Tension Cam       1         13       T7-1-11230       Plate       1         14       T7-1-11240       Handle       1         15       BRHK2516       Bearing, HK2516       1         16       BR6003ZZ       Bearing, 6003ZZ       1         17       T7-1-11270       Magnet Brake       1         18       T7-1-11281       Main Motor Ass'y (M1)       1         20       HSS0608N       HSS, M6x8 (N)       2         21       CAP06       CAP, M6       1         22       HBS0412N       HBS, M4x12 (N)       8         23       SW04       SW, M4       4         26       HBS0655HN       HBS, M6x55 (H) (N)       3         27       SW05       SW, M5       4         28       HBS0530N       HBS, M6x6 (N)       5         30       TB-223       Washer       1         31       SW06       SW, M6       5         32					
9 T7-1-11190 Bearing Support (L) 1 10 T7-1-11210 Bearing Support (R) 1 11 T7-1-11210 Tension Cam 1  13 T7-1-11230 Plate 1 14 T7-1-11240 Handle 1 15 BRHK2516 Bearing, HK2516 1 16 BR6003ZZ Bearing, 6003ZZ 1 17 T7-1-11270 Magnet Brake 1 18 T7-1-11281 Main Motor Ass'y (M1) 1  20 HSS0608N HSS, M6x8 (N) 2 21 CAP06 CAP, M6 1 22 HBS0412N HBS, M4x12 (N) 8 23 SW04 SW, M4 4  26 HBS0655HN HBS, M6x55 (H) (N) 3 27 SW05 SW, M5 4 28 HBS0530N HBS, M5x30 (N) 4 29 HSS0606N HSS, M6x6 (N) 5 30 TB-223 Washer 1 31 SW06 SW, M6 5 32 KYA0505101 Key, 5x5x101 1 33 KYA050535 Key, 5x5x35 1 34 PW05 PW, M5 4 35 HBS0650HN HBS, M6x50 (H) (N) 1					
10       T7-1-11200       Bearing Support (R)       1         11       T7-1-11210       Tension Cam       1         13       T7-1-11230       Plate       1         14       T7-1-11240       Handle       1         15       BRHK2516       Bearing, HK2516       1         16       BR6003ZZ       Bearing, 6003ZZ       1         17       T7-1-11270       Magnet Brake       1         18       T7-1-11281       Main Motor Ass'y (M1)       1         20       HSS0608N       HSS, M6x8 (N)       2         21       CAP06       CAP, M6       1         22       HBS0412N       HBS, M4x12 (N)       8         23       SW04       SW, M4       4         26       HBS0655HN       HBS, M6x55 (H) (N)       3         27       SW05       HBS, M5x30 (N)       4         28       HBS0530N       HBS, M6x66 (N)       5         30       TB-223       Washer       1         31       SW06       SW, M6       5         32       KYA0505101       Key, 5x5x101       1         33       KYA050535       Key, 5x5x35       1         34 <td>,</td> <td>IIDSOUTOIV</td> <td>TIDS, WOXTO (IV)</td> <td>1</td> <td></td>	,	IIDSOUTOIV	TIDS, WOXTO (IV)	1	
10       T7-1-11200       Bearing Support (R)       1         11       T7-1-11210       Tension Cam       1         13       T7-1-11230       Plate       1         14       T7-1-11240       Handle       1         15       BRHK2516       Bearing, HK2516       1         16       BR6003ZZ       Bearing, 6003ZZ       1         17       T7-1-11270       Magnet Brake       1         18       T7-1-11281       Main Motor Ass'y (M1)       1         20       HSS0608N       HSS, M6x8 (N)       2         21       CAP06       CAP, M6       1         22       HBS0412N       HBS, M4x12 (N)       8         23       SW04       SW, M4       4         26       HBS0655HN       HBS, M6x55 (H) (N)       3         27       SW05       HBS, M5x30 (N)       4         28       HBS0530N       HBS, M6x66 (N)       5         30       TB-223       Washer       1         31       SW06       SW, M6       5         32       KYA0505101       Key, 5x5x101       1         33       KYA050535       Key, 5x5x35       1         34 <td>9</td> <td>T7-1-11190</td> <td>Bearing Support (L)</td> <td>1</td> <td></td>	9	T7-1-11190	Bearing Support (L)	1	
11       T7-1-11210       Tension Cam       1         13       T7-1-11230       Plate       1         14       T7-1-11240       Handle       1         15       BRHK2516       Bearing, HK2516       1         16       BR6003ZZ       Bearing, 6003ZZ       1         17       T7-1-11270       Magnet Brake       1         18       T7-1-11281       Main Motor Ass'y (M1)       1         20       HSS0608N       HSS, M6x8 (N)       2         21       CAP06       CAP, M6       1         22       HBS0412N       HBS, M4x12 (N)       8         23       SW04       SW, M4       4         26       HBS0655HN       HBS, M6x55 (H) (N)       3         27       SW05       SW, M5       4         28       HBS0530N       HBS, M5x30 (N)       4         29       HSS0606N       HSS, M6x6 (N)       5         30       TB-223       Washer       1         31       SW06       SW, M6       5         32       KYA0505101       Key, 5x5x101       1         33       KYA050535       Key, 5x5x35       1         34       PW0					
13       T7-1-11230       Plate       1         14       T7-1-11240       Handle       1         15       BRHK2516       Bearing, HK2516       1         16       BR6003ZZ       Bearing, 6003ZZ       1         17       T7-1-11270       Magnet Brake       1         18       T7-1-11281       Main Motor Ass'y (M1)       1         20       HSS0608N       HSS, M6x8 (N)       2         21       CAP06       CAP, M6       1         22       HBS0412N       HBS, M4x12 (N)       8         23       SW04       SW, M4       4         26       HBS0655HN       HBS, M6x55 (H) (N)       3         27       SW05       SW, M5       4         28       HBS0530N       HBS, M5x30 (N)       4         29       HSS0606N       HSS, M6x6 (N)       5         30       TB-223       Washer       1         31       SW06       SW, M6       5         32       KYA0505101       Key, 5x5x101       1         33       KYA050535       Key, 5x5x35       1         34       PW05       PW, M5       4         35       HBS0650HN					
14       T7-1-11240       Handle       1         15       BRHK2516       Bearing, HK2516       1         16       BR6003ZZ       Bearing, 6003ZZ       1         17       T7-1-11270       Magnet Brake       1         18       T7-1-11281       Main Motor Ass'y (M1)       1         20       HSS0608N       HSS, M6x8 (N)       2         21       CAP06       CAP, M6       1         22       HBS0412N       HBS, M4x12 (N)       8         23       SW04       SW, M4       4         26       HBS0655HN       HBS, M6x55 (H) (N)       3         27       SW05       SW, M5       4         28       HBS0530N       HBS, M5x30 (N)       4         29       HSS0606N       HSS, M6x6 (N)       5         30       TB-223       Washer       1         31       SW06       SW, M6       5         32       KYA0505101       Key, 5x5x101       1         33       KYA050535       Key, 5x5x35       1         34       PW05       PW, M5       4         35       HBS0650HN       HBS, M6x50 (H) (N)       1	11	1, 111210			
15       BRHK2516       Bearing, HK2516       1         16       BR6003ZZ       Bearing, 6003ZZ       1         17       T7-1-11270       Magnet Brake       1         18       T7-1-11281       Main Motor Ass'y (M1)       1         20       HSS0608N       HSS, M6x8 (N)       2         21       CAP06       CAP, M6       1         22       HBS0412N       HBS, M4x12 (N)       8         23       SW04       SW, M4       4         26       HBS0655HN       HBS, M6x55 (H) (N)       3         27       SW05       SW, M5       4         28       HBS0530N       HBS, M5x30 (N)       4         29       HSS0606N       HSS, M6x6 (N)       5         30       TB-223       Washer       1         31       SW06       SW, M6       5         32       KYA0505101       Key, 5x5x101       1         33       KYA050535       Key, 5x5x35       1         34       PW05       PW, M5       4         35       HBS0650HN       HBS, M6x50 (H) (N)       1	13	T7-1-11230	Plate	1	
15       BRHK2516       Bearing, HK2516       1         16       BR6003ZZ       Bearing, 6003ZZ       1         17       T7-1-11270       Magnet Brake       1         18       T7-1-11281       Main Motor Ass'y (M1)       1         20       HSS0608N       HSS, M6x8 (N)       2         21       CAP06       CAP, M6       1         22       HBS0412N       HBS, M4x12 (N)       8         23       SW04       SW, M4       4         26       HBS0655HN       HBS, M6x55 (H) (N)       3         27       SW05       SW, M5       4         28       HBS0530N       HBS, M5x30 (N)       4         29       HSS0606N       HSS, M6x6 (N)       5         30       TB-223       Washer       1         31       SW06       SW, M6       5         32       KYA0505101       Key, 5x5x101       1         33       KYA050535       Key, 5x5x35       1         34       PW05       PW, M5       4         35       HBS0650HN       HBS, M6x50 (H) (N)       1	14	T7-1-11240	Handle	1	
16       BR6003ZZ       Bearing, 6003ZZ       1         17       T7-1-11270       Magnet Brake       1         18       T7-1-11281       Main Motor Ass'y (M1)       1         20       HSS0608N       HSS, M6x8 (N)       2         21       CAP06       CAP, M6       1         22       HBS0412N       HBS, M4x12 (N)       8         23       SW04       SW, M4       4         26       HBS0655HN       HBS, M6x55 (H) (N)       3         27       SW05       SW, M5       4         28       HBS0530N       HBS, M5x30 (N)       4         29       HSS0606N       HSS, M6x6 (N)       5         30       TB-223       Washer       1         31       SW06       SW, M6       5         32       KYA0505101       Key, 5x5x101       1         33       KYA050535       Key, 5x5x35       1         34       PW05       PW, M5       4         35       HBS0650HN       HBS, M6x50 (H) (N)       1					
17       T7-1-11270       Magnet Brake       1         18       T7-1-11281       Main Motor Ass'y (M1)       1         20       HSS0608N       HSS, M6x8 (N)       2         21       CAP06       CAP, M6       1         22       HBS0412N       HBS, M4x12 (N)       8         23       SW04       SW, M4       4         26       HBS0655HN       HBS, M6x55 (H) (N)       3         27       SW05       SW, M5       4         28       HBS0530N       HBS, M5x30 (N)       4         29       HSS0606N       HSS, M6x6 (N)       5         30       TB-223       Washer       1         31       SW06       SW, M6       5         32       KYA0505101       Key, 5x5x101       1         33       KYA050535       Key, 5x5x35       1         34       PW05       PW, M5       4         35       HBS0650HN       HBS, M6x50 (H) (N)       1					
18       T7-1-11281       Main Motor Ass'y (M1)       1         20       HSS0608N       HSS, M6x8 (N)       2         21       CAP06       CAP, M6       1         22       HBS0412N       HBS, M4x12 (N)       8         23       SW04       SW, M4       4         26       HBS0655HN       HBS, M6x55 (H) (N)       3         27       SW05       SW, M5       4         28       HBS0530N       HBS, M5x30 (N)       4         29       HSS0606N       HSS, M6x6 (N)       5         30       TB-223       Washer       1         31       SW06       SW, M6       5         32       KYA0505101       Key, 5x5x101       1         33       KYA050535       Key, 5x5x35       1         34       PW05       PW, M5       4         35       HBS0650HN       HBS, M6x50 (H) (N)       1			l – – – – – – – – – – – – – – – – – – –		
20 HSS0608N CAP, M6 1 21 CAP06 CAP, M6 1 22 HBS0412N HBS, M4x12 (N) 8 23 SW04 SW, M4 4  26 HBS0655HN SW, M5 4 28 HBS0530N HBS, M5x30 (N) 4 29 HSS0606N HSS, M6x6 (N) 5 30 TB-223 Washer 1 31 SW06 SW, M6 5 32 KYA0505101 Key, 5x5x101 1 33 KYA050535 Key, 5x5x35 1 34 PW05 PW, M5 4 35 HBS0650HN HBS, M6x50 (H) (N) 1					
21       CAP06       CAP, M6       1         22       HBS0412N       HBS, M4x12 (N)       8         23       SW04       SW, M4       4         26       HBS0655HN       HBS, M6x55 (H) (N)       3         27       SW05       SW, M5       4         28       HBS0530N       HBS, M5x30 (N)       4         29       HSS0606N       HSS, M6x6 (N)       5         30       TB-223       Washer       1         31       SW06       SW, M6       5         32       KYA0505101       Key, 5x5x101       1         33       KYA050535       Key, 5x5x35       1         34       PW05       PW, M5       4         35       HBS0650HN       HBS, M6x50 (H) (N)       1		_,	J (1-1-1)		
21       CAP06       CAP, M6       1         22       HBS0412N       HBS, M4x12 (N)       8         23       SW04       SW, M4       4         26       HBS0655HN       HBS, M6x55 (H) (N)       3         27       SW05       SW, M5       4         28       HBS0530N       HBS, M5x30 (N)       4         29       HSS0606N       HSS, M6x6 (N)       5         30       TB-223       Washer       1         31       SW06       SW, M6       5         32       KYA0505101       Key, 5x5x101       1         33       KYA050535       Key, 5x5x35       1         34       PW05       PW, M5       4         35       HBS0650HN       HBS, M6x50 (H) (N)       1	20	HSS0608N	HSS, M6x8 (N)	2	
22       HBS0412N       HBS, M4x12 (N)       8         23       SW04       SW, M4       4         26       HBS0655HN       HBS, M6x55 (H) (N)       3         27       SW05       SW, M5       4         28       HBS0530N       HBS, M5x30 (N)       4         29       HSS0606N       HSS, M6x6 (N)       5         30       TB-223       Washer       1         31       SW06       SW, M6       5         32       KYA0505101       Key, 5x5x101       1         33       KYA050535       Key, 5x5x35       1         34       PW05       PW, M5       4         35       HBS0650HN       HBS, M6x50 (H) (N)       1			• •		
23 SW04 SW, M4 4  26 HBS0655HN HBS, M6x55 (H) (N) 3  27 SW05 SW, M5 4  28 HBS0530N HBS, M5x30 (N) 4  29 HSS0606N HSS, M6x6 (N) 5  30 TB-223 Washer 1  31 SW06 SW, M6 5  32 KYA0505101 Key, 5x5x101 1  33 KYA050535 Key, 5x5x35 1  34 PW05 PW, M5 4  35 HBS0650HN HBS, M6x50 (H) (N) 1			·		
26 HBS0655HN HBS, M6x55 (H) (N) 3 27 SW05 SW, M5 4 28 HBS0530N HBS, M5x30 (N) 4 29 HSS0606N HSS, M6x6 (N) 5 30 TB-223 Washer 1 31 SW06 SW, M6 5 32 KYA0505101 Key, 5x5x101 1 33 KYA050535 Key, 5x5x35 1 34 PW05 PW, M5 4 35 HBS0650HN HBS, M6x50 (H) (N) 1					
27       SW05       SW, M5       4         28       HBS0530N       HBS, M5x30 (N)       4         29       HSS0606N       HSS, M6x6 (N)       5         30       TB-223       Washer       1         31       SW06       SW, M6       5         32       KYA0505101       Key, 5x5x101       1         33       KYA050535       Key, 5x5x35       1         34       PW05       PW, M5       4         35       HBS0650HN       HBS, M6x50 (H) (N)       1			,		
27       SW05       SW, M5       4         28       HBS0530N       HBS, M5x30 (N)       4         29       HSS0606N       HSS, M6x6 (N)       5         30       TB-223       Washer       1         31       SW06       SW, M6       5         32       KYA0505101       Key, 5x5x101       1         33       KYA050535       Key, 5x5x35       1         34       PW05       PW, M5       4         35       HBS0650HN       HBS, M6x50 (H) (N)       1	26	HBS0655HN	HBS, M6x55 (H) (N)	3	
28       HBS0530N       HBS, M5x30 (N)       4         29       HSS0606N       HSS, M6x6 (N)       5         30       TB-223       Washer       1         31       SW06       SW, M6       5         32       KYA0505101       Key, 5x5x101       1         33       KYA050535       Key, 5x5x35       1         34       PW05       PW, M5       4         35       HBS0650HN       HBS, M6x50 (H) (N)       1	27	SW05			
29       HSS0606N       HSS, M6x6 (N)       5         30       TB-223       Washer       1         31       SW06       SW, M6       5         32       KYA0505101       Key, 5x5x101       1         33       KYA050535       Key, 5x5x35       1         34       PW05       PW, M5       4         35       HBS0650HN       HBS, M6x50 (H) (N)       1			·		
30       TB-223       Washer       1         31       SW06       SW, M6       5         32       KYA0505101       Key, 5x5x101       1         33       KYA050535       Key, 5x5x35       1         34       PW05       PW, M5       4         35       HBS0650HN       HBS, M6x50 (H) (N)       1		HSS0606N	` '		
31       SW06       SW, M6       5         32       KYA0505101       Key, 5x5x101       1         33       KYA050535       Key, 5x5x35       1         34       PW05       PW, M5       4         35       HBS0650HN       HBS, M6x50 (H) (N)       1		TB-223	• •	1	
32       KYA0505101       Key, 5x5x101       1         33       KYA050535       Key, 5x5x35       1         34       PW05       PW, M5       4         35       HBS0650HN       HBS, M6x50 (H) (N)       1		SW06	SW, M6		
33 KYA050535 Key, 5x5x35 1 34 PW05 PW, M5 4 35 HBS0650HN HBS, M6x50 (H) (N) 1		KYA0505101	l ·		
34 PW05 PW, M5 4 35 HBS0650HN HBS, M6x50 (H) (N) 1			I		
35   HBS0650HN   HBS, M6x50 (H) (N)   1			1		
			l ·		
			,		
					_

#### **HEATER ASS'Y**

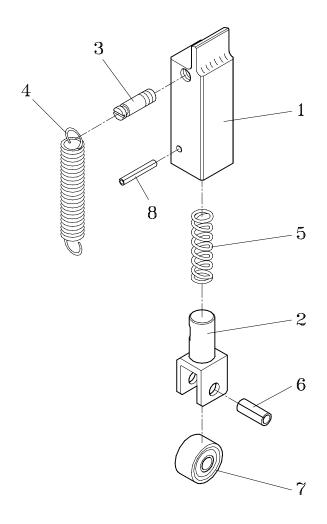




### **HEATER ASS'Y**

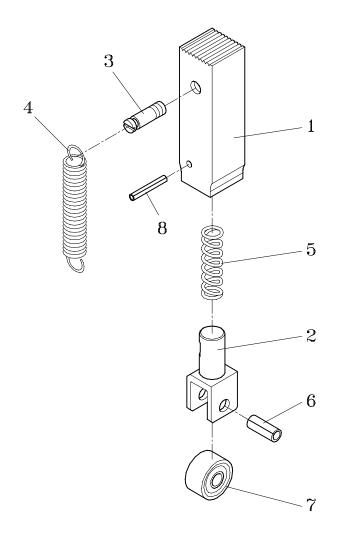
1-1-4	4	HEATER ASS I		1 /-1-12002
REF.	PART NO.	DESCRIPTION	Q'TY	REMARKS
1	T7-1-12111	Heater Tongue	1	
2	T7-1-12111	Heater Bracket	$\begin{bmatrix} 1 \\ 1 \end{bmatrix}$	
3	T7-1-12121	Heater Arm	$\begin{bmatrix} 1 \\ 1 \end{bmatrix}$	
4	TB-114	Return Spring	$\begin{bmatrix} 1 \\ 1 \end{bmatrix}$	
5	T5-1-12320	Heater	$\begin{bmatrix} 1 \\ 1 \end{bmatrix}$	
6	T7-1-12160	Bracket	$\begin{bmatrix} 1 \\ 1 \end{bmatrix}$	
7	T7-1-12170	Heater Set	$\begin{bmatrix} 1 \\ 1 \end{bmatrix}$	
8	T5-1-12410	Terminal Bracket	1	
11	HN05	HN, M5	$\begin{bmatrix} 1 \\ 1 \end{bmatrix}$	
12	HBS0520S	HBS, M5x20 (SUS)	$\begin{bmatrix} 1 \\ 1 \end{bmatrix}$	
13	TMS0308S	TMS, M3x8 (SUS)	$\begin{bmatrix} 1 \\ 1 \end{bmatrix}$	
14	FMS0515	FMS, M5x15	1	
15	HBS0516S	HBS, M5x16 (SUS)	1	
16	HN04	HN, M4	4	
17	TMS0412	TMS, M4x12	2	
18	HSS0516S	HSS, M5x16 (SUS)	1	
19	T7-1-12291	Screw M6x20 (SUS)	$\frac{1}{2}$	
20	T5-1-12370	Fan	$\begin{bmatrix} 2 \\ 1 \end{bmatrix}$	
21	SW04	SW, M4	4	
22	PMS0408	PMS, M4x8	1	
24	PMS0420	PMS, M4x20	1	
25	BR635ZZ	Bearing, 635ZZ	1	
26	T5-1-12451	Heater Terminal	1	
27	PMS0310	PMS, M3x10	2	
28	SW05S	SW, M5 (SUS)	4	
29	PW05S	PW, M5 (SUS)	2	
30	HN05S	HN, M5 (SUS)	2	
31	T7-1-12410	Heater-Insulation	2	
32	T6-6-10260	Smoke Fan Bracket	1	
33	SW06S	SW, M6 (SUS)	2	
34	HN06S	HN, M6 (SUS)	2	
39	SW03S	SW, M3 (SUS)	1	
40	T7-1-12501	Heater SUB Ass'y	1	
41	T7-1-12511	Fan SUB Ass'y	1	
42	T5-1-12452	Heater Support	1	
43	SW05	SW, M5	1	
	SW05S	SW, M5 (Stainless Steel Model)	1	
44	PW05	PW, M5	1	

# 1-1-3 REAR BAR ASS'Y



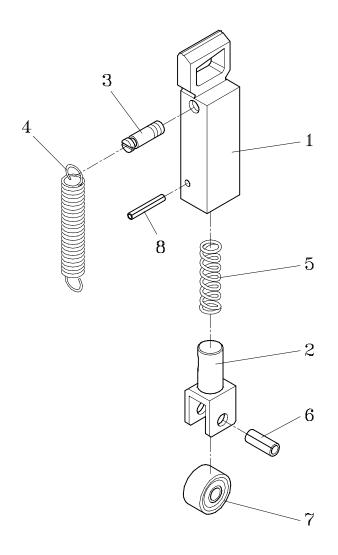
REF.	PART NO.	DESCRIPTION	Q'TY	REMARKS
1	T7-1-13110	Rear Bar	1	
	T7-1-13110S	Rear Bar (Stainless Steel Model)	1	
2	T7-1-13121	Plunger	1	
3	TA-073	Spring Hook	1	
4	TA-071	Return Spring	1	
5	TA-078	Spring	1	
6	SP0616	Spring Pin, 6x16	1	
7	BRNART6VR	Bearing, Nart6VR	1	
8	SP0318	Spring Pin, 3x18	1	

1-1-4 PRESS BAR ASS'Y



REF.	PART NO.	DESCRIPTION	Q'TY	REMARKS
1	T7-1-14111	Press Bar	1	
	T7-1-14111S	Press Bar (Stainless Steel Model)	1	
2	T7-1-13121	Plunger	1	
3	TA-073	Spring Hook	1	
4	TA-071	Return Spring	1	
5	TA-078	Spring	1	
6	SP0616	Spring Pin, 6x16	1	
7	BRNART6VR	Bearing, Nart6VR	1	
8	SP0318	Spring Pin, 3x18	1	

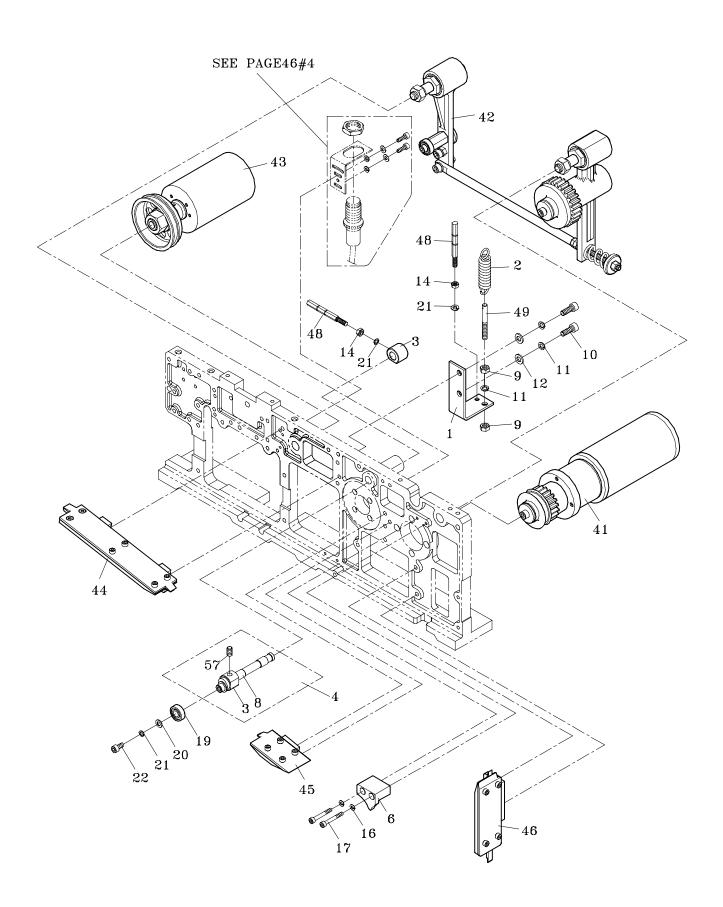
# FRONT BAR ASS'Y



REF.	PART NO.	DESCRIPTION	Q'TY	REMARKS
1	T7-1-15110	Front Bar	1	
	T7-1-15110S	Front Bar (Stainless Steel Model)	1	
2	T7-1-13121	Plunger	1	
3	TA-073	Spring Hook	1	
4	TA-071	Return Spring	1	
5	TA-078	Spring	1	
6	SP0616	Spring Pin, 6x16	1	
7	BRNART6VR	Bearing, Nart6VR	1	
8	SP0318	Spring Pin, 3x18	1	

#### 1-2 FEED GROUP

T7-1-20016 T7-1-20017



## 1-2 FEED GROUP

#### T7-1-20016 T7-1-20017

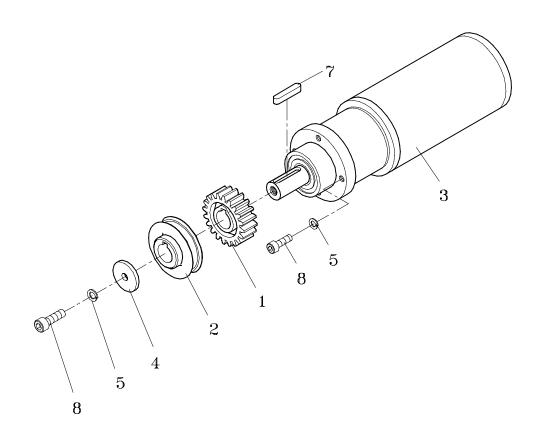
REF.	PART NO.	DESCRIPTION	Q'TY	REMARKS
NO.				
	T7-1-20016	Feed Group (For 5-6mm)	1	
	T7-1-20017	Feed Group (For 9mm)	1	
1	T7-1-20111	Bracket	1	
2	T7-1-20120	Spring	1	
3	T7-1-20130	Collar	2	
4	T7-1-20142	Shaft A'ssy (For 5-6mm)	1	
	T7-1-20143	Shaft A'ssy (For 9mm)	1	
6	T7-1-20160	Guide (For 5-6 mm)	1	
	T7-1-20162	Guide (For 9mm)	1	
8	T7-1-20650	Shaft (For 5-6mm)	1	
	T7-1-20651	Shaft (For 9mm)	1	
9	HN06	HN, M6	2	
10	HBS0616N	HBS, M6x16 (N)	2	
11	SW06	SW, M6	2	
12	PW06A	PW, M6 (A)	2	
14	HN05	HN, M5	2	
16	SW04	SW, M4	2	
17	HBS0430HN	HBS, M4x30 (H) (N)	2	
19	BR1910 2RS	Bearing, 1910 2RS (For 5-6mm)	1	
	T7-1-20291	Roller (For 9mm)	2	
20	PW05	PW, M5	1	
21	SW05	SW, M5	3	
22	HBS0508N	HBS, M5x8 (N) (For 5-6mm)	1	
	HBS0512N	HBS, M5x12 (N) (For 9mm)	1	
41	T7-1-21002	Tension Motor (M3) Ass'y (For 5-6mm)	1	SEE PAGE 15
	T7-1-21002S	Tension Motor (M3) Ass'y (For 5-6mm)		SEE PAGE 15
		(Stainless Steel Model)		
	T7-1-21003	Tension Motor (M3) Ass'y (For 9mm)	1	SEE PAGE 15
	T7-1-21003S	Tension Motor (M3) Ass'y (For 9mm)	1	SEE PAGE 15
		(Stainless Steel Model)		

1-2 FEED GROUP

T7-1-20016 T7-1-20017

				17-1-20017
REF.	PART NO.	DESCRIPTION	Q'TY	REMARKS
42	T7-1-22003	Tension Rod Ass'y (For 5-6mm)	1	SEE PAGE 16
	T7-1-22003S	Tension Rod Ass'y (For 5-6mm)	1	SEE PAGE 16
		(Stainless Steel Model)		
	T7-1-22004	Tension Rod Ass'y (For 9mm)	1	SEE PAGE 16
	T7-1-22004S	Tension Rod Ass'y (For 9mm)	1	SEE PAGE 16
		(Stainless Steel Model)		
43	T7-1-23002	Feeding Motor (M2) Ass'y (For 5-6mm)	1	SEE PAGE 18
	T7-1-23002S	Feeding Motor (M2) Ass'y (For 5-6mm)	1	SEE PAGE 18
		(Stainless Steel Model)		
	T7-1-23003	Feeding Motor (M2) Ass'y (For 9mm)	1	SEE PAGE 18
	T7-1-23003S	Feeding Motor (M2) Ass'y (For 9mm)	1	SEE PAGE 18
		(Stainless Steel Model)		
44	T7-1-24002	Upper Guide Ass'y (For 5-6mm)	1	SEE PAGE 19
	T7-1-24002S	Upper Guide Ass'y (For 5-6mm)	1	SEE PAGE 19
		(Stainless Steel Model)		
	T7-1-24001	Upper Guide Ass'y (For 9mm)	1	SEE PAGE 19
	T7-1-24001S	Upper Guide Ass'y (For 9mm)	1	SEE PAGE 19
		(Stainless Steel Model)		
45	T7-1-25000	Center Guide Ass'y (For 5-6mm)	1	SEE PAGE 20
	T7-1-25000S	Center Guide Ass'y (For 5-6mm)	1	SEE PAGE 20
	FF 4 25004	(Stainless Steel Model)		
	T7-1-25001	Center Guide Ass'y (For 9mm)	1	SEE PAGE 20
	T7-1-25001S	Center Guide Ass'y (For 9mm)	1	SEE PAGE 20
1.0	T7 1 26000	(Stainless Steel Model)	1	CEE DA CE 21
46	T7-1-26000	Lower Guide Ass'y (For 5-6mm)	1	SEE PAGE 21
	T7-1-26000S	Lower Guide Ass'y (For 5-6mm)	1	SEE PAGE 21
	T7-1-26001	(Stainless Steel Model)	1	SEE PAGE 21
	T7-1-26001 T7-1-26001S	Lower Guide Ass'y (For 9mm)	1	SEE PAGE 21
	17-1-200013	Lower Guide Ass'y (For 9mm) (Stainless Steel Model)	1	SEE FAGE 21
48	T7-1-20580	(Stainless Steel Model) Bolt	2	
49	T6-1-72130	Upper Adjusting Spring Rod	1	
42	10-1-72130	Opper Adjusting Spring Rod	1	
57	HSS0506N	HSS, M5x6 (N)	1	
31	1155050011	1155, 1415.40 (14)	1	

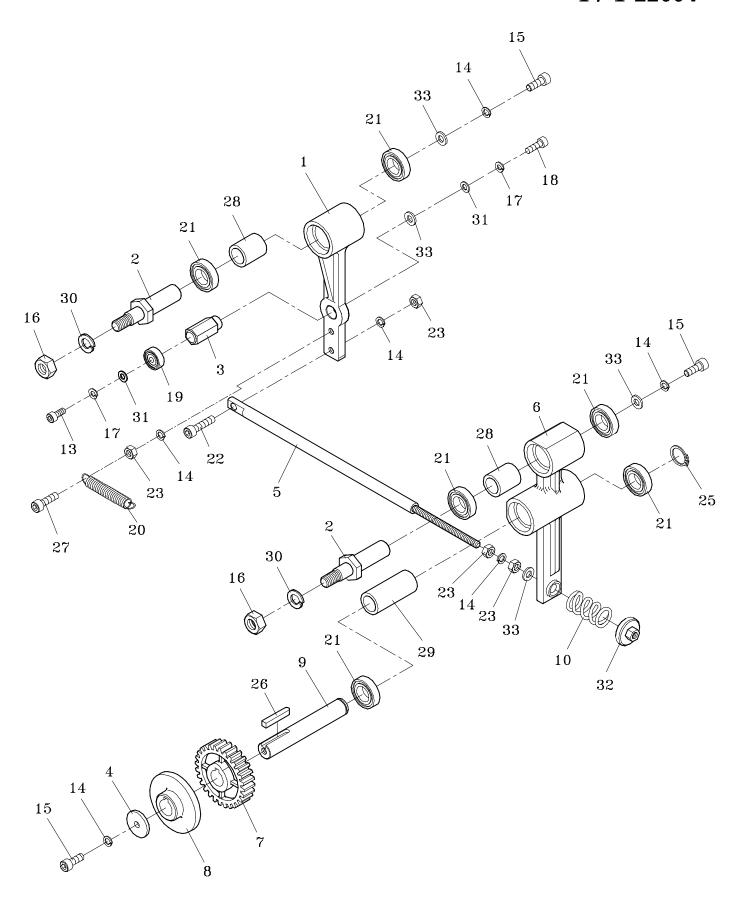
### 1-2-1 TENSION MOTOR (M3) ASS'Y T7-1-21002 T7-1-21003



REF.	PART NO.	DESCRIPTION	Q'TY	REMARKS
	T7-1-21002	Tension Motor (M3) Ass'y (For 5-6mm)	1	
	T7-1-21003	Tension Motor (M3) Ass'y (For 9mm)	1	
1	T7-1-21110	Gear	1	
2	T7-1-21120	Guide Wheel (For 5-6mm)	1	
	T7-1-21120S	Guide Wheel (For 5-6mm)	1	
		(Stainless Steel Model)		
	T7-1-21122	Guide Wheel (For 9mm)	1	
	T7-1-21122S	Guide Wheel (For 9mm)	1	
		(Stainless Steel Model)		
3	T7-1-21130	Tension Motor (M3)	1	
4	TB-223	Washer	1	
5	SW05	SW, M5	5	
7	KYA050527	Key, 5x5x27	1	
8	HBS0516N	HBS, M5x16 (N)	5	

# 1-2-2 TENSIO

#### TENSION ROD ASS'Y T7-1-22003 T7-1-22004



1-2-2 TENSION ROD ASS'Y

T7-1-22003 T7-1-22004

REF. No.   DESCRIPTION   QTY   REMARKS					
T7-1-22004       Tension Rod Ass'y (For 9mm)       1         1       T7-1-22110       Tension Arm       1         2       T7-1-22120       Shaft       2         3       T7-1-22130       Shaft       1         4       TB-223       Washer       1         5       T7-1-22150       Tension Rod       1         6       T7-1-22161       Reverse Arm       1         7       T7-1-22170       Gear       1         8       T7-1-22180       Assistant Roller (For 5-6mm)       1         1       T7-1-22180       Assistant Roller (For 9-6mm)       1         1       (Stainless Steel Model)       1         T7-1-22182       Assistant Roller (For 9mm)       1         (Stainless Steel Model)       1         9       T7-1-22190       Shaft       1         10       T7-1-22200       Spring       1         13       TC-025       Spring       1         14       SW06       SW, M6       6         15       HBS0616N       HBS, M6x16 (N)       3         16       HN10       HN, M10       2         17       SW05       SW, M5       2		PART NO.	DESCRIPTION	Q'TY	REMARKS
1       T7-1-22110       Tension Arm       1         2       T7-1-22120       Shaft       2         3       T7-1-22130       Shaft       1         4       TB-223       Washer       1         5       T7-1-22150       Tension Rod       1         6       T7-1-22161       Reverse Arm       1         7       T7-1-22170       Gear       1         8       T7-1-22180       Assistant Roller (For 5-6mm)       1         Yr-1-22182       Assistant Roller (For 5-6mm)       1         Yr-1-22182       Assistant Roller (For 9mm)       1         Yr-1-22182       Assistant Roller (For 9mm)       1         Yr-1-22182       Assistant Roller (For 9mm)       1         Yr-1-22182       Syring       1         9       T7-1-22182       Assistant Roller (For 9mm)       1         10       T7-1-22190       Shaft       1         10       T7-1-22190       Spring       1         11       T7-1-22190       Spring       1         12       HBS0616N       HBS, M6x16 (N)       3         13       TC-025       Spring       1         14       SW05       SW, M5		T7-1-22003	Tension Rod Ass'y (For 5-6mm)	1	
2       T7-1-22120       Shaft       2         3       T7-1-22130       Shaft       1         4       TB-223       Washer       1         5       T7-1-22161       Tension Rod       1         6       T7-1-22161       Reverse Arm       1         7       T7-1-22180       Assistant Roller (For 5-6mm)       1         8       T7-1-22180       Assistant Roller (For 5-6mm)       1         1       (Stainless Steel Model)       1         2       T7-1-22182       Assistant Roller (For 9mm)       1         3       T7-1-22182       Assistant Roller (For 9mm)       1         4       SW05       Syring       1         10       T7-1-22190       Shaft       1         10       T7-1-22190       Shaft       1         10       T7-1-22200       Spring       1         13       TC-025       Spring       1         14       SW06       SW, M6       6         15       HBS0616N       HBS, M6x16 (N)       3         16       HN10       HN, M10       2         17       SW05       SW, M5       2         18       HBS0516N		T7-1-22004	Tension Rod Ass'y (For 9mm)	1	
3       T7-1-22130       Shaft       1         4       TB-223       Washer       1         5       T7-1-22161       Reverse Arm       1         6       T7-1-22170       Gear       1         8       T7-1-22180       Assistant Roller (For 5-6mm)       1         8       T7-1-22180S       Assistant Roller (For 5-6mm)       1         9       T7-1-22182       Assistant Roller (For 9mm)       1         10       T7-1-22182       Assistant Roller (For 9mm)       1         10       T7-1-22190       Shaft       1         10       T7-1-22190       Shaft       1         10       T7-1-22200       Spring       1         13       TC-025       Spring       1         14       SW06       SW, M6       6         15       HBS0616N       HBS, M6x16 (N)       3         16       HN10       HN, M10       2         17       SW05       SW, M5       2         18       HBS0516N       HBS, M5x12 (N)       1         19       BR635ZZ       Bearing, 635ZZ       1         20       HBS0622N       HBS, M5x12 (N)       1         2	1	T7-1-22110	Tension Arm	1	
4       TB-223       Washer       1         5       T7-1-22150       Tension Rod       1         6       T7-1-22161       Reverse Arm       1         7       T7-1-22170       Gear       1         8       T7-1-22180       Assistant Roller (For 5-6mm)       1         T7-1-22180       Assistant Roller (For 5-6mm)       1         T7-1-22182       Assistant Roller (For 9mm)       1         T7-1-22182S       Assistant Roller (For 9mm)       1         (Stainless Steel Model)       1         9       T7-1-22190       Shaft       1         10       T7-1-22200       Spring       1         13       TC-025       Spring       1         14       SW06       SW, M6       6         15       HBS0616N       HBS, M6x16 (N)       3         16       HN10       HN, M10       2         17       SW05       SW, M5       2         18       HBS0516N       HBS, M5x16 (N)       1         19       BR635ZZ       Bearing, 690ZZ       1         20       HBS0625N       HBS, M6x25 (N)       1         21       HBS0625N       HBS, M6x20 (N)       1<	2	T7-1-22120	Shaft	2	
5       T7-1-22150       Tension Rod       1         6       T7-1-22161       Reverse Arm       1         7       T7-1-22170       Gear       1         8       T7-1-22180       Assistant Roller (For 5-6mm)       1         T7-1-22180S       Assistant Roller (For 5-6mm)       1         T7-1-22182       Assistant Roller (For 9mm)       1         T7-1-22182S       Assistant Roller (For 9mm)       1         (Stainless Steel Model)       1         9       T7-1-22190       Shaft       1         10       T7-1-22200       Spring       1         13       TC-025       Spring       1         14       SW06       SW, M6       6         15       HBS0616N       HBS, M6x16 (N)       3         16       HN10       HN, M10       2         17       SW05       SW, M5       2         18       HBS0516N       HBS, M5x16 (N)       1         19       BR635ZZ       Bearing, 635ZZ       1         20       HBS0625N       HBS, M5x12 (N)       1         21       BR6902ZZ       Bearing, 6902ZZ       6         22       HBS0625N       HBS, M6x25 (N)	3	T7-1-22130	Shaft	1	
6       T7-1-22161       Reverse Arm       1         7       T7-1-22170       Gear       1         8       T7-1-22180       Assistant Roller (For 5-6mm)       1         T7-1-22180S       Assistant Roller (For 5-6mm)       1         (Stainless Steel Model)       1         T7-1-22182       Assistant Roller (For 9mm)       1         T7-1-22182S       Assistant Roller (For 9mm)       1         (Stainless Steel Model)       1         T7-1-22190       Shaft       1         10       T7-1-22200       Spring       1         13       TC-025       Spring       1         14       SW06       SW, M6       6         15       HBS0616N       HBS, M6x16 (N)       3         16       HN10       HN, M10       2         17       SW05       SW, M5       2         18       HBS0516N       HBS, M5x16 (N)       1         19       BR635ZZ       Bearing, 635ZZ       1         20       HBS0512N       HBS, M5x12 (N)       1         21       BR6902ZZ       Bearing, 6902ZZ       6         22       HBS0625N       HBS, M6x25 (N)       1         2	4	TB-223	Washer	1	
7       T7-1-22170       Gear       1         8       T7-1-22180       Assistant Roller (For 5-6mm)       1         T7-1-22180S       Assistant Roller (For 5-6mm)       1         (Stainless Steel Model)       1         T7-1-22182       Assistant Roller (For 9mm)       1         T7-1-22182S       Assistant Roller (For 9mm)       1         (Stainless Steel Model)       1         T7-1-22190       Shaft       1         10       T7-1-22200       Spring       1         13       TC-025       Spring       1         14       SW06       SW, M6       6         15       HBS0616N       HBS, M6x16 (N)       3         16       HN10       HN, M10       2         17       SW05       SW, M5       2         18       HBS0516N       HBS, M5x16 (N)       1         19       BR635ZZ       Bearing, 635ZZ       1         20       HBS0512N       HBS, M5x12 (N)       1         21       BR6902ZZ       Bearing, 6902ZZ       6         22       HBS, M6x25 (N)       1         23       HN06       HN, M6       4         25       SR15       <	5	T7-1-22150	Tension Rod	1	
8       T7-1-22180       Assistant Roller (For 5-6mm)       1         T7-1-22180S       Assistant Roller (For 5-6mm)       1         T7-1-22182       Assistant Roller (For 9mm)       1         T7-1-22182S       Assistant Roller (For 9mm)       1         T7-1-22182S       Assistant Roller (For 9mm)       1         (Stainless Steel Model)       1         T7-1-22190       Shaft       1         T0       T7-1-22200       Spring       1         T8       SW06       SW, M6       6         HBS0616N       HBS, M6x16 (N)       3         HBN10       HN, M10       2         T7       SW05       SW, M5       2         HB HBS0516N       HBS, M5x16 (N)       1         HB HBS0512N       HBS, M5x12 (N)       1         HBS M6902ZZ       Bearing, 6902ZZ       6         HBS, M6x25 (N)       1         HBS, M6x25       1       1         HBS M650530       Key, 5x5x30       1         HBS, M6x20 (N)       1       1         T7-1-22380       Spacer       2         T7-1-22390       Spacer       1	6	T7-1-22161	Reverse Arm	1	
T7-1-22180S       Assistant Roller (For 5-6mm) (Stainless Steel Model)       1         T7-1-22182       Assistant Roller (For 9mm)       1         T7-1-22182S       Assistant Roller (For 9mm)       1         T7-1-22182S       Assistant Roller (For 9mm)       1         Stainless Steel Model)       1         T7-1-22190       Shaft       1         T0       T7-1-22200       Spring       1         T8       SW06       SW, M6       6         HBS0616N       HBS, M6x16 (N)       3         HBN10       HN, M10       2         T7       SW05       SW, M5       2         HB HBS0516N       HBS, M5x16 (N)       1         HB HBS0512N       HBS, M5x12 (N)       1         HBS M6902ZZ       Bearing, 6902ZZ       6         HBS, M6x25 (N)       1         HBS, M6x25 (N)       1         HN06       HN, M6       4         SR15       Stop Ring, S-15       1         KYB050530       Key, 5x5x30       1         HBS, M6x20 (N)       1         T7-1-22380       Spacer       2         T7-1-22390       Spacer       1	7	T7-1-22170	Gear	1	
(Stainless Steel Model)         T7-1-22182         Assistant Roller (For 9mm)         1         T7-1-22182S         Assistant Roller (For 9mm)         (Stainless Steel Model)         9       T7-1-22190         Shaft       1         10         T7-1-22200       Spring       1         1         T3       TC-025       Spring       1         13       TC-025       Spring       1         13       TC-025       Spring       1         14       SW06       Spring       1         15       1         T8       Span="2">Span="2">Span="2       1         T7-1-22182       Spacer       2         Span="2">T7-1-22390       Spacer       2         Span="2">T7-1-22390       Spacer       1        T3 <td>8</td> <td>T7-1-22180</td> <td>Assistant Roller (For 5-6mm)</td> <td>1</td> <td></td>	8	T7-1-22180	Assistant Roller (For 5-6mm)	1	
T7-1-22182       Assistant Roller (For 9mm)       1         T7-1-22182S       Assistant Roller (For 9mm)       1         9       T7-1-22190       Shaft       1         10       T7-1-22200       Spring       1         13       TC-025       Spring       1         14       SW06       SW, M6       6         15       HBS0616N       HBS, M6x16 (N)       3         16       HN10       HN, M10       2         17       SW05       SW, M5       2         18       HBS0516N       HBS, M5x16 (N)       1         19       BR635ZZ       Bearing, 635ZZ       1         20       HBS0512N       HBS, M5x12 (N)       1         21       BR6902ZZ       Bearing, 6902ZZ       6         22       HBS0625N       HBS, M6x25 (N)       1         23       HN06       HN, M6       4         25       SR15       Stop Ring, S-15       1         26       KYB050530       Key, 5x5x30       1         27       HBS0620N       HBS, M6x20 (N)       1         28       T7-1-22380       Spacer       2         29       T7-1-22390       Spacer </td <td></td> <td>T7-1-22180S</td> <td>Assistant Roller (For 5-6mm)</td> <td>1</td> <td></td>		T7-1-22180S	Assistant Roller (For 5-6mm)	1	
T7-1-22182S       Assistant Roller (For 9mm) (Stainless Steel Model)       1         9 T7-1-22190 Shaft       1         10 T7-1-22200 Spring       1         13 TC-025 Spring       1         14 SW06 SW, M6       6         15 HBS0616N HBS, M6x16 (N)       3         16 HN10 HN, M10       2         17 SW05 SW, M5       2         18 HBS0516N HBS, M5x16 (N)       1         19 BR635ZZ Bearing, 635ZZ       1         20 HBS0512N HBS, M5x12 (N)       1         21 BR6902ZZ Bearing, 6902ZZ       6         22 HBS0625N HBS, M6x25 (N)       1         23 HN06 HN, M6       4         25 SR15 Stop Ring, S-15       1         26 KYB050530 Key, 5x5x30       1         27 HBS0620N HBS, M6x20 (N)       1         28 T7-1-22380 Spacer       2         29 T7-1-22390 Spacer       1			(Stainless Steel Model)		
9       T7-1-22190       Shaft       1         10       T7-1-22200       Spring       1         13       TC-025       Spring       1         14       SW06       SW, M6       6         15       HBS0616N       HBS, M6x16 (N)       3         16       HN10       HN, M10       2         17       SW05       SW, M5       2         18       HBS0516N       HBS, M5x16 (N)       1         19       BR635ZZ       Bearing, 635ZZ       1         20       HBS0512N       HBS, M5x12 (N)       1         21       BR6902ZZ       Bearing, 6902ZZ       6         22       HBS0625N       HBS, M6x25 (N)       1         23       HN06       HN, M6       4         25       SR15       Stop Ring, S-15       1         26       KYB050530       Key, 5x5x30       1         27       HBS0620N       HBS, M6x20 (N)       1         28       T7-1-22380       Spacer       2         29       T7-1-22390       Spacer       1		T7-1-22182	Assistant Roller (For 9mm)	1	
9 T7-1-22190 Shaft 10 T7-1-22200 Spring 11 13 TC-025 Spring 14 SW06 SW, M6 15 HBS0616N HBS, M6x16 (N) 16 HN10 HN, M10 2 17 SW05 SW, M5 2 18 HBS0516N HBS, M5x16 (N) 19 BR635ZZ Bearing, 635ZZ 10 HBS0512N HBS, M5x12 (N) 21 BR6902ZZ Bearing, 6902ZZ 22 HBS0625N HBS, M6x25 (N) 23 HN06 HN, M6 25 SR15 Stop Ring, S-15 26 KYB050530 Key, 5x5x30 27 HBS0620N HBS, M6x20 (N) 28 T7-1-22380 Spacer 29 T7-1-22390 Spacer		T7-1-22182S	Assistant Roller (For 9mm)	1	
10       T7-1-22200       Spring       1         13       TC-025       Spring       1         14       SW06       SW, M6       6         15       HBS0616N       HBS, M6x16 (N)       3         16       HN10       HN, M10       2         17       SW05       SW, M5       2         18       HBS0516N       HBS, M5x16 (N)       1         19       BR635ZZ       Bearing, 635ZZ       1         20       HBS0512N       HBS, M5x12 (N)       1         21       BR6902ZZ       Bearing, 6902ZZ       6         22       HBS0625N       HBS, M6x25 (N)       1         23       HN06       HN, M6       4         25       SR15       Stop Ring, S-15       1         26       KYB050530       Key, 5x5x30       1         27       HBS0620N       HBS, M6x20 (N)       1         28       T7-1-22380       Spacer       2         29       T7-1-22390       Spacer       1			(Stainless Steel Model)		
13 TC-025 Spring 1 14 SW06 SW, M6 6 15 HBS0616N HBS, M6x16 (N) 3 16 HN10 HN, M10 2 17 SW05 SW, M5 2 18 HBS0516N HBS, M5x16 (N) 1 19 BR635ZZ Bearing, 635ZZ 1 20 HBS0512N HBS, M5x12 (N) 1 21 BR6902ZZ Bearing, 6902ZZ 6 22 HBS0625N HBS, M6x25 (N) 1 23 HN06 HN, M6 4 25 SR15 Stop Ring, S-15 1 26 KYB050530 Key, 5x5x30 1 27 HBS0620N HBS, M6x20 (N) 1 28 T7-1-22380 Spacer 2 29 T7-1-22390 Spacer 1	9	T7-1-22190	Shaft	1	
14       SW06       SW, M6       6         15       HBS0616N       HBS, M6x16 (N)       3         16       HN10       HN, M10       2         17       SW05       SW, M5       2         18       HBS0516N       HBS, M5x16 (N)       1         19       BR635ZZ       Bearing, 635ZZ       1         20       HBS0512N       HBS, M5x12 (N)       1         21       BR6902ZZ       Bearing, 6902ZZ       6         22       HBS0625N       HBS, M6x25 (N)       1         23       HN06       HN, M6       4         25       SR15       Stop Ring, S-15       1         26       KYB050530       Key, 5x5x30       1         27       HBS0620N       HBS, M6x20 (N)       1         28       T7-1-22380       Spacer       2         29       T7-1-22390       Spacer       1	10	T7-1-22200	Spring	1	
14       SW06       SW, M6       6         15       HBS0616N       HBS, M6x16 (N)       3         16       HN10       HN, M10       2         17       SW05       SW, M5       2         18       HBS0516N       HBS, M5x16 (N)       1         19       BR635ZZ       Bearing, 635ZZ       1         20       HBS0512N       HBS, M5x12 (N)       1         21       BR6902ZZ       Bearing, 6902ZZ       6         22       HBS0625N       HBS, M6x25 (N)       1         23       HN06       HN, M6       4         25       SR15       Stop Ring, S-15       1         26       KYB050530       Key, 5x5x30       1         27       HBS0620N       HBS, M6x20 (N)       1         28       T7-1-22380       Spacer       2         29       T7-1-22390       Spacer       1					
15       HBS0616N       HBS, M6x16 (N)       3         16       HN10       HN, M10       2         17       SW05       SW, M5       2         18       HBS0516N       HBS, M5x16 (N)       1         19       BR635ZZ       Bearing, 635ZZ       1         20       HBS0512N       HBS, M5x12 (N)       1         21       BR6902ZZ       Bearing, 6902ZZ       6         22       HBS0625N       HBS, M6x25 (N)       1         23       HN06       HN, M6       4         25       SR15       Stop Ring, S-15       1         26       KYB050530       Key, 5x5x30       1         27       HBS0620N       HBS, M6x20 (N)       1         28       T7-1-22380       Spacer       2         29       T7-1-22390       Spacer       1	13	TC-025	Spring	1	
16       HN10       HN, M10       2         17       SW05       SW, M5       2         18       HBS0516N       HBS, M5x16 (N)       1         19       BR635ZZ       Bearing, 635ZZ       1         20       HBS0512N       HBS, M5x12 (N)       1         21       BR6902ZZ       Bearing, 6902ZZ       6         22       HBS0625N       HBS, M6x25 (N)       1         23       HN06       HN, M6       4         25       SR15       Stop Ring, S-15       1         26       KYB050530       Key, 5x5x30       1         27       HBS0620N       HBS, M6x20 (N)       1         28       T7-1-22380       Spacer       2         29       T7-1-22390       Spacer       1	14	SW06	SW, M6	6	
17       SW05       SW, M5       2         18       HBS0516N       HBS, M5x16 (N)       1         19       BR635ZZ       Bearing, 635ZZ       1         20       HBS0512N       HBS, M5x12 (N)       1         21       BR6902ZZ       Bearing, 6902ZZ       6         22       HBS0625N       HBS, M6x25 (N)       1         23       HN06       HN, M6       4         25       SR15       Stop Ring, S-15       1         26       KYB050530       Key, 5x5x30       1         27       HBS0620N       HBS, M6x20 (N)       1         28       T7-1-22380       Spacer       2         29       T7-1-22390       Spacer       1	15	HBS0616N	HBS, M6x16 (N)	3	
18       HBS0516N       HBS, M5x16 (N)       1         19       BR635ZZ       Bearing, 635ZZ       1         20       HBS0512N       HBS, M5x12 (N)       1         21       BR6902ZZ       6         22       HBS0625N       HBS, M6x25 (N)       1         23       HN06       HN, M6       4         25       SR15       Stop Ring, S-15       1         26       KYB050530       Key, 5x5x30       1         27       HBS0620N       HBS, M6x20 (N)       1         28       T7-1-22380       Spacer       2         29       T7-1-22390       Spacer       1	16	HN10	HN, M10	2	
19       BR635ZZ       Bearing, 635ZZ       1         20       HBS0512N       HBS, M5x12 (N)       1         21       BR6902ZZ       6         22       HBS0625N       HBS, M6x25 (N)       1         23       HN06       HN, M6       4         25       SR15       Stop Ring, S-15       1         26       KYB050530       Key, 5x5x30       1         27       HBS0620N       HBS, M6x20 (N)       1         28       T7-1-22380       Spacer       2         29       T7-1-22390       Spacer       1	17	SW05	SW, M5	2	
20       HBS0512N       HBS, M5x12 (N)       1         21       BR6902ZZ       6         22       HBS0625N       HBS, M6x25 (N)       1         23       HN06       HN, M6       4         25       SR15       Stop Ring, S-15       1         26       KYB050530       Key, 5x5x30       1         27       HBS0620N       HBS, M6x20 (N)       1         28       T7-1-22380       Spacer       2         29       T7-1-22390       Spacer       1	18	HBS0516N	HBS, M5x16 (N)	1	
21       BR6902ZZ       Bearing, 6902ZZ       6         22       HBS0625N       HBS, M6x25 (N)       1         23       HN06       HN, M6       4         25       SR15       Stop Ring, S-15       1         26       KYB050530       Key, 5x5x30       1         27       HBS0620N       HBS, M6x20 (N)       1         28       T7-1-22380       Spacer       2         29       T7-1-22390       Spacer       1	19	BR635ZZ	Bearing, 635ZZ	1	
22       HBS0625N       HBS, M6x25 (N)       1         23       HN06       HN, M6       4         25       SR15       Stop Ring, S-15       1         26       KYB050530       Key, 5x5x30       1         27       HBS0620N       HBS, M6x20 (N)       1         28       T7-1-22380       Spacer       2         29       T7-1-22390       Spacer       1	20	HBS0512N	HBS, M5x12 (N)	1	
23       HN06       HN, M6       4         25       SR15       Stop Ring, S-15       1         26       KYB050530       Key, 5x5x30       1         27       HBS0620N       HBS, M6x20 (N)       1         28       T7-1-22380       Spacer       2         29       T7-1-22390       Spacer       1	21	BR6902ZZ	Bearing, 6902ZZ	6	
25       SR15       Stop Ring, S-15       1         26       KYB050530       Key, 5x5x30       1         27       HBS0620N       HBS, M6x20 (N)       1         28       T7-1-22380       Spacer       2         29       T7-1-22390       Spacer       1	22	HBS0625N	HBS, M6x25 (N)	1	
26       KYB050530       Key, 5x5x30       1         27       HBS0620N       HBS, M6x20 (N)       1         28       T7-1-22380       Spacer       2         29       T7-1-22390       Spacer       1	23	HN06	HN, M6	4	
27       HBS0620N       HBS, M6x20 (N)       1         28       T7-1-22380       Spacer       2         29       T7-1-22390       Spacer       1	25	SR15	Stop Ring, S-15	1	
28 T7-1-22380 Spacer 2 29 T7-1-22390 Spacer 1	26	KYB050530	Key, 5x5x30	1	
29 T7-1-22390 Spacer 1	27	HBS0620N	HBS, M6x20 (N)	1	
	28	T7-1-22380	Spacer	2	
30 SW10 SW, M10 2	29	T7-1-22390	Spacer	1	
	30	SW10	SW, M10	2	

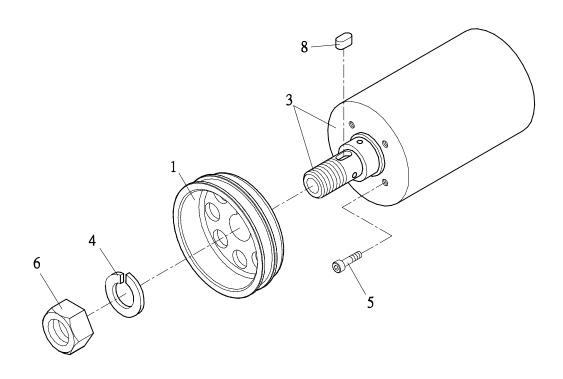
1-2-2

## TENSION ROD ASS'Y

T7-1-22003 T7-1-22004

				17 1 22001
REF.	PART NO.	DESCRIPTION	Q'TY	REMARKS
31	PW05	PW, M5	2	
32	T7-1-22420	Nut	1	
33	PW06C	PW, M6 (C)	4	
	1 11 000			

# 1-2-3 FEEDING MOTOR (M2) ASS'Y T7-1-23002 T7-1-23003

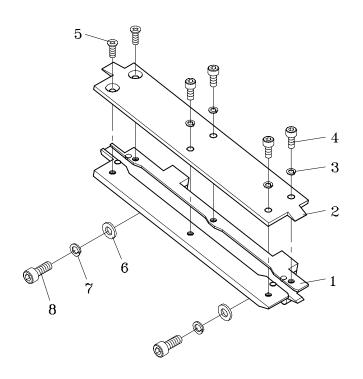


REF.	PART NO.	DESCRIPTION	Q'TY	REMARKS
	T7-1-23002	Feeding Motor (M2) Ass'y (For 5-6 mm)	1	
	T7-1-23003	Feeding Motor (M2) Ass'y (For 9 mm)	1	
1	T7-1-23110	Guide Wheel (For 5-6 mm)	1	
	T7-1-23110S	Guide Wheel (For 5-6 mm)(Stainless Steel	1	
		Model)		
	T7-1-23112	Guide Wheel (For 9 mm)	1	
	T7-1-23112S	Guide Wheel (For 9 mm)(Stainless Steel	1	
		Model)		
3	T7-1-23131	Feeding Motor Ass'y (M2)	1	
4	SW16	SW, M16	1 1	
5	HBS0416HN	HBS, M4x16 (H)(N)	4	
6	HN16F	HN, M16xP1.5 (F)	1 1	
8	KYA050510	Key, 5x5x10	1 1	

1-2-4

# **UPPER GUIDE ASS'Y**

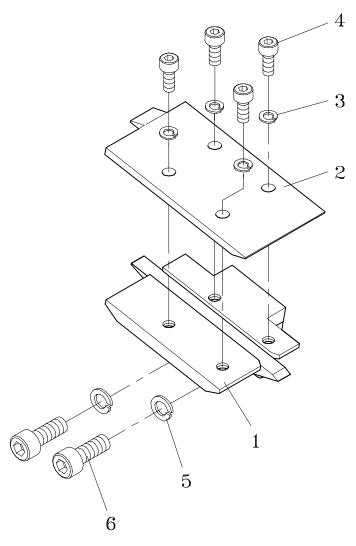
T7-1-24002 T7-1-24001



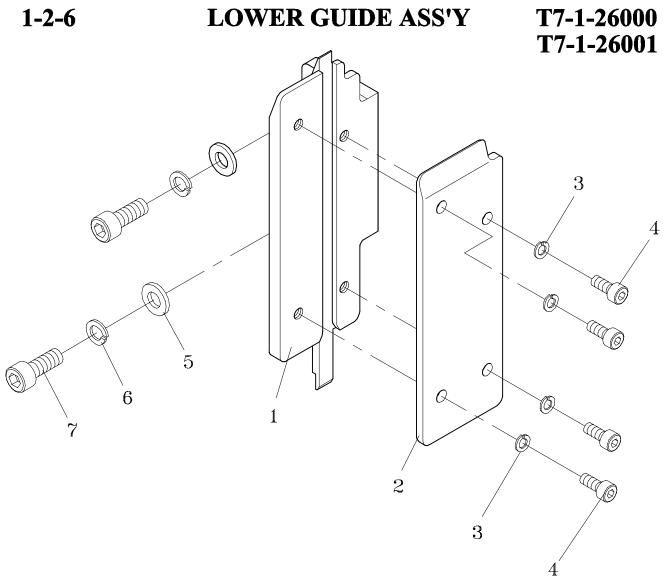
REF.	PART NO.	DESCRIPTION	Q'TY	REMARKS
	T7-1-24002	Upper Guide Ass'y (For 5-6 mm)	1	
	T7-1-24001	Upper Guide Ass'y (For 9 mm)	1	
1	T7-1-24113	Upper Guide (For 5-6 mm)	1	
	T7-1-24113S	Upper Guide (For 5-6 mm)(Stainless	1	
		Steel Model)		
	T7-1-24112	Upper Guide (For 9 mm)	1	
	T7-1-24112S	Upper Guide (For 9 mm)(Stainless	1	
		Steel Model)		
2	T7-1-24122	Cover (For 5-6mm)	1	
	T7-1-24122S	Cover (For 5-6mm)(Stainless Steel Model)	1	
	T7-1-24121	Cover (For 9mm)	1	
	T7-1-24121S	Cover (For 9mm)(Stainless Steel Model)	1	
3	SW04	SW, M4	4	
4	HBS0410N	HBS, M4x10 (N)	4	
5	FMS0408	FMS, M4x8	2	
6	PW06A	PW, M6 (A)	2	
7	SW06	SW, M6	2	
8	HBS0616N	HBS, M6x16 (N)	2	

# 1-2-5 CENTER GUIDE ASS'Y

#### T7-1-25000 T7-1-25001

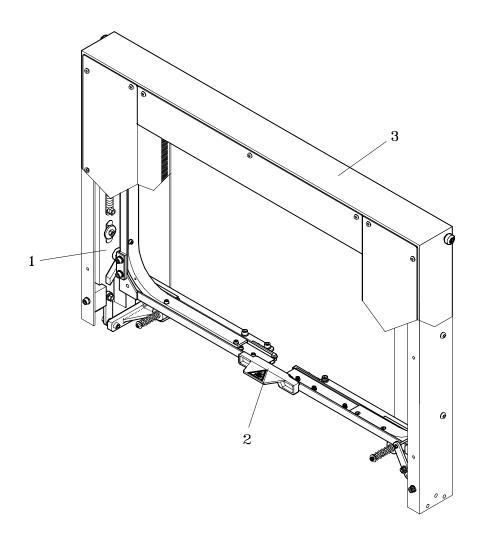


REF.	PART NO.	DESCRIPTION	Q'TY	REMARKS
	T7-1-25000	Center Guide Ass'y (For 5-6mm)	1	
	T7-1-25001	Center Guide Ass'y (For 9mm)	1	
1	T7-1-25110	Center Guide (For 5-6mm)	1	
	T7-1-25110S	Center Guide (For 5-6mm)(Stainless	1	
		Steel Model)		
	T7-1-25112	Center Guide (For 9mm)	1	
	T7-1-25112S	Center Guide (For 9mm)(Stainless	1	
		Steel Model)		
2	T7-1-25120	Cover	1	
	T7-1-25120S	Cover (Stainless Steel Model)	1	
3	SW04	SW, M4	4	
4	HBS0410N	HBS, M4x10 (N)	4	
5	SW06	SW, M6	2	
6	HBS0616N	HBS, M6x16 (N)	2	



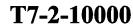
REF.	PART NO.	DESCRIPTION	Q'TY	REMARKS
	T7-1-26000	Lower Guide Ass'y (For 5-6 mm)	1	
	T7-1-26001	Lower Guide Ass'y (For 9 mm)	1	
1	T7-1-26110	Lower Guide (For 5-6 mm)	1	
	T7-1-26110S	Lower Guide (For 5-6 mm)(Stainless	1	
		Steel Model)		
	T7-1-26112	Lower Guide (For 9mm)	1	
	T7-1-26112S	Lower Guide (For 9mm)(Stainless	1	
		Steel Model)		
2	T7-1-26120	Cover	1	
	T7-1-26120S	Cover (Stainless Steel Model)	1	
3	SW04	SW, M4	4	
4	HBS0410N	HBS, M4x10 (N)	4	
5	PW06A	PW, M6 (A)	2	
6	SW06	SW, M6	2	
7	HBS0616N	HBS, M6x16 (N)	2	

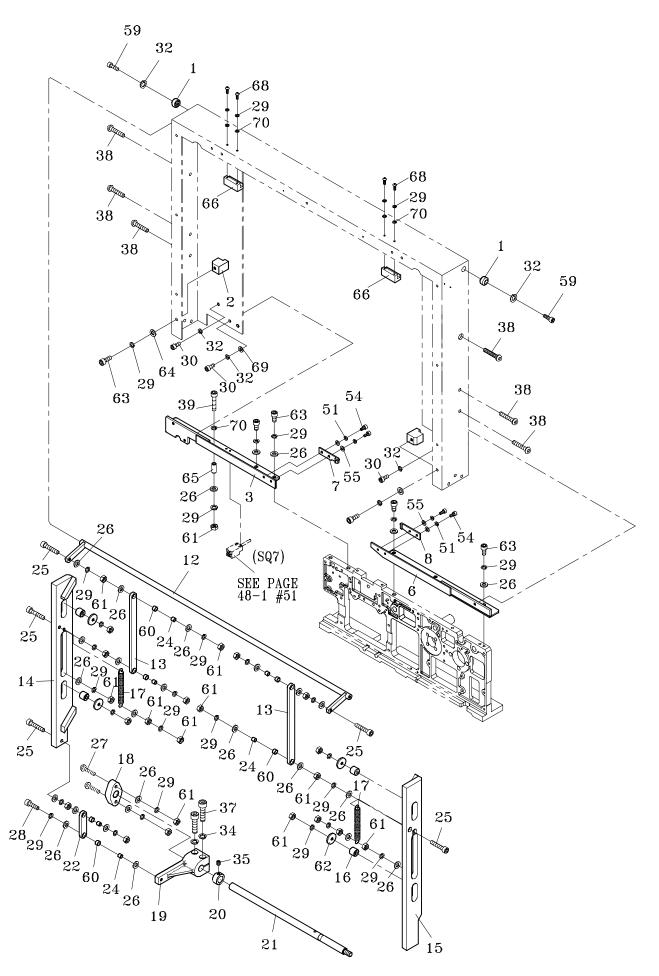
T7-2-90004 T7-2-90005



REF.	PART NO.	DESCRIPTION	Q'TY	REMARKS
	T7-2-90004	Bandway Unit (For 5-6mm)	1	
	T7-2-90005	Bandway Unit (For 9mm)	1	
1	T7-2-10000	Arch Group	1	SEE PAGE 23
2	T7-2-20004	Bandway Group (For 5-6 mm)	1	SEE PAGE 26
	T7-2-20005	Bandway Group (For 9 mm)	1	SEE PAGE 26
3	T7-5-11000	Front Arch Cover Ass'y	1	SEE PAGE 41

**ARCH GROUP** 





2-1 ARCH GROUP T7-2-10000

REF. NO.   DESCRIPTION   QTY   REMARKS	<b>2</b> -1		ARCH GROCI		17-2-10000
T7-2-10120   Guide LH (For 550W)   1		PART NO.	DESCRIPTION	Q'TY	REMARKS
T7-2-10130   Guide LH (For 550W)   1   T7-2-10130S   Guide LH (For 550W)(Stainless   1   Steel Model)   T7-2-10131S   Guide LH (For 650W)   1   T7-2-10131S   Guide LH (For 650W)(Stainless   1   Steel Model)   T7-2-10132S   Guide LH (For 850W)   1   T7-2-10132S   Guide LH (For 850W)(Stainless   1   Steel Model)   T7-2-10133S   Guide LH (For 1050W)   1   Guide LH (For 1050W)   1   Guide LH (For 1050W)(Stainless   1   Steel Model)   T7-2-10137S   Guide LH (For 1250W)(Stainless   1   Steel Model)   T7-2-10137S   Guide LH (For 1250W)(Stainless   1   Steel Model)   T7-2-10138S   Guide LH (For 1650W)   1   Guide LH (For 1650W)   1   Guide LH (For 1650W)(Stainless   1   Steel Model)   T7-2-10160S   Guide RH (Stainless Steel Model)   1   Guide RH (For 1250W)(Stainless   1   Steel Model)   T7-2-10167S   Guide RH (For 1250W)(Stainless   1   Steel Model)   T7-2-10168S   Steel Model)   T7-2-10168S   Guide RH (For 1650W)   1   Guide RH (For 1650W)(Stainless   1   Steel Model)   T7-2-10168S   Steel Model)   T7-2-10168S   Guide RH (For 1650W)(Stainless   1   Steel Model)   T7-2-10168   Guide RH (For 1650W)(Stainless   1   Steel Model)   T7-2-10170   Ejector Plate (LH)   1   Ejector Plate (RH)   1   T7-2-10221   Connecting Rod (For 550W)   1   T7-2-10222   Connecting Rod (For 550W)   1   T7-2-10223   Connecting Rod (For 1050W)   1   T7-2-10224   T7-2-10224   Connecting Rod (For 1050W)   1   T7-2-10224   T7-2-10224   T7-2-10224   T7-2-10225   T7-2-10224   T7-2-10224   T7-2-10250W)   1   T7-2-10224   T7-2-10224   T7-2-10250W   T7-2	1	T7-2-10110	Bush	2	_
T7-2-10130S   Guide LH (For 550W)(Stainless   Steel Model)   T7-2-10131   Guide LH (For 650W)   1   T7-2-10131S   Guide LH (For 650W)(Stainless   1   Steel Model)   T7-2-10132   Guide LH (For 850W)   1   T7-2-10132   Guide LH (For 850W)(Stainless   1   Steel Model)   T7-2-10133   Guide LH (For 1050W)   1   Guide LH (For 1050W)   1   T7-2-10133   Guide LH (For 1050W)(Stainless   1   Steel Model)   T7-2-10137   Guide LH (For 1250W)   1   T7-2-10137   Guide LH (For 1250W)(Stainless   1   Steel Model)   T7-2-10138   Guide LH (For 1650W)   1   Guide LH (For 1650W)   1   T7-2-10138   Guide LH (For 1650W)(Stainless   1   Steel Model)   T7-2-10160   Guide RH (Stainless Steel Model)   T7-2-10167   Guide RH (For 1250W)   1   T7-2-10167   Guide RH (For 1250W)   1   T7-2-10168   Guide RH (For 1650W)   1   T7-2-10168   Guide RH (For 1650W)(Stainless   1   Steel Model)   T7-2-10168   Guide RH (For 1650W)(Stainless   1   Steel Model)   T7-2-10168   Guide RH (For 1650W)(Stainless   1   Steel Model)   T7-2-10170   Ejector Plate (LH)   1   Ejector Plate (RH)   1   T7-2-10221   Connecting Rod (For 550W)   1   T7-2-10222   Connecting Rod (For 650W)   1   T7-2-10223   Connecting Rod (For 1050W)   1   T7-2-10224   T7-2-10224   Connecting Rod (For 1050W)   1   T7-2-10224   T7-2-10224   T7-2-10250W)   1   T7-2-10250W   T7-2-10224   T7-2-10250W   T7-2	2	T7-2-10120	Guide	2	
T7-2-10131   Guide LH (For 650W)   1   T7-2-10131S   Guide LH (For 650W)(Stainless   1   Steel Model)   T7-2-10132S   Guide LH (For 850W)(Stainless   1   Steel Model)   T7-2-10132S   Guide LH (For 850W)(Stainless   1   Steel Model)   T7-2-10133   Guide LH (For 1050W)   1   Guide LH (For 1050W)   1   T7-2-10137S   Guide LH (For 1050W)(Stainless   1   Steel Model)   T7-2-10137S   Guide LH (For 1250W)(Stainless   1   Steel Model)   T7-2-10137S   Guide LH (For 1250W)(Stainless   1   Steel Model)   T7-2-10138   Guide LH (For 1650W)   1   Guide LH (For 1650W)   1   Guide RH (For 1650W)(Stainless   1   Steel Model)   T7-2-10160S   T7-2-10160S   T7-2-10167   Guide RH (For 1250W)   1   T7-2-10167S   Guide RH (For 1250W)   1   T7-2-10168S   Steel Model)   T7-2-10168   Guide RH (For 1650W)   1   Guide RH (For 1650W)   1   T7-2-10170   Guide RH (For 1650W)(Stainless   1   Steel Model)   T7-2-10170   Ejector Plate (LH)   1   Ejector Plate (RH)   1   T7-2-10221   Connecting Rod (For 550W)   1   T7-2-10222   Connecting Rod (For 650W)   1   T7-2-10223   Connecting Rod (For 1050W)   1   T7-2-10224   T7-2-10224   Connecting Rod (For 1050W)   1   T7-2-10224   T7-2-10224   T7-2-10250W)   1   T7-2-10250W   T7-2-10224   T7-2-10250W   T7-2-102	3	T7-2-10130	Guide LH (For 550W)	1	
T7-2-10131   Guide LH (For 650W)   1		T7-2-10130S	Guide LH (For 550W)(Stainless	1	
T7-2-10131S   Guide LH (For 650W)(Stainless   1   Steel Model)   T7-2-10132   Guide LH (For 850W)   1   T7-2-10132S   Guide LH (For 850W)(Stainless   1   Steel Model)   T7-2-10133   Guide LH (For 1050W)(Stainless   1   Steel Model)   T7-2-10133S   Guide LH (For 1050W)(Stainless   1   Steel Model)   T7-2-10137S   Guide LH (For 1250W)   1   T7-2-10137S   Guide LH (For 1250W)(Stainless   1   Steel Model)   T7-2-10138S   Guide LH (For 1650W)(Stainless   1   Steel Model)   T7-2-10138S   Guide LH (For 1650W)(Stainless   1   Steel Model)   T7-2-10160S   Guide RH (For 1650W)(Stainless   1   Steel Model)   T7-2-10167S   Guide RH (For 1250W)(Stainless   1   Steel Model)   T7-2-10167S   Guide RH (For 1250W)(Stainless   1   Steel Model)   T7-2-10168S   Guide RH (For 1650W)   1   T7-2-10170   Guide RH (For 1650W)(Stainless   1   Steel Model)   T7-2-10170   Ejector Plate (LH)   1   Ejector Plate (RH)   1   T7-2-10221   Connecting Rod (For 550W)   1   T7-2-10222   T7-2-10223   Connecting Rod (For 850W)   1   T7-2-10224   T7-2-10224   Connecting Rod (For 1250W)   1   T7-2-10224   T7-2-10220   Connecting Rod (For 1050W)   1   T7-2-10224   Connecting Rod (For 1250W)   1   T7-2-10224   Connecting Rod (For 1250W)   1   T7-2-10224   Connecting Rod (For 1250W)   1   T7-2-10224   T7-2-10220   T7-2-10220   T7-2-10220   T7-2-10220   T7-2-10220   T7-2-10224   T7-2-10220   T7-2-10220   T7-2-10224   T7-2-10220			Steel Model)		
T7-2-10132   Guide LH (For 850W)   1   T7-2-10132S   Guide LH (For 850W)(Stainless   1   Steel Model)   Guide LH (For 1050W)(Stainless   1   Steel Model)   T7-2-10133S   Guide LH (For 1050W)(Stainless   1   Steel Model)   T7-2-10137S   Guide LH (For 1250W)   1   T7-2-10137S   Guide LH (For 1250W)(Stainless   1   Steel Model)   T7-2-10138S   Guide LH (For 1250W)(Stainless   1   Steel Model)   T7-2-10138S   Guide LH (For 1650W)   1   T7-2-10168S   Guide RH (For 1650W)(Stainless   1   Steel Model)   T7-2-10167S   Guide RH (For 1250W)   1   T7-2-10167S   Guide RH (For 1250W)(Stainless   1   Steel Model)   T7-2-10168S   Guide RH (For 1650W)   1   T7-2-10168S   Guide RH (For 1650W)   1   T7-2-10168S   Guide RH (For 1650W)   1   T7-2-10180   Ejector Plate (LH)   1   T7-2-10220   Connecting Rod (For 550W)   1   T7-2-10222   Connecting Rod (For 650W)   1   T7-2-10223   Connecting Rod (For 1050W)   1   T7-2-10224   T7-2-10224   T7-2-10250W)   1   T7-2-10224   T7-2-10250W   T7-2-10250W   T7-2		T7-2-10131	Guide LH (For 650W)	1	
T7-2-10132   Guide LH (For 850W)   1		T7-2-10131S	Guide LH (For 650W)(Stainless	1	
T7-2-10132S   Guide LH (For 850W)(Stainless   1   Steel Model)   T7-2-10133   Guide LH (For 1050W)   1   T7-2-10133S   Guide LH (For 1050W)(Stainless   1   Steel Model)   T7-2-10137   Guide LH (For 1250W)   1   T7-2-10137S   Guide LH (For 1250W)(Stainless   1   Steel Model)   T7-2-10138S   Guide LH (For 1650W)   1   T7-2-10138S   Guide LH (For 1650W)(Stainless   1   Steel Model)   T7-2-10160S   Guide RH (For 1650W)(Stainless   1   Steel Model)   T7-2-10167S   Guide RH (For 1250W)   1   T7-2-10167S   Guide RH (For 1250W)(Stainless   1   Steel Model)   T7-2-10168S   Guide RH (For 1650W)(Stainless   1   Steel Model)   T7-2-10168S   Guide RH (For 1650W)(Stainless   1   Steel Model)   T7-2-10168   Guide RH (For 1650W)(Stainless   1   Steel Model)   T7-2-10180   Ejector Plate (LH)   1   T7-2-10180   Ejector Plate (RH)   1   T7-2-10221   Connecting Rod (For 550W)   1   T7-2-10222   Connecting Rod (For 650W)   1   T7-2-10223   Connecting Rod (For 850W)   1   T7-2-10224   Connecting Rod (For 1050W)   1   T7-2-10224   Connecting Rod (For 1050W)   1   T7-2-10224   Connecting Rod (For 1250W)   1   T7-2-10224   T7-2-10226   T7			Steel Model)		
T7-2-10133   Guide LH (For 1050W)   1		T7-2-10132	Guide LH (For 850W)	1	
T7-2-10133   Guide LH (For 1050W)   1   1   1   1   1   1   1   1   1		T7-2-10132S	Guide LH (For 850W)(Stainless	1	
T7-2-10133S   Guide LH (For 1050W)(Stainless   1   Steel Model)   T7-2-10137   Guide LH (For 1250W)   1   T7-2-10137S   Guide LH (For 1250W)(Stainless   1   Steel Model)   T7-2-10138S   Guide LH (For 1650W)   1   T7-2-10138S   Guide LH (For 1650W)(Stainless   1   Steel Model)   T7-2-10160S   Guide RH (For 1650W)(Stainless   1   Steel Model)   T7-2-10167   Guide RH (For 1250W)   1   T7-2-10167S   Guide RH (For 1250W)(Stainless   1   Steel Model)   T7-2-10168S   Guide RH (For 1650W)(Stainless   1   Steel Model)   T7-2-10168S   Guide RH (For 1650W)(Stainless   1   Steel Model)   T7-2-10168S   Guide RH (For 1650W)(Stainless   1   Steel Model)   T7-2-10180   Ejector Plate (LH)   1   Ejector Plate (RH)   1   T7-2-10221   Connecting Rod (For 550W)   1   T7-2-10222   Connecting Rod (For 850W)   1   T7-2-10223   Connecting Rod (For 1050W)   1   T7-2-10224   Connecting Rod (For 1250W)   1   T7-2-10224   T7-2-10224   T7-2-10250W   T7-2-10224   T7-2-10250W   T7-2-10224   T7-2-10250W   T7-2-10224   T7-2-10250W   T7-2-10224   T7-2-10250W   T7-2-10224   T7-2-10250W			Steel Model)		
T7-2-10137   Guide LH (For 1250W)   1   T7-2-10137S   Guide LH (For 1250W)(Stainless   1   Steel Model)   T7-2-10138   Guide LH (For 1650W)   1   T7-2-10138S   Guide LH (For 1650W)(Stainless   1   Steel Model)		T7-2-10133	Guide LH (For 1050W)	1	
T7-2-10137       Guide LH (For 1250W)       1         T7-2-10137S       Guide LH (For 1250W)(Stainless       1         Steel Model)       1         T7-2-10138       Guide LH (For 1650W)       1         T7-2-10138S       Guide LH (For 1650W)(Stainless       1         Steel Model)       1       1         T7-2-10160       Guide RH       1         T7-2-10167S       Guide RH (For 1250W)       1         T7-2-10167S       Guide RH (For 1250W)(Stainless       1         Steel Model)       1       1         T7-2-10168       Guide RH (For 1650W)       1         T7-2-10168S       Guide RH (For 1650W)(Stainless       1         Steel Model)       1       1         T7-2-10170       Ejector Plate (LH)       1         8       T7-2-10180       Ejector Plate (RH)       1         12       T7-2-10220       Connecting Rod (For 550W)       1         T7-2-10221       Connecting Rod (For 650W)       1         T7-2-10222       Connecting Rod (For 850W)       1         T7-2-10223       Connecting Rod (For 1050W)       1         T7-2-10224       Connecting Rod (For 1250W)       1		T7-2-10133S	Guide LH (For 1050W)(Stainless	1	
T7-2-10137S   Guide LH (For 1250W)(Stainless   1   Steel Model)   T7-2-10138   Guide LH (For 1650W)   1   T7-2-10138S   Guide LH (For 1650W)(Stainless   1   Steel Model)   1   T7-2-10160   Guide RH   1   T7-2-10160S   T7-2-10167   Guide RH (For 1250W)   1   T7-2-10167S   Guide RH (For 1250W)(Stainless   1   Steel Model)   T7-2-10168S   Guide RH (For 1650W)   1   T7-2-10168S   Guide RH (For 1650W)(Stainless   1   Steel Model)   T7-2-10168S   Guide RH (For 1650W)(Stainless   1   Steel Model)   T7-2-10180   Ejector Plate (LH)   1   Ejector Plate (RH)   1   T7-2-10221   Connecting Rod (For 550W)   1   T7-2-10222   Connecting Rod (For 650W)   1   T7-2-10223   Connecting Rod (For 1050W)   1   T7-2-10224   Connecting Rod (For 1250W)   1   T7-2-10224   T7-2-10224   Connecting Rod (For 1250W)   1   T7-2-10224   T			Steel Model)		
Steel Model   Cuide LH (For 1650W)   1   T7-2-10138S   Guide LH (For 1650W)(Stainless   1   Steel Model)   1   T7-2-10160S   Guide RH   Guide RH (Stainless Steel Model)   1   T7-2-10167   Guide RH (For 1250W)   1   T7-2-10167S   Guide RH (For 1250W)(Stainless   1   Steel Model)   T7-2-10168S   Guide RH (For 1650W)(Stainless   1   Steel Model)   T7-2-10168S   Guide RH (For 1650W)(Stainless   1   Steel Model)   T7-2-10170   Ejector Plate (LH)   1   Ejector Plate (RH)   1   T7-2-10220   Connecting Rod (For 550W)   1   T7-2-10221   Connecting Rod (For 650W)   1   T7-2-10222   Connecting Rod (For 850W)   1   T7-2-10223   Connecting Rod (For 1050W)   1   T7-2-10224   Connecting Rod (For 1250W)   1   T7-2-10224   T7-2-10224   Connecting Rod (For 1250W)   1   T7-2-10224   T7-2-10224   Connecting Rod (For 1250W)   1   T7-2-10224   T7-2-10224   T7-2-10224   Connecting Rod (For 1250W)   1   T7-2-10224   T7-		T7-2-10137	Guide LH (For 1250W)	1	
T7-2-10138   Guide LH (For 1650W)   1		T7-2-10137S	Guide LH (For 1250W)(Stainless	1	
T7-2-10138S       Guide LH (For 1650W)(Stainless Steel Model)       1         6       T7-2-10160       Guide RH (Stainless Steel Model)       1         T7-2-10160S       Guide RH (Stainless Steel Model)       1         T7-2-10167       Guide RH (For 1250W)       1         T7-2-10167S       Guide RH (For 1250W)(Stainless Steel Model)       1         T7-2-10168       Guide RH (For 1650W) (Stainless Steel Model)       1         T7-2-10170       Ejector Plate (LH)       1         8       T7-2-10180       Ejector Plate (RH)       1         12       T7-2-10220 Connecting Rod (For 550W) T7-2-10221 Connecting Rod (For 650W) T7-2-10222 Connecting Rod (For 850W) T7-2-10223 Connecting Rod (For 1050W) T7-2-10223 Connecting Rod (For 1050W) T7-2-10224 Connecting Rod (For 1250W)       1			Steel Model)		
6       T7-2-10160       Guide RH       1         T7-2-10160S       Guide RH (Stainless Steel Model)       1         T7-2-10167       Guide RH (For 1250W)       1         T7-2-10167S       Guide RH (For 1250W)(Stainless       1         Steel Model)       Guide RH (For 1650W)       1         T7-2-10168S       Guide RH (For 1650W)(Stainless       1         Steel Model)       Steel Model)       1         T7-2-10170       Ejector Plate (LH)       1         8       T7-2-10180       Ejector Plate (RH)       1         12       T7-2-10220       Connecting Rod (For 550W)       1         T7-2-10221       Connecting Rod (For 650W)       1         T7-2-10222       Connecting Rod (For 850W)       1         T7-2-10223       Connecting Rod (For 1050W)       1         T7-2-10224       Connecting Rod (For 1250W)       1		T7-2-10138	Guide LH (For 1650W)	1	
6       T7-2-10160 T7-2-10160S       Guide RH (Stainless Steel Model)       1         T7-2-10167       Guide RH (For 1250W)       1         T7-2-10167S       Guide RH (For 1250W)(Stainless Steel Model)       1         T7-2-10168       Guide RH (For 1650W)       1         T7-2-10168S       Guide RH (For 1650W)(Stainless Steel Model)       1         T7-2-10170       Ejector Plate (LH)       1         8       T7-2-10180       Ejector Plate (RH)       1         12       T7-2-10220       Connecting Rod (For 550W)       1         T7-2-10221       Connecting Rod (For 650W)       1         T7-2-10222       Connecting Rod (For 850W)       1         T7-2-10223       Connecting Rod (For 1050W)       1         T7-2-10224       Connecting Rod (For 1250W)       1		T7-2-10138S	Guide LH (For 1650W)(Stainless	1	
T7-2-10160S T7-2-10167 Guide RH (For 1250W) T7-2-10167S Guide RH (For 1250W)(Stainless Steel Model) T7-2-10168 T7-2-10168S Guide RH (For 1650W) T7-2-10168S Guide RH (For 1650W)(Stainless Steel Model) T7-2-10170 Ejector Plate (LH) T7-2-10180  T7-2-10220 T7-2-10221 Connecting Rod (For 550W) T7-2-10222 Connecting Rod (For 650W) T7-2-10223 T7-2-10223 Connecting Rod (For 1050W) T7-2-10224 Connecting Rod (For 1050W) T7-2-10224 Connecting Rod (For 1050W) T7-2-10224 Connecting Rod (For 1250W)			Steel Model)		
T7-2-10167 Guide RH (For 1250W) T7-2-10167S Guide RH (For 1250W)(Stainless Steel Model) T7-2-10168 Guide RH (For 1650W) T7-2-10168S Guide RH (For 1650W)(Stainless Steel Model) T7-2-10170 Ejector Plate (LH) T7-2-10180 Ejector Plate (RH)  12 T7-2-10220 Connecting Rod (For 550W) T7-2-10221 Connecting Rod (For 650W) T7-2-10222 Connecting Rod (For 850W) T7-2-10223 Connecting Rod (For 1050W) T7-2-10224 Connecting Rod (For 1250W) T7-2-10224 Connecting Rod (For 1250W)	6	T7-2-10160	Guide RH	1	
T7-2-10167S         Guide RH (For 1250W)(Stainless Steel Model)         1           T7-2-10168         Guide RH (For 1650W)         1           T7-2-10168S         Guide RH (For 1650W)(Stainless Steel Model)         1           T7-2-10170         Ejector Plate (LH)         1           8         T7-2-10180         Ejector Plate (RH)         1           12         T7-2-10220         Connecting Rod (For 550W)         1           T7-2-10221         Connecting Rod (For 650W)         1           T7-2-10222         Connecting Rod (For 850W)         1           T7-2-10223         Connecting Rod (For 1050W)         1           T7-2-10224         Connecting Rod (For 1250W)         1		T7-2-10160S	Guide RH (Stainless Steel Model)	1	
T7-2-10168   Guide RH (For 1650W)   1		T7-2-10167	Guide RH (For 1250W)	1	
T7-2-10168 T7-2-10168S Guide RH (For 1650W) Guide RH (For 1650W)(Stainless Steel Model) Ejector Plate (LH) T7-2-10180 Ejector Plate (RH)  1  T7-2-10220 Connecting Rod (For 550W) T7-2-10221 Connecting Rod (For 650W) T7-2-10222 Connecting Rod (For 850W) T7-2-10223 Connecting Rod (For 1050W) T7-2-10224 Connecting Rod (For 1050W) T7-2-10224 Connecting Rod (For 1250W)		T7-2-10167S		1	
T7-2-10168S Guide RH (For 1650W)(Stainless Steel Model)  T7-2-10170 Ejector Plate (LH)  T7-2-10180 Ejector Plate (RH)  1  T7-2-10220 Connecting Rod (For 550W) T7-2-10221 Connecting Rod (For 650W) T7-2-10222 Connecting Rod (For 850W) T7-2-10223 Connecting Rod (For 1050W) T7-2-10224 Connecting Rod (For 1250W)  T7-2-10224 Connecting Rod (For 1250W)			,		
7       T7-2-10170       Ejector Plate (LH)       1         8       T7-2-10180       Ejector Plate (RH)       1         12       T7-2-10220       Connecting Rod (For 550W)       1         T7-2-10221       Connecting Rod (For 650W)       1         T7-2-10222       Connecting Rod (For 850W)       1         T7-2-10223       Connecting Rod (For 1050W)       1         T7-2-10224       Connecting Rod (For 1250W)       1		T7-2-10168	·	1	
7       T7-2-10170       Ejector Plate (LH)       1         8       T7-2-10180       Ejector Plate (RH)       1         12       T7-2-10220       Connecting Rod (For 550W)       1         T7-2-10221       Connecting Rod (For 650W)       1         T7-2-10222       Connecting Rod (For 850W)       1         T7-2-10223       Connecting Rod (For 1050W)       1         T7-2-10224       Connecting Rod (For 1250W)       1		T7-2-10168S	, , ,	1	
8 T7-2-10180 Ejector Plate (RH)  12 T7-2-10220 Connecting Rod (For 550W) T7-2-10221 Connecting Rod (For 650W) T7-2-10222 Connecting Rod (For 850W) T7-2-10223 Connecting Rod (For 1050W) T7-2-10224 Connecting Rod (For 1250W) 1					
12 T7-2-10220 Connecting Rod (For 550W) 1 T7-2-10221 Connecting Rod (For 650W) 1 T7-2-10222 Connecting Rod (For 850W) 1 T7-2-10223 Connecting Rod (For 1050W) 1 T7-2-10224 Connecting Rod (For 1250W) 1				1	
T7-2-10221       Connecting Rod (For 650W)       1         T7-2-10222       Connecting Rod (For 850W)       1         T7-2-10223       Connecting Rod (For 1050W)       1         T7-2-10224       Connecting Rod (For 1250W)       1	8	T7-2-10180	Ejector Plate (RH)	1	
T7-2-10221       Connecting Rod (For 650W)       1         T7-2-10222       Connecting Rod (For 850W)       1         T7-2-10223       Connecting Rod (For 1050W)       1         T7-2-10224       Connecting Rod (For 1250W)       1					
T7-2-10221       Connecting Rod (For 650W)       1         T7-2-10222       Connecting Rod (For 850W)       1         T7-2-10223       Connecting Rod (For 1050W)       1         T7-2-10224       Connecting Rod (For 1250W)       1	12	T7-2-10220	Connecting Rod (For 550W)	1	
T7-2-10222       Connecting Rod (For 850W)       1         T7-2-10223       Connecting Rod (For 1050W)       1         T7-2-10224       Connecting Rod (For 1250W)       1		T7-2-10221	•	1	
T7-2-10223 Connecting Rod (For 1050W) 1 T7-2-10224 Connecting Rod (For 1250W) 1		T7-2-10222	_	1	
T7-2-10224 Connecting Rod (For 1250W) 1		T7-2-10223	, ,	1	
		T7-2-10224		1	
		T7-2-10226	_	1	

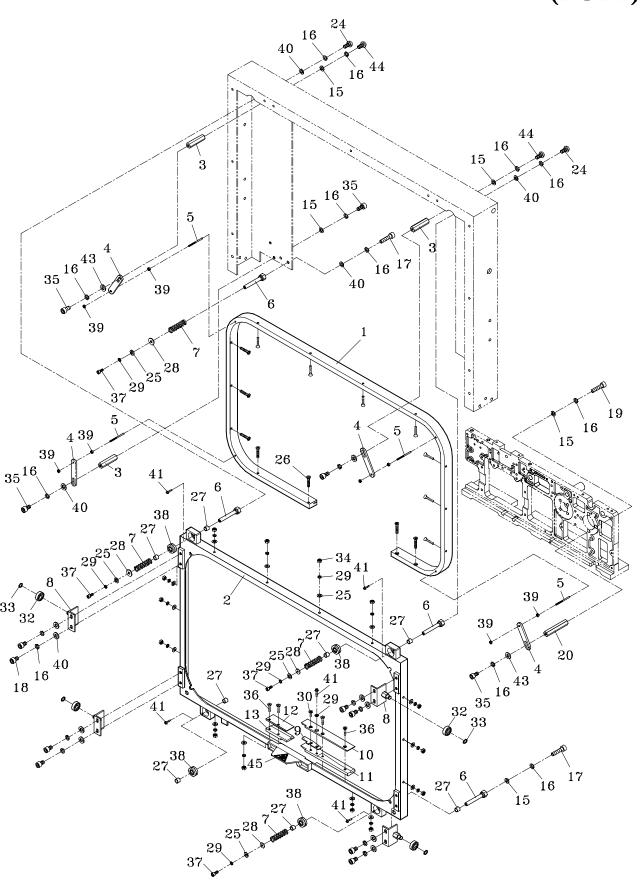
2-1 ARCH GROUP T7-2-10000

	-			
REF.	PART NO.	DESCRIPTION	Q'TY	REMARKS
13	T7-2-10230	Connector	2	
14	T7-2-10240	Left Bar (For 300-400H)	1	
	T7-2-10241	Left Bar (For 500H)	1	
	T7-2-10242	Left Bar (For 600H)	1	
	T7-2-10243	Left Bar (For 800H/1000H)	1	
	T7-2-10244	Left Bar (For 700H)	1	
15	T7-2-10250	Right Bar (For 300-400H)	1	
	T7-2-10251	Right Bar (For 500H)	1	
	T7-2-10252	Right Bar (For 600H)	1	
	T7-2-10253	Right Bar (For 800H/1000H)	1	
	T7-2-10254	Right Bar (For 700H)	1	
16	T7-2-10260	Spacer	4	
17	TC-025	Spring	2	
18	T7-2-10280	Block	1	
19	T7-2-10290	Arm	1	
20	T7-2-10300	Collar	1	
21	T7-2-10310	Rod (For 550W)	1	
	T7-2-10311	Rod (For 650W)	1	
	T7-2-10312	Rod (For 850W)	1	
	T7-2-10313	Rod (For 1050W)	1	
	T7-2-10314	Rod (For 1250W)	1	
	T7-2-10316	Rod (For 1650W)	1	
22	T7-2-10320	Plate	1	
	T7-2-10321	Plate (For 1000H)	1	
24	T7-3-10530	Tube	6	
25	HBS0630N	HBS, M6x30 (N)	5	
26	PW06A	PW, M6 (A)	25	
	PW06AS	PW, M6 (A)(Stainless Steel Model)	25	
27	THS0625N	THS, M6x25 (N)	2	
	THS0625S	THS, M6x25 (Stainless Steel Model)	2	
28	HBS0620N	HBS, M6x20 (N)	1	
29	SW06	SW, M6	31	
	SW06S	SW, M6 (Stainless Steel Model)	31	
30	HBS0512N	HBS, M5x12 (N)	3	
32	SW05	SW, M5	5	
34	SW05S	SW, M5 (Stainless Steel Model)	5	
	מכטוו מ	b 11, 1115 (Smilless Sheel Model)	J	

2-1 ARCH GROUP T7-2-10000

<b>4-1</b>		ARCII GROUI		17-2-10000
REF.	PART NO.	DESCRIPTION	Q'TY	REMARKS
34	SW08	SW, M8	2	
	SW08S	SW, M8 (Stainless Steel Model)	2	
35	HSS0606N	HSS, M6x6 (N)	1	
37	HBS0830N	HBS, M8x30 (N)	2	
38	THS0630N	THS, M6x30 (N)	6	
	THS0630S	THS, M6x30 (Stainless Steel Model)	6	
39	HBS0645N	HBS, M6x45 (N)	1	
	HBS0645S	HBS, M6x45 (Stainless Steel Model)	1	
51	SW04	SW, M4	4	
54	HBS0408N	HBS, M4x8 (N)	4	
55	PW04	PW, M4	4	
59	HBS0516N	HBS, M5x16 (N)	2	
	HBS0516S	HBS, M5x16 (Stainless Steel Model)	2	
60	MB0806	Metal Bush, 0806	6	
61	HN06	HN, M6	20	
62	TB-223	Washer	4	
63	HBS0616N	HBS, M6x16 (N)	6	
	HBS0616S	HBS, M6x16 (Stainless Steel Model)	6	
64	PW06C	PW, M6 (C)	2	
65	T7-2-20470	Support Rod (For 850W/1050W)	1	
66	T7-2-10330	Block (For 850W~1650W)	2	
68	THS0616S	THS, M6x16 (SUS)	4	
69	PW05	PW, M5	1	
70	PW06B	PW, M6 (B)	1	
		PW, M6 (B)(For 1250W~1650W)	5	
	PW06BS	PW, M6 (B)(Stainless Steel Model)	1	
		PW, M6 (B)(For 1250W~1650W)	5	
		(Stainless Steel Model)		





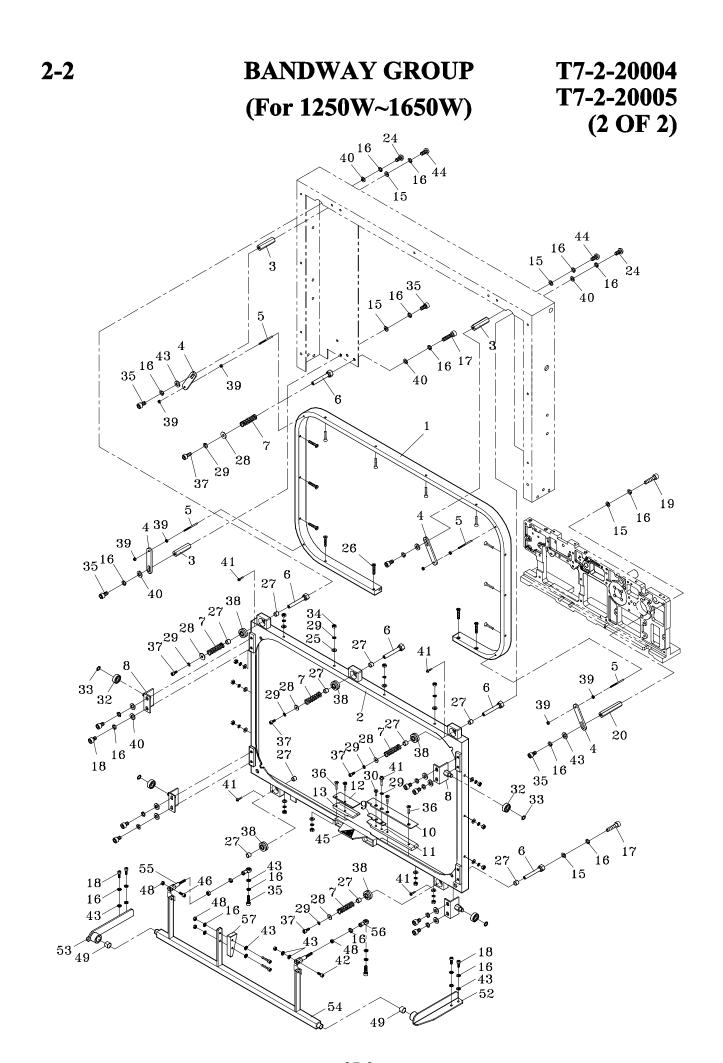
T7-2-20004

#### 2-2 BANDWAY GROUP (For 550W~1050W)

T7-2-20005 REF. Q'TY PART NO. **DESCRIPTION REMARKS** NO. T7-2-20004 Bandway Group (For 5-6mm) 1 Bandway Group (For 9mm) T7-2-20005 1 1 T7-2-20110 Strap Track (For 5-6mm, 550Wx400H) 1 T7-2-20111 Strap Track (For 9mm, 550Wx400H) 1 2 T7-2-20120 Strap Track Frame (For 550Wx400H) 1 Strap Track Frame (For 550Wx400H) T7-2-20120S 1 (Stainless Steel Model) 3 T7-2-20130 Tube 3 Plate 4 4 T7-2-10190 5 T7-2-10210 Pin 4 T7-2-10210S Pin (Stainless Steel Model) 4 6 4 T7-2-20160 Shaft Shaft (Stainless Steel Model) 4 T7-2-20160S 7 T7-2-20170 4 Spring T7-2-20170S Spring (Stainless Steel Model) 4 8 T7-2-20180 **Bracket** 4 9 Adjusting Plate T7-2-20190 1 10 Cover T7-2-20200 1 T7-2-20200S Cover (Stainless Steel Model) 1 11 T7-2-20210 Right Strap Guide 1 T7-2-20210S 1 **Right Strap Guide (Stainless Steel Model)** 12 T7-2-20220 Cover 1 T7-2-20220S Cover (Stainless Steel Model) 1 Left Strap Guide 13 T7-2-20230 1 T7-2-20230S Left Strap Guide (Stainless Steel Model) 1 15 PW06A PW, M6 (A) 7 PW, M6 (A) (Stainless Steel Model) 7 PW06AS SW, M6 16 **SW06** 18 SW, M6 (Stainless Steel Model) **SW06S** 18 17 HBS0616N HBS, M6x16 (N) 2 2 HBS0616S HBS, M6x16 (Stainless Steel Model) 18 **HBS0612N** HBS, M6x12 (N) 8 19 **HBS0625N** HBS, M6x25 (N) 1

# 2-2 BANDWAY GROUP T7-2-20004 (For 550W~1050W) T7-2-20005

REF.	DADT NO	DESCRIPTION	O'TV	DEMADES
NO.	PART NO.	DESCRIPTION	Q'TY	REMARKS
20	T7-2-10200	Tube	1	
24	THS0616N	THS, M6x16 (N)	2	
	THS0616S	THS, M6x16 (Stainless Steel Model)	2	
25	PW04	PW, M4	14	
	PW04S	PW, M4 (Stainless Steel Model)	14	
26	FMS0425	FMS, M4x25	14	
	FMS0425S	FMS, M4x25 (Stainless Steel Model)	14	
27	MB0808	Metal Bush, 0808	8	
28	T7-2-20380	Washer (M5x § 14)	4	
29	SW04	SW, M4	20	
	SW04S	SW, M4 (Stainless Steel Model)	20	
30	FMS0410	FMS, M4x10	1	
	FMS0410S	FMS, M4x10 (Stainless Steel Model)	1	
32	BR608ZZ	Bearing, 608ZZ	4	
33	SR08	Stop Ring, S-8	4	
34	HN04	HN, M4	14	
	HN04S	HN, M4 (Stainless Steel Model)	14	
35	HBS0616N	HBS, M6x16 (N)	5	
36	FMS0416	FMS, M4x16	4	
	FMS0416S	FMS, M4x16 (Stainless Steel Model)	4	
37	HBS0412N	HBS, M4x12 (N)	4	
	HBS0412S	HBS, M4x12 (Stainless Steel Model)	4	
38	BRPB8	Bearing, PB8	4	
39	NTE03	NTE, M3	8	
	NTE03S	NTE, M3 (Stainless Steel Model)	8	
40	PW06C	PW, M6 (C)	11	
	PW06CS	PW, M6 (C) (Stainless Steel Model)	11	
41	TMS0408	TMS, M4x8	5	
43	PW06A	PW, M6 (A)	11	
44	TMS0612	TMS, M6x12	2	
45	T7-2-20480	Label	1	
	l .	I .		



# 2-2 BANDWAY GROUP (For 1250W~1650W)

T7-2-20004 T7-2-20005

		(FOI 1230 W~1030 W)		17-2-20003
REF.	PART NO.	DESCRIPTION	Q'TY	REMARKS
	T7-2-20004	Bandway Group (For 5-6mm)	1	
	T7-2-20005	Bandway Group (For 9mm)	1	
1	T7-2-21002	Strap Track (For 5-6mm, 1250Wx500H)	1	
	T7-2-21003	Strap Track (For 9mm, 1250Wx500H)	1	
2	T7-2-20150	Strap Track Frame (For 1250Wx500H)	1	
	T7-2-20150S	Strap Track Frame (For 1250Wx500H)	1	
		(Stainless Steel Model)		
3	T7-2-20130	Tube	3	
4	T7-2-10190	Plate	4	
5	T7-2-10210	Pin	4	
	T7-2-10210S	Pin (Stainless Steel Model)	4	
6	T7-2-20160	Shaft	5	
	T7-2-20160S	Spring (Stainless Steel Model)	5	
7	T7-2-20170	Spring	5	
	T7-2-20170S	Spring (Stainless Steel Model)	5	
8	T7-2-20180	Bracket	4	
9	T7-2-20190	Adjusting Plate	1	
10	T7-2-20200	Cover	1	
	T7-2-20200S	Cover (Stainless Steel Model)	1	
11	T7-2-20210	Right Strap Guide	1	
	T7-2-20210S	Right Strap Guide (Stainless Steel Model)	1	
12	T7-2-20220	Cover	1	
	T7-2-20220S	Cover (Stainless Steel Model)	1	
13	T7-2-20230	Left Strap Guide	1	
	T7-2-20230S	Left Strap Guide (Stainless Steel Model)	1	
15	PW06A	PW, M6 (A)	7	
	PW06AS	PW, M6 (A)(Stainless Steel Model)	7	
16	SW06	SW, M6	18	
	SW06S	SW, M6 (Stainless Steel Model)	18	
17	HBS0616N	HBS, M6x16 (N)	2	
	HBS0616S	HBS, M6x16 (Stainless Steel Model)	2	
18	HBS0612N	HBS, M6x12 (N)	8	
19	HBS0625N	HBS, M6x25 (N)	1	
_20	T7-2-10200	Tube	1	

#### 2-2 BANDWAY GROUP (For 1250W~1650W)

T7-2-20004 T7-2-20005

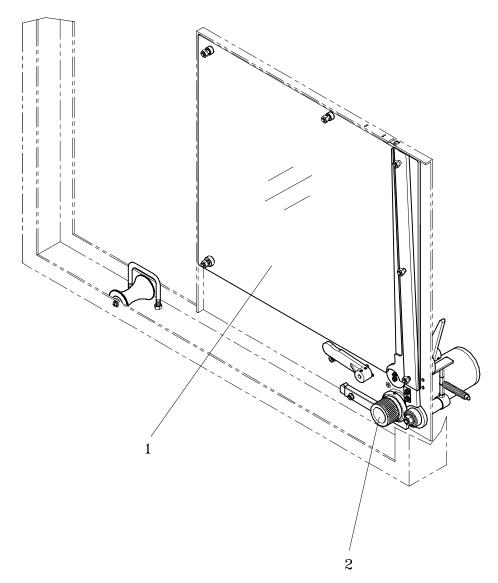
		(101122011102011)		17 2 20005
REF. NO.	PART NO.	DESCRIPTION	Q'TY	REMARKS
24	THS0616N	THS, M6x16 (N)	2	
	THS0616S	THS, M6x16 (Stainless Steel Model)	2	
25	PW04	PW, M4	15	
	PW04S	PW, M4 (Stainless Steel Model)	15	
26	FMS0425	FMS, M4x25	14	
	FMS0425S	FMS, M4x25 (Stainless Steel Model)	14	
27	MB0808	Metal Bush, 0808	10	
28	T7-2-20380	Washer (M5x § 14)	5	
29	SW04	SW, M4	21	
	SW04S	SW, M4 (Stainless Steel Model)	21	
30	FMS0410	FMS, M4x10	1	
32	BR608ZZ	Bearing, 608ZZ	4	
33	SR08	Stop Ring, S-8	4	
34	HN04	HN, M4	14	
	HN04S	HN, M4 (Stainless Steel Model)	14	
35	HBS0616N	HBS, M6x16 (N)	7	
	HBS0616S	HBS, M6x16 (Stainless Steel Model)	7	
36	FMS0416	FMS, M4x16	4	
	FMS0416S	FMS, M4x16 (Stainless Steel Model)	4	
37	HBS0412N	HBS, M4x12 (N)	5	
	HBS0412S	HBS, M4x12 (Stainless Steel Model)	5	
38	BRPB8	Bearing, PB8	4	
39	NTE03	NTE, M3	8	
40	PW06C	PW, M6 (C)	11	
	PW06CS	PW, M6 (C)(Stainless Steel Model)	11	
41	TMS0408	TMS, M4x8	4	
42	HBS0625N	HBS, M6x25 (N)	1	
43	PW06C	PW, M6 (C)	13	
44	TMS0612	TMS, M6x12	2	
	TMS0612S	TMS, M6x12 (Stainless Steel Model)	2	
45	T7-2-20480	Label	1	
46	HBS0620N	HBS, M6x20 (N)	1	
47	HBS0630N	HBS, M6x30 (N)	2	
48	HN06	HN, M6	6	
49	MB1512	Metal Bush, 1512	2	

#### 2-2 BANDWAY GROUP (For 1250W~1650W)

T7-2-20004 T7-2-20005

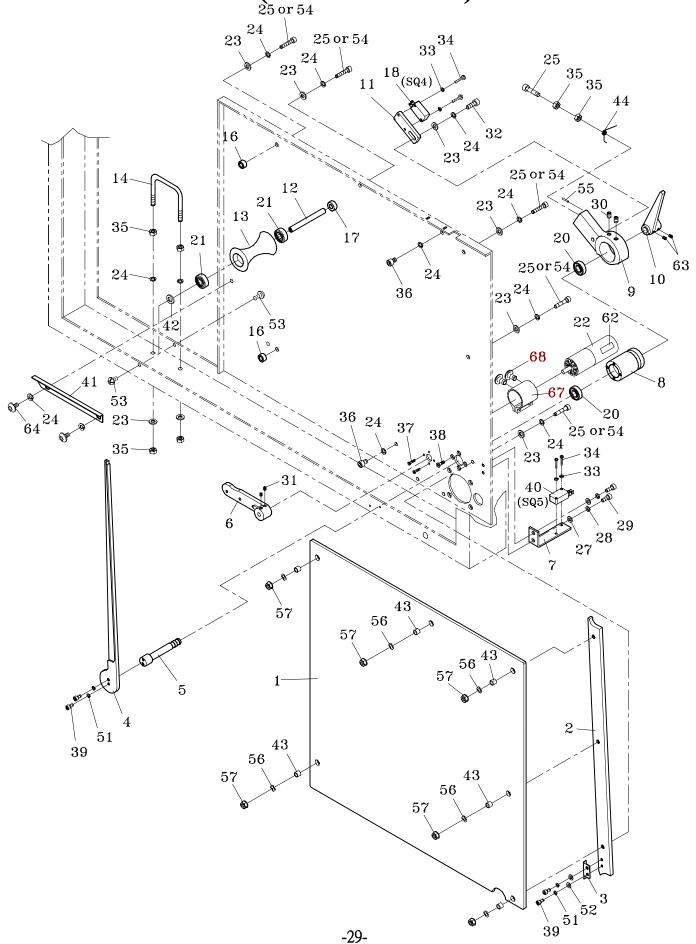
		(FOI 1250 VV ~ 1050 VV)		17-2-20005
REF.	PART NO.	DESCRIPTION	Q'TY	REMARKS
52	T7-2-10350	Bracket (Right)	1	
53	T7-2-10360	Bracket (Left)	1	
54	T7-2-20540	Rod	1	
55	T7-2-20550	Connector	1	
56	T7-2-20560	Swlvel Head, NHS06	1	
57	T7-2-20570	Slop Block	2	

#### 3 ACCUMULATOR UNIT T7-3-90005 T7-3-90006



REF.	PART NO.	DESCRIPTION	Q'TY	REMARKS
	T7-3-90005	Accumulator Unit (For 5-6 mm)	1	
	T7-3-90006	Accumulator Unit (For 9 mm)	1	
1	T7-3-10003	Accumulator Box Group (For 5-6 mm,	1	SEE PAGE 29
		550W~1050W)		
	T7-3-10004	Accumulator Box Group (For 9 mm,	1	SEE PAGE 29
		550W~1050W)		
	T7-3-10005	Accumulator Box Group (For 5-6 mm,	1	SEE PAGE 31-1
		1250W~1650W)		
	T7-3-10006	Accumulator Box Group (For 9 mm,	1	SEE PAGE 31-1
		1250W~1650W)		
2	T7-3-20002	Accumulator Group (For 5-6 mm)	1	SEE PAGE 32
	T7-3-20003	Accumulator Group (For 9 mm)	1	SEE PAGE 32

# 3-1 ACCUMULATOR BOX GROUP T7-3-10003 (For 550W~1050W) T7-3-10004



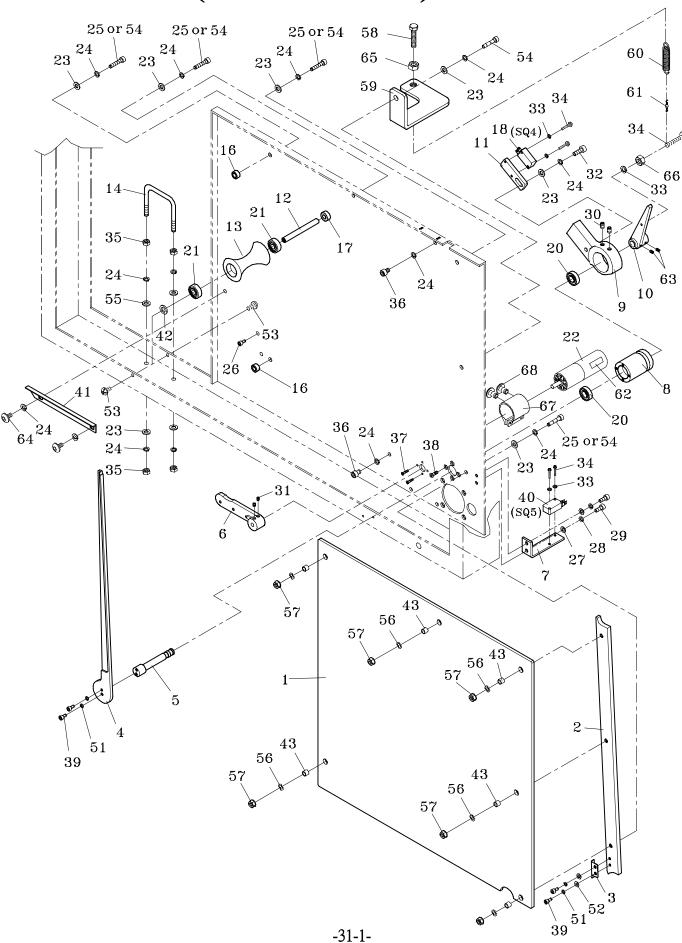
#### 3-1 ACCUMULATOR BOX GROUP T7-3-10003 (For 550W~1050W) T7-3-10004

REF.	DADENO	DEGCDIPTION		DEMARKS
NO.	PART NO.	DESCRIPTION	Q'TY	REMARKS
	T7-3-10003	Accumulator Box Group (For 5-6 mm,	1	
		550W~1050W)		
	T7-3-10004	Accumulator Box Group (For 9 mm,	1	
		550W~1050W)		
1	T7-3-10110	Accumulator Box Cover (For 550W)	1	
	T7-3-10111	Accumulator Box Cover (For 650W)	1	
	T7-3-10112	Accumulator Box Cover (For 850W)	1	
	T7-3-10113	Accumulator Box Cover (For 1050W)	1	
2	T7-3-10120	Strap Guide B (For 5-6 mm)	1	
	T7-3-10122	Strap Guide B (For 9 mm)	1	
3	T7-3-10130	Strap Guide (For 5-6 mm)	1	
	T7-3-10132	Strap Guide (For 9 mm)	1	
4	T7-3-10140	Balance Bar (For 5-6 mm)	1	
	T7-3-10141	Balance Bar (For 9 mm)	1	
5	T7-3-10150	Shaft	1	
6	T7-3-10160	Actuator Lever	1	
7	T7-3-10170	Bracket	1	
8	T7-3-10180	Tube	1	
9	T7-3-10190	Support	1	
10	T7-3-10200	Sensor Lever	1	
11	T7-3-10210	Bracket	1	
12	T7-3-10220	Shaft	1	
13	T7-3-10230	Roller	1	
14	T7-3-10240	Stopper	1	
16	T7-3-10260	Collar (For 5-6 mm, 550W)	2	
		Collar (For 5-6 mm, 650W~1050W)	4	
	T7-3-10262	Collar (For 9 mm, 550W)	2	
		Collar (For 9 mm, 650W~1050W)	4	
17	T7-3-10270	Spacer	1	
18	TF-006	Micro Switch	1	
20	BR6900ZZ	Bearing, 6900ZZ	2	
21	BR608ZZ	Bearing, 608ZZ	2	
22	T6-1-61210	Motor (M5-1)	1	
23	PW06A	PW, M6 (A)	9	
24	SW06	SW, M6	13	
25	HBS0625N	HBS, M6x25 (N) (For 5-6 mm)	7	

#### 3-1 ACCUMULATOR BOX GROUP T7-3-10003 (For 550W~1050W) T7-3-10004

REF.	PART NO.	DESCRIPTION	Q'TY	REMARKS
NO.	FART NO.	DESCRIPTION	QII	KLWAKKS
27	PW05	PW, M5	2	
28	SW05	SW, M5	2	
29	HBS0512N	HBS, M5x12 (N)	2	
30	HSS0610N	HSS, M6x10 (N)	2	
31	HSS0506N	HSS, M5x6 (N)	2	
32	HBS0616N	HBS, M6x16 (N)	1	
33	SW03	SW, M3	4	
34	PMS0316	PMS, M3x16	4	
35	HN06	HN, M6	4	
36	HBS0608N	HBS, M6x8 (N)	2	
37	FMS0310	FMS, M3x10	4	
38	FMS0410	FMS, M4x10	4	
39	HBS0408N	HBS, M4x8 (N)	4	
40	TF-007	Micro Switch	1	
41	T7-3-10510	Enclosed Plate (For 5-6 mm, 650W)	1	
	T7-3-10511	Enclosed Plate (For 5-6 mm, 850W)	1	
	T7-3-10512	Enclosed Plate (For 5-6 mm, 1050W)	1	
	T7-3-10513	Enclosed Plate (For 9 mm, 650W)	1	
	T7-3-10514	Enclosed Plate (For 9 mm, 850W)	1	
	T7-3-10515	Enclosed Plate (For 9 mm, 1050W)	1	
42	T7-3-20200	Spacer	1	
43	T7-3-10530	Tube	6	
44	T7-3-10540	Spring	1	
51	SW04	SW, M4	4	
52	PW04	PW, M4	2	
53	TMS0508	TMS, M5x8	2	
54	HBS0630N	HBS, M6x30 (N) (For 9 mm)	6	
55	SP0212	Spring Pin, 2x12	1	
56	BWW08	BWW, M8	6	
57	FLG06	FLG, M6	6	
62	T7-3-10720	Panel	1	
63	HSS0405N	HSS, M4x5 (N)	2	
64	THS0612N	THS, M6x12 (N)	2	
67	T6-8-10410	Motor Cover	1	
68	TMS0408	TMS, M4x8	2	

#### 3-1 ACCUMULATOR BOX GROUP T7-3-10005 (For 1250W~1650W) T7-3-10006



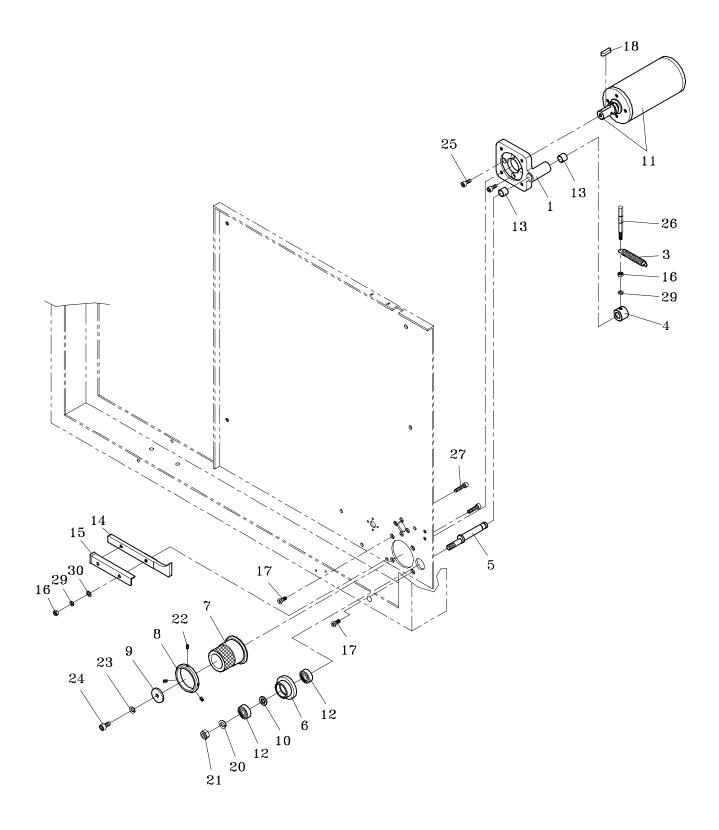
### 3-1 ACCUMULATOR BOX GROUP T7-3-10005 (For 1250W~1650W) T7-3-10006

REF.				
NO.	PART NO.	DESCRIPTION	Q'TY	REMARKS
1,0,	T7-3-10005	Accumulator Box Group (For 5-6 mm,	1	
		1250W~1650W)		
	T7-3-10006	Accumulator Box Group (For 9 mm,	1	
		1250W~1650W)		
1	T7-3-10113	Accumulator Box Cover (For 1650W)	1	
	T7-3-10118	Accumulator Box Cover (For 1250W)	1	
2	T7-3-10120	Strap Guide B (For 5-6 mm)	1	
	T7-3-10122	Strap Guide B (For 9 mm)	1	
3	T7-3-10130	Strap Guide (For 5-6 mm)	1	
	T7-3-10132	Strap Guide (For 9 mm)	1	
4	T7-3-10140	Balance Bar (For 5-6 mm)	1	
	T7-3-10141	Balance Bar (For 9 mm)	1	
5	T7-3-10150	Shaft	1	
6	T7-3-10160	Actuator Lever	1	
7	T7-3-10170	Bracket	1	
8	T7-3-10180	Tube	1	
9	T7-3-10190	Support	1	
10	T7-3-10200	Sensor Lever	1	
11	T7-3-10210	Bracket	1	
12	T7-3-10220	Shaft	1	
13	T7-3-10230	Roller	1	
14	T7-3-10240	Stopper	1	
16	T7-3-10260	Collar (For 5-6 mm)	4	
	T7-3-10262	Collar (For 9 mm)	4	
17	T7-3-10270	Spacer	1	
18	TF-007	Micro Switch	1	
20	BR6900ZZ	Bearing, 6900ZZ	2	
21	BR608ZZ	Bearing, 608ZZ	2	
22	T6-1-61210	Motor (M5)	1	
23	PW06A	PW, M6 (A)	9	
24	SW06	SW, M6	15	
25	HBS0625N	HBS, M6x25 (N) (For 5-6mm)	6	
26	HBS0608N	HBS, M6x8 (N)	1	
27	PW05	PW, M5	2	
28	SW05	SW, M5	2	

### 3-1 ACCUMULATOR BOX GROUP T7-3-10005 (For 1250W~1650W) T7-3-10006

REF.	PART NO.	DESCRIPTION	Q'TY	REMARKS
NO.	TAKT NO.	DESCRIPTION	QII	
29	HBS0512N	HBS, M5x12 (N)	2	
30	HSS0610N	HSS, M6x10 (N)	2	
31	HSS0506N	HSS, M5x6 (N)	2	
32	HBS0616N	HBS, M6x16 (N)	1	
33	SW03	SW, M3	5	
34	PMS0316	PMS, M3x16	5	
35	HN06	HN, M6	2	
36	HBS0608N	HBS, M6x8 (N)	2	
37	FMS0310	FMS, M3x10	4	
38	FMS0410	FMS, M4x10	4	
39	HBS0408N	HBS, M4x8 (N)	4	
40	TF-007	Micro Switch	1	
41	T7-3-10512	Enclosed Plate (For 5-6 mm, 1650W)	1	
	T7-3-10515	Enclosed Plate (For 9 mm, 1650W)	1	
	T7-3-10516	Enclosed Plate (For 5-6 mm, 1250W)	1	
	T7-3-10517	Enclosed Plate (For 9 mm, 1250W)	1	
42	T7-3-20200	Spacer	1	
43	T7-3-10530	Tube	6	
51	SW04	SW, M4	4	
52	PW04	PW, M4	2	
53	TMS0508	TMS, M5x8	2	
54	HBS0630N	HBS, M6x30 (N) (For 9mm)	6	
55	PW06A	PW, M6 (A)	2	
56	BWW06	BWW, M6	6	
57	FLG06	FLG, M6	6	
58	T6-3-10130	Accumulator Adjusting Bolt	1	
59	T7-3-10730	Bracket	1	
60	T6-3-10120	Accumulator Balance Spring	1	
61	T6-3-10200	Twist Stopper	1	
62	T7-3-10720	Panel	1	
63	HSS0405N	HSS, M4x5 (N)	2	
64	THS0612N	THS, M6x12 (N)	2	
65	HN08	HN, M8	1	
66	HN03	HN, M3	1	
67	T6-8-10410	Motor Cover	1	
68	TMS0408	TMS, M4x8	2	

#### 3-2 ACCUMULATOR GROUP T7-3-20002 T7-3-20003



#### 3-2 ACCUMULATOR GROUP

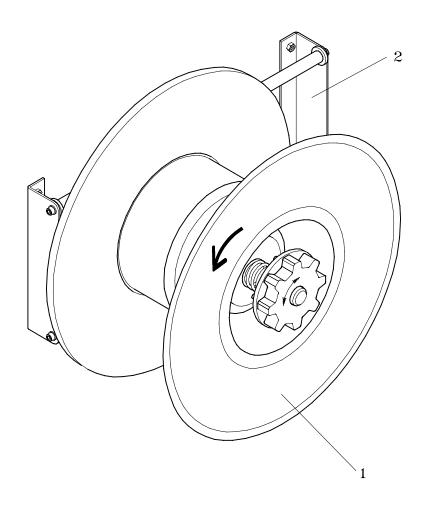
T7-3-20002 T7-3-20003

				17 5 20005
REF.	PART NO.	DESCRIPTION	Q'TY	REMARKS
NO.				
	T7-3-20002	Accumulator Group (For 5-6 mm)	1	
	T7-3-20003	Accumulator Group (For 9 mm)	1	
1	T7-3-20110	Motor Support	1	
_				
3	T7-1-20120	Spring	1	
4	T7-1-20130	Collar	1	
5	T7-3-20150	Shaft	1	
6	T7-3-20160	Assistant Roller (For 5-6 mm)	1	
	T7-3-20162	Assistant Roller (For 9 mm)	1	
7	T7-3-20170	Accumulator Main Roller	1	
8	T7-3-20180	Collar	1	
9	TB-223	Washer	1	
10	T7-3-20200	Spacer	1	
11	T7-3-20211	Motor Ass'y (M4)	1	
12	BR608ZZ	Bearing, 608ZZ	2	
13	MB1010	Metal Bush, 1010	2	
14	T7-3-20240	Strap Guide A (For 5-6 mm)	1	
	T7-3-20242	Strap Guide A (For 9 mm)	1	
15	T7-3-20250	Strap Guide Cover (For 5-6 mm)	1	
	T7-3-20252	Strap Guide Cover (For 9 mm)	1	
16	HN05	HN, M5	3	
17	FMS0510	FMS, M5x10	4	
18	KYA050520	Key, 5x5x20	1	
20	SW08	SW, M8	1	
21	HN08	HN, M8	1	
22	HSS0405N	HSS, M4x5 (N)	3	
23	SW06	SW, M6	1	
24	HBS0612N	HBS, M6x12 (N)	1	
25	HBS0512N	HBS, M5x12 (N)	4	
26	T7-1-20580	Bolt	1	
27	HBS0520N	HBS, M5x20 (N)	2	
		. , ,		
29	SW05	SW, M5	3	
30	PW05	PW, M5	2	
		<del></del>		

**REEL UNIT** 

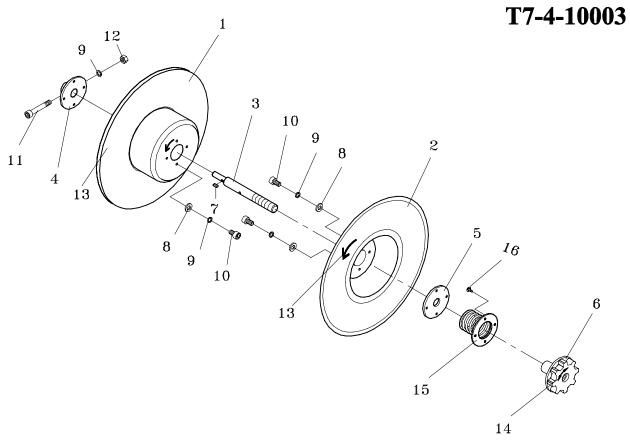
4

T7-4-90003 T7-4-90004



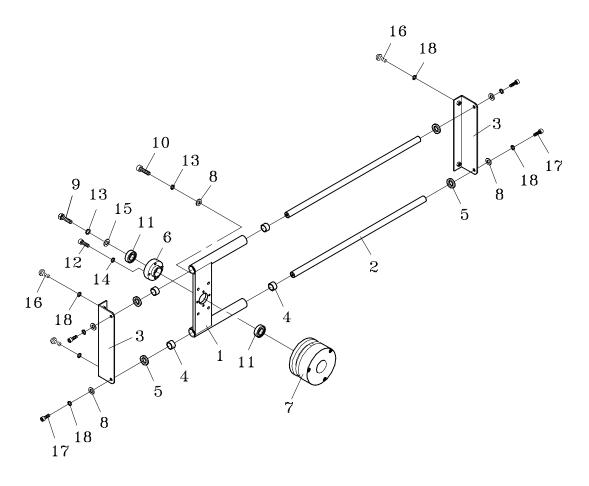
REF.	PART NO.	DESCRIPTION	Q'TY	REMARKS
	T7-4-90003	Reel Unit (For 200 mm)	1	
	T7-4-90004	Reel Unit (For 150 mm)	1	
1	T7-4-10002	Reel Control Group (For 200 mm)	1	SEE PAGE 35
	T7-4-10003	Reel Control Group (For 150 mm)	1	SEE PAGE 35
2	T7-4-20000	Reel Support Group	1	SEE PAGE 36

#### 4-1 REEL CONTROL GROUP T7-4-10002 T7-4-10003

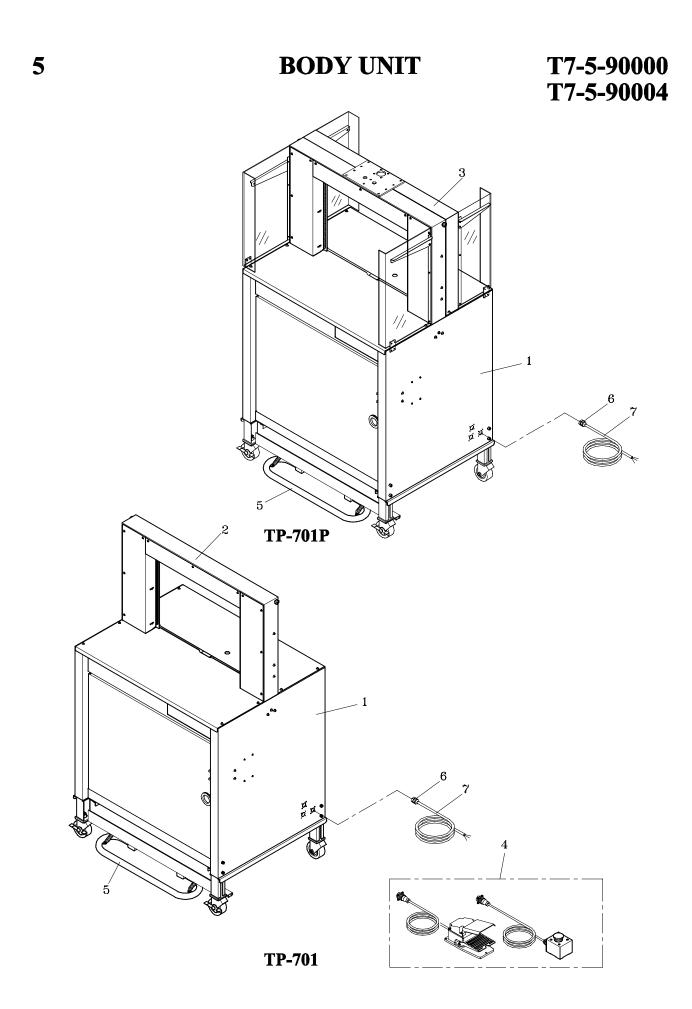


REF.	PART NO.	DESCRIPTION	Q'TY	REMARKS
	T7-4-10002	Reel Control Group (For 200 mm)	1	
	T7-4-10003	Reel Control Group (For 150 mm)	1	
1	T7-4-10110	Inner Flange (For 200 mm)	1	
	T7-4-10112	Inner Flange (For 150 mm)	1	
2	T7-4-10120	Outer Flange (For 200 mm)	1	
	T7-4-10122	Outer Flange (For 150 mm)	1	
3	T7-4-10130	Reel Shaft	1	
4	T7-4-10140	Plate	1	
5	T7-4-10150	Plate	1	
6	TD-016	Reel Nut Handle (LH)	1	
7	KYA050515	Key, 5x5x15	1	
8	PW06A	PW, M6 (A)	8	
9	SW06	SW, M6	9	
10	HBS0610N	HBS, M6x10 (N)	8	
11	HBS0645HN	HBS, M6x45 (H)(N)	1	
12	HN06	HN, M6	1	
13	TD-097	Panel	2	
14	TD-098	Panel	1	
15	T7-4-10250	Spring	1	
16	TTP0412BN	TTP, M4x12 (B)(N)	4	

#### 4-2 REEL SUPPORT GROUP T7-4-20000



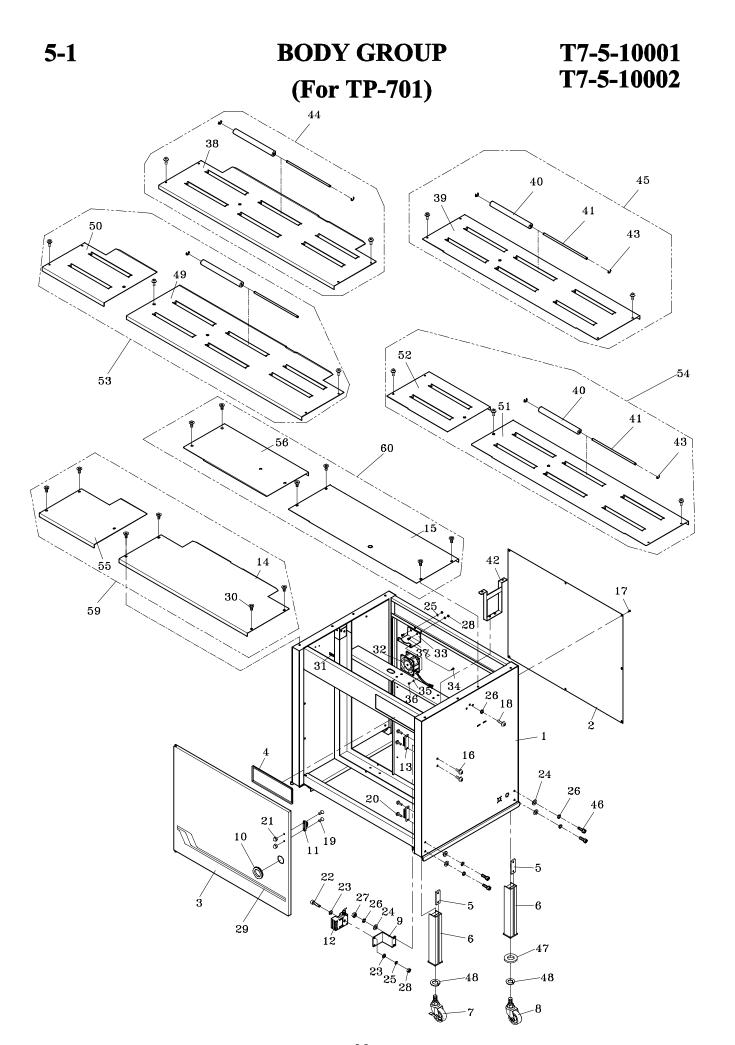
REF.	DADTNO	DESCRIPTION	Q'TY	DEMADES
NO.	PART NO.	DESCRIPTION		REMARKS
1	T7-4-20110	Support	1	
2	T7-4-20120	Shaft	2	
3	T7-4-20130	Plate	2	
4	H55-022	Bushing	4	
5	T7-4-20150	Stopper	4	
6	T7-4-20160	Bearing Support	1	
7	T7-4-20170	Brake For Reel	1	
8	PW06C	PW, M6 (C)	8	
9	HBW0820L	HBW, M8x20 (LH)	1	
10	HBS0620N	HBS, M6x20 (N)	4	
11	BR6002ZZ	Bearing, 6002ZZ	2	
12	HBS0516N	HBS, M5x16 (N)	4	
13	SW08	SW, M8	1 1	
14	SW05	SW, M5	4	
15	PW08C	PW, M8 (C)	1 1	
16	THS0612N	THS, M6x12 (N)	4	
17	HBS0616N	HBS, M6x16 (N)	4	
18	SW06	SW, M6	12	



5 BODY UNIT

T7-5-90000 T7-5-90004

				17-5-70007
REF.	PART NO.	DESCRIPTION	Q'TY	REMARKS
	T7-5-90000	Body Unit (For TP-701)	1	
	T7-5-90004	Body Unit (For TP-701P)	1	
1	T7-5-10001	Body Group (For 5-6 mm)(For TP-701)	1	SEE PAGE 39
	T7-5-10001S	Body Group (For 5-6 mm)(For TP-701)	1	SEE PAGE 39
		(Stainless Steel Model)		
	T7-5-10002	Body Group (For 9 mm)(For TP-701)	1	SEE PAGE 39
	T7-5-10002S	Body Group (For 9 mm)(For TP-701)	1	SEE PAGE 39
		(Stainless Steel Model)		
	T7-5-10003	Body Group (For 5-6 mm)(For TP-701P)	1	SEE PAGE 40
	T7-5-10003S	Body Group (For 5-6 mm)(For TP-701P)	1	SEE PAGE 40
		(Stainless Steel Model)		
	T7-5-10004	Body Group (For 9 mm)(For TP-701P)	1	SEE PAGE 40
	T7-5-10004S	Body Group (For 9 mm)(For TP-701P)	1	SEE PAGE 40
		(Stainless Steel Model)		
2	T7-5-11000	Front Arch Cover Ass'y (For TP-701)	1	SEE PAGE 41
	T7-5-11000S	Front Arch Cover Ass'y (For TP-701)	1	SEE PAGE 41
		(Stainless Steel Model)		
3	T7-5-11030	Front Arch Covet Ass'y (For TP-701P)	1	SEE PAGE 42-1
	T7-5-11030S	Front Arch Covet Ass'y (For TP-701P)	1	SEE PAGE 42-1
		(Stainless Steel Model)		
4	T7-5-20000	Start Switch	1	SEE PAGE 43
5	T7-5-30000	Foot Bar (OPTION) (For 550W)	1	SEE PAGE 44
	T7-5-30001	Foot Bar (OPTION) (For 650W)	1	SEE PAGE 44
	T7-5-30002	Foot Bar (OPTION) (For 850W)	1	SEE PAGE 44
	T7-5-30003	Foot Bar (OPTION) (For 1050W)	1	SEE PAGE 44
	T7-5-30004	Foot Bar (OPTION) (For 1250W)	1	SEE PAGE 44
	T7-5-30005	Foot Bar (OPTION) (For 1650W)	1	SEE PAGE 44
6	T6-6-10340	Grommet (PG13.5)	1	
7	T5-4-10322	Power Cord (For Standard/CE)	1	
	T5-4-10323	Power Cord (For CSA/UL)	1	



**T7-5-10001** 

T7-5-10002

### 5-1 BODY GROUP (For TP-701)

REF.	PART NO.	DESCRIPTION	Q'TY	REMARKS
NO.			`	
	T7-5-10001	Body Group (For 5-6 mm)	1	
1	T7-5-10002	Body Group (For 9 mm)	1	
1	T7-5-10110	Body Frame (For 550W~650W)	1	
	T7-5-10110S	Body Frame (For 550W~650W)	1	
		(Stainless Steel Model)		
	T7-5-10111	Body Frame (For 550Wx400H, CSA/UL)		
	T7-5-10111S	Body Frame (For 550Wx400H, CSA/UL)	1	
		(Stainless Steel Model)		
2	T7-5-10120	Rear Plate (For 550W)	1	
	T7-5-10120S	Rear Plate (For 550W)(Stainless	1	
		Steel Model)		
	T7-5-10121	Rear Plate (For 650W)	1	
	T7-5-10121S	Rear Plate (For 650W)(Stainless	1	
		Steel Model)		
	T7-5-10122	Rear Plate (For 850W)	2	
	T7-5-10122S	Rear Plate (For 850W)(Stainless	2	
		Steel Model)		
	T7-5-10123	Rear Plate (For 1050W)	2	
	T7-5-10123S	Rear Plate (For 1050W)(Stainless	2	
		Steel Model)		
	T7-5-10124	Rear Plate (For 1250W)	2	
	T7-5-10124S	Rear Plate (For 1250W)(Stainless	2	
		Steel Model)		
	T7-5-10125	Rear Plate (For 1650W)	2	
	T7-5-10125S	Rear Plate (For 1650W)(Stainless	2	
		Steel Model)		
3	T7-5-10130	Front Door (For 550W)	1	
	T7-5-10130S	Front Door (For 550W)(Stainless	1	
		Steel Model)		
	T7-5-10131	Front Door (For 650W)	1	
	T7-5-10131S	Front Door (For 650W)(Stainless	1	
	_, _, _, _,	Steel Model)		
	T7-5-10132	Front Door LH (For 850W)	1	
	T7-5-10132S	Front Door LH (For 850W)(Stainless	1	
	1, 0 101020	Steel Model)	•	

**T7-5-10001** 

T7-5-10002

### 5-1 BODY GROUP (For TP-701)

		(101 11 701)		17 6 10002
REF. NO.	PART NO.	DESCRIPTION	Q'TY	REMARKS
	T7-5-10133	Front Door LH (For 1050W)	1	
	T7-5-10133S	Front Door LH (For 1050W)(Stainless	1	
		Steel Model)		
	T7-5-10134	Front Door RH (For 850W)	1	
	T7-5-10134S	Front Door RH (For 850W)(Stainless	1	
		Steel Model)		
	T7-5-10135	Front Door RH (For 1050W)	1	
	T7-5-10135S	Front Door RH (For 1050W)(Stainless	1	
		Steel Model)		
	T7-5-10136	Front Door RH (For 1250W)	1	
	T7-5-10136S	Front Door RH (For 1250W)(Stainless	1	
		Steel Model)		
	T7-5-10137	Front Door RH (For 1650W)	1	
	T7-5-10137S	Front Door RH (For 1650W)(Stainless	1	
		Steel Model)		
	T7-5-10138	Front Door LH (For 1250W)	1	
	T7-5-10138S	Front Door LH (For 1250W)(Stainless	1	
		Steel Model)		
	T7-5-10139	Front Door LH (For 1650W)	1	
	T7-5-10139S	Front Door LH (For 1650W)(Stainless	1	
		Steel Model)		
4	T7-5-10140	Grommet	1	
5	T7-5-10150	Fix Plate	4	
	T7-5-10150S	Fix Plate (Stainless Steel Model)	4	
6	T7-5-10160	Adjustment Leg	4	
	T7-5-10160S	Adjustment Leg (Stainless Steel Model)		
7	T7-5-10170	Caster (Brake)	2	
	T7-5-10170S	Caster (Brake)(Stainless Steel Model)	2	
8	T7-5-10180	Caster (Free)	2	
	T7-5-10180S	Caster (Free)(Stainless Steel Model)	2	
9	T7-5-10190	Safety Switch Plate (For 550W~650W)	1	
		Safety Switch Plate (For 850W~1650W	2	
10	TE-010	Grommet (For 550W~650W)	1	
		Grommet (For 850W~1650W)	2	
11	T7-5-10210	Switch Actuator (For 550W~650W)	1	
		Switch Actuator (For 850W~1650W)	2	

		(FOI 11-701)		17-3-10002
REF. NO.	PART NO.	DESCRIPTION	Q'TY	REMARKS
12	TK-035	Inter Lock Safety Switch (For 550W~650W)	1	
		Inter Lock Safety Switch (For 850W~1650W)	2	
13	T6-5-10160	Magnet Catch (For 550W~650W)	2	
		Magnet Catch (For 850W~1650W)	4	
14	T7-5-10240	Upper Table Front (For 5-6mm, 550W)	1	
	T7-5-10240S	Upper Table Front (For 5-6mm, 550W)	1	
		(Stainless Steel Model)		
	T7-5-10241	Upper Table Front (For 5-6mm, 650W)	1	
	T7-5-10241S	Upper Table Front (For 5-6mm, 650W)	1	
		(Stainless Steel Model)		
	T7-5-10242	Upper Table Front (For 5-6mm, 850W)	1	
	T7-5-10242S	Upper Table Front (For 5-6mm, 850W)	1	
		(Stainless Steel Model)		
	T7-5-10243	Upper Table Front (For 5-6mm, 1050W)	1	
	T7-5-10243S	Upper Table Front (For 5-6mm, 1050W)	1	
		(Stainless Steel Model)		
	T7-5-10244	Upper Table Front (For 9mm, 550W)	1	
	T7-5-10244S	Upper Table Front (For 9mm, 550W)	1	
		(Stainless Steel Model)		
	T7-5-10245	Upper Table Front (For 9mm, 650W)	1	
	T7-5-10245S	Upper Table Front (For 9mm, 650W)	1	
		(Stainless Steel Model)		
	T7-5-10246	Upper Table Front (For 5-6mm, 1250W)	1	
	T7-5-10246S	Upper Table Front (For 5-6mm, 1250W)	1	
		(Stainless Steel Model)		
	T7-5-10247	Upper Table Front (For 5-6mm, 1650W)(RH)	1	
	T7-5-10247S	Upper Table Front (For 5-6mm, 1650W)(RH)	1	
		(Stainless Steel Model)		
	T7-5-10249	Upper Table Front (For 9mm, 850W)	1	
	T7-5-10249S	Upper Table Front (For 9mm, 850W)	1	
		(Stainless Steel Model)		
15	T7-5-10250	Upper Table Rear (550W)	1	
	T7-5-10250S	Upper Table Rear (550W)	1	
		(Stainless Steel Model)		
	T7-5-10251	Upper Table Rear (650W)	1	

#### **5-1**

#### BODY GROUP (For TP-701)

		(101 11 701)		17 6 10002
REF.	PART NO.	DESCRIPTION	Q'TY	REMARKS
	T7-5-10251S	Upper Table Rear (650W)	1	
		(Stainless Steel Model)		
	T7-5-10252	Upper Table Rear (850W)	1	
	T7-5-10252S	Upper Table Rear (850W)	1	
		(Stainless Steel Model)		
	T7-5-10253	Upper Table Rear (1050W)	1	
	T7-5-10253S	Upper Table Rear (1050W)	1	
		(Stainless Steel Model)		
	T7-5-10254	Upper Table Rear (550W) (OPTION)	1	
		(For Photo Eye)		
	T7-5-10254S	Upper Table Rear (550W) (OPTION)	1	
		(For Photo Eye)(Stainless Steel Model)		
	T7-5-10255	Upper Table Rear (650W) (OPTION)	1	
		(For Photo Eye)		
	T7-5-10255S	Upper Table Rear (650W) (OPTION)	1	
		(For Photo Eye)(Stainless Steel Model)		
	T7-5-10256	Upper Table Rear (1250W)	1	
	T7-5-10256S	Upper Table Rear (1250W)	1	
		(Stainless Steel Model)		
	T7-5-10257	Upper Table Rear (1650W)(RH)	1	
	T7-5-10257S	Upper Table Rear (1650W)(RH)	1	
		(Stainless Steel Model)		
16	THS0612N	THS, M6x12 (N)	2	
	THS0612S	THS, M6x12 (Stainless Steel Model)	2	
17	THS0508N	THS, M5x8 (N)	8	
	THS0508S	THS, M5x8 (Stainless Steel Model)	8	
18	THS0616N	THS, M6x16 (N)	6	
	THS0616S	THS, M6x16 (Stainless Steel Model)	6	
19	FMS0510	FMS, M5x10	2	
20	TMS0308	TMS, M3x8	4	
21	CAP05	CAP, M5	2	
22	HBS0520N	HBS, M5x20 (N)	2	
23	PW05	PW, M5	4	
24	PW06A	PW, M6 (A)	10	
	PW06AS	PW, M6 (A) (Stainless Steel Model)	10	
25	SW05	SW, M5	4	

		(FOI 11-701)		17-3-10002
REF. NO.	PART NO.	DESCRIPTION	Q'TY	REMARKS
26	SW06	SW, M6	16	
	SW06S	SW, M6 (Stainless Steel Model)	16	
27	HN06	HN, M6	2	
28	HN05	HN, M5	4	
29	T7-5-10390	Colored Adhesive Stripes (For 550W)	1	
	T7-5-10391	Colored Adhesive Stripes (For 650W)	1	
	T7-5-10392	Colored Adhesive Stripes (For 850W)	1	
	T7-5-10393	Colored Adhesive Stripes (For 1050W)	1	
	T7-5-10394	Colored Adhesive Stripes (For 1250W)	1	
	T7-5-10395	Colored Adhesive Stripes (For 1650W)	1	
30	FMS0615	FMS, M6x15	8	
		FMS, M6x15(For 850W/1050W)	10	
		FMS, M6x15(For 1250W)	12	
		FMS, M6x15(For 1650W)	22	
	FMS0615S	FMS, M6x15(Stainless Steel Model)	8	
		FMS, M6x15(For 850W/1050W)	10	
		(Stainless Steel Model)		
		FMS, M6x15(For 1250W) (Stainless	12	
		Steel Model)		
		FMS, M6x15(For 1650W) (Stainless	22	
		Steel Model)		
31	T7-5-10410	Label (Reel Brake Release)	1	
32	T5-1-12370	Fan	1	
33	T7-5-10430	Bracket	1	
34	PMS0412	PMS, M4x12	2	
35	SW04	SW, M4	6	
36	HN04	HN, M4	2	
37	HBS0510N	HBS, M5x10 (N)	2	
38	T7-5-10480	Upper Table Front (For 5-6mm, 850W)		
	T7-5-10480S	Upper Table Front (For 5-6mm, 850W)	1	
		(Stainless Steel Model)		
	T7-5-10481	Upper Table Front (For 9mm, 850W)	1	
	T7-5-10481S	Upper Table Front (For 9mm, 850W)	1	
		(Stainless Steel Model)		
	T7-5-10482	Upper Table Front (For 5-6mm, 1050W)	1	
				_

		(101 11 701)		17 6 10002
REF.	PART NO.	DESCRIPTION	Q'TY	REMARKS
	T7-5-10482S	Upper Table Front (For 5-6mm, 1050W)	1	
		(Stainless Steel Model)		
	T7-5-10483	Upper Table Front (For 9mm, 1050W)	1	
	T7-5-10483S	Upper Table Front (For 9mm, 1050W)	1	
		(Stainless Steel Model)		
	T7-5-10484	Upper Table Front (For 5~6mm, 1250W)	1	
	T7-5-10484S	Upper Table Front (For 5~6mm, 1250W)		
		(Stainless Steel Model)		
	T7-5-10486	Upper Table Front (For 9mm, 1250W)	1	
	T7-5-10486S	Upper Table Front (For 9mm, 1250W)	1	
		(Stainless Steel Model)		
39	T7-5-10490	Upper Rear (850W)	1	
	T7-5-10490S	Upper Rear (850W)	1	
		(Stainless Steel Model)		
	T7-5-10491	Upper Rear (1050W)	1	
	T7-5-10491S	Upper Rear (1050W)	1	
		(Stainless Steel Model)		
	T7-5-10492	Upper Rear (850W)(OPTION)	1	
		(For Photo Eye)		
	T7-5-10492S	Upper Rear (850W)(OPTION)	1	
		(For Photo Eye)(Stainless Steel Model)		
	T7-5-10493	Upper Rear (1050W) (OPTION)	1	
		(For Photo Eye)		
	T7-5-10493S	Upper Rear (1050W) (OPTION)	1	
		(For Photo Eye)(Stainless Steel Model)		
	T7-5-10494	Upper Rear (1250W)	1	
	T7-5-10494S	Upper Rear (1250W)	1	
		(Stainless Steel Model)		
	T7-5-10495	Upper Rear (1250W) (OPTION)	1	
		(For Photo Eye)		
	T7-5-10495S	Upper Rear (1250W) (OPTION)	1	
		(For Photo Eye)(Stainless Steel Model)		
40	T6-5-11120	Table Roller	12	
41	T6-5-11130	Table Roller Shaft	12	
42	T7-5-10220	Upper Table Support (For 1250W)	1	

		(FOI 11-701)		17-3-10002
REF.	PART NO.	DESCRIPTION	Q'TY	REMARKS
43	ER07	Snap Ring, E-7	24	
	ER07S	Snap Ring, E-7 (Stainless Steel Model)	24	
44	T7-5-10540	Upper Table, Front Set (For 5-6mm, 850W)	1	
	T7-5-10540S	Upper Table, Front Set (For 5-6mm, 850W)	1	
		(Stainless Steel Model)		
	T7-5-10541	Upper Table, Front Set (For 9mm, 850W)	1	
	T7-5-10541S	Upper Table, Front Set (For 9mm, 850W)	1	
		(Stainless Steel Model)		
	T7-5-10542	Upper Table, Front Set (For 5-6mm, 1050W)	1	
	T7-5-10542S	Upper Table, Front Set (For 5-6mm, 1050W)	1	
		(Stainless Steel Model)		
	T7-5-10543	Upper Table, Front Set (For 9mm, 1050W)	1	
	T7-5-10543S	Upper Table, Front Set (For 9mm, 1050W)	1	
		(Stainless Steel Model)		
	T7-5-10544	Upper Table, Front Set (For 5-6mm, 1250W)	1	
	T7-5-10544S	Upper Table, Front Set (For 5-6mm, 1250W)	1	
		(Stainless Steel Model)		
	T7-5-10545	Upper Table, Front Set (For 9mm, 1250W)	1	
	T7-5-10545S	Upper Table, Front Set (For 9mm, 1250W)	1	
		(Stainless Steel Model)		
45	T7-5-10550	Upper Table, Rear Set (For 850W)	1	
	T7-5-10550S	Upper Table, Rear Set (For 850W)	1	
		(Stainless Steel Model)		
	T7-5-10551	Upper Table, Rear Set (For 1050W)	1	
	T7-5-10551S	Upper Table, Rear Set (For 1050W)	1	
		(Stainless Steel Model)		
	T7-5-10552	Upper Table, Rear Set (For 1250W)	1	
	T7-5-10552S	Upper Table, Rear Set (For 1250W)	1	
		(Stainless Steel Model)		
	T7-5-10555	Upper Table, Rear Set (For 850W)	1	
		(OPTION)(For Photo Eye)		
	T7-5-10555S	Upper Table, Rear Set (For 850W)	1	
		(OPTION)(For Photo Eye)		
		(Stainless Steel Model)		
	T7-5-10556	Upper Table, Rear Set (For 1050W)	1	
		(OPTION)(For Photo Eye)		

		(101 11 701)		17 6 10002
REF.	PART NO.	DESCRIPTION	Q'TY	REMARKS
	T7-5-10556S	Upper Table, Rear Set (For 1050W)	1	
		(OPTION)(For Photo Eye)		
		(Stainless Steel Model)		
	T7-5-10557	Upper Table, Rear Set (For 1250W)	1	
		(OPTION)(For Photo Eye)		
	T7-5-10557S	Upper Table, Rear Set (For 1250W)	1	
		(OPTION)(For Photo Eye)		
		(Stainless Steel Model)		
46	HBS0616N	HBS, M6x16 (N)	8	
	HBS0616S	HBS, M6x16 (Stainless Steel Model)	8	
47	PW16	PW, M16 (OPTION)	2	
	PW16S	PW, M16 (OPTION)(Stainless Steel Model)	2	
48	SW16	SW, M16	4	
	SW16S	SW, M16 (Stainless Steel Model)	4	
49	T7-5-10485	Upper Table Front (For 5~6mm, 1650W)(RH)	1	
	T7-5-10485S	Upper Table Front (For 5~6mm, 1650W)(RH)	1	
		(Stainless Steel Model)		
	T7-5-10487	Upper Table Front (For 9mm, 1650W)(RH)	1	
	T7-5-10487S	Upper Table Front (For 9mm, 1650W)(RH)	1	
		(Stainless Steel Model)		
50	T7-5-10488	Upper Table Front (For 5~6mm, 1650W)(LH)	1	
	T7-5-10488S	Upper Table Front (For 5~6mm, 1650W)(LH)	1	
		(Stainless Steel Model)		
	T7-5-10489	Upper Table Front (For 9mm, 1650W) (LH)	1	
	T7-5-10489S	Upper Table Front (For 9mm, 1650W) (LH)	1	
		(Stainless Steel Model)		

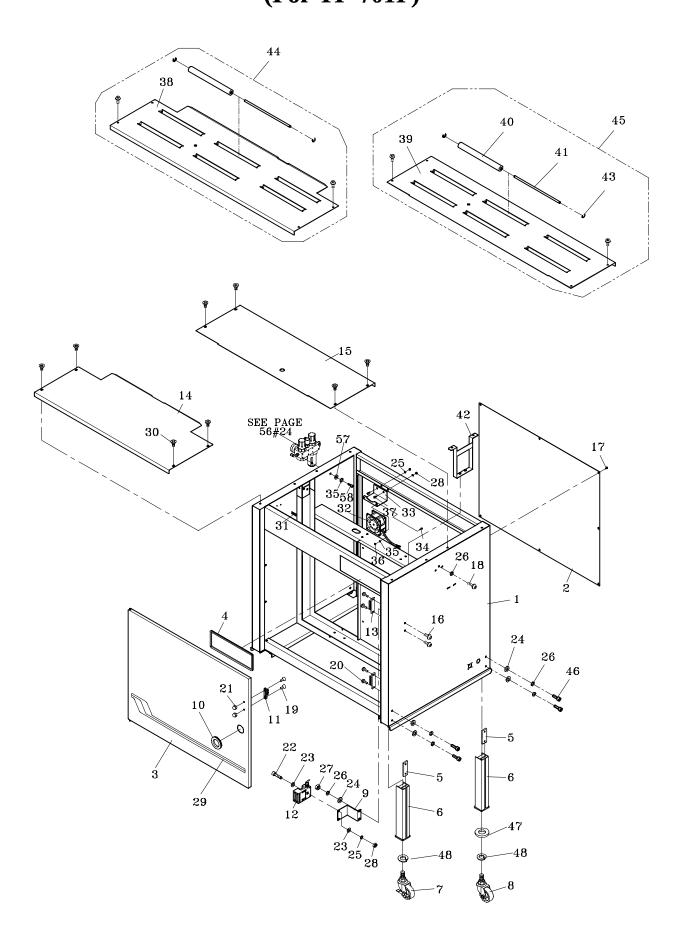
		(FOI 11-701)		17-3-10002
REF.	PART NO.	DESCRIPTION	Q'TY	REMARKS
51	T7-5-10496	Upper Rear (1650W)(RH)	1	
	T7-5-10496S	Upper Rear (1650W)(RH)	1	
		(Stainless Steel Model)		
	T7-5-10497	Upper Rear (1650W) (OPTION)(RH)	1	
		(For Photo Eye)		
	T7-5-10497S	Upper Rear (1650W) (OPTION)(RH)	1	
		(For Photo Eye)(Stainless Steel Model)		
52	T7-5-10498	Upper Rear (1650W)(OPTION)(LH)	1	
	T7-5-10498S	Upper Rear (1650W)(OPTION)(LH)	1	
		(Stainless Steel Model)		
53	T7-5-10546	Upper Table, Front Set (For 5-6mm, 1650W)	1	
	T7-5-10546S	Upper Table, Front Set (For 5-6mm, 1650W)	1	
		(Stainless Steel Model)		
	T7-5-10547	Upper Table, Front Set (For 9mm, 1650W)	1	
	T7-5-10547S	Upper Table, Front Set (For 9mm, 1650W)	1	
		(Stainless Steel Model)		
54	T7-5-10553	Upper Table, Rear Set (1650W)	1	
	T7-5-10553S	Upper Table, Rear Set (1650W)	1	
		(Stainless Steel Model)		
	T7-5-10554	Upper Table, Rear Set (1650W)	1	
		(OPTION)(For Photo Eye)		
	T7-5-10554S	Upper Table, Rear Set (1650W)	1	
		(OPTION)(For Photo Eye)		
		(Stainless Steel Model)		
55	T7-5-10248	Upper Table Front (For 5-6mm, 1650W)(LH)	1	
	T7-5-10248S	Upper Table Front (For 5-6mm, 1650W)(LH)	1	
		(Stainless Steel Model)	_	
56	T7-5-10258	Upper Table Rear (1650W)(LH)	1	
	T7-5-10258S	Upper Table Rear (1650W)(LH)	1	
	<b>D</b>	(Stainless Steel Model)		
57	PW04	PW, M4	4	
58	HBS0410N	HBS, M4x10 (N)	4	
59	T7-5-10620	Upper Table, Front Set (For 5~6mm,	1	
	TOT 5 10/202	1650W)	4	
	T7-5-10620S	Upper Table, Front Set (For 5~6mm,	1	
		1650W)(Stainless Steel Model)		

**5-1** 

#### BODY GROUP (For TP-701)

		(101 11 701)		17510002
REF.	PART NO.	DESCRIPTION	Q'TY	REMARKS
60	T7-5-10630	Upper Table, Rear Set (For 1650W)	1	
	T7-5-10630S	Upper Table, Rear Set (For 1650W)	1	
		(Stainless Steel Model)		
61	PW06C	PW, M6 (C)	2	
		, , ,		

5-1 BODY GROUP T7-5-10003 (For TP-701P) T7-5-10004



		(FOI II-70II)		17-3-10007
REF.	PART NO.	DESCRIPTION	Q'TY	REMARKS
	T7-5-10003	Body Group (For 5-6 mm)	1	
	T7-5-10004	Body Group (For 9 mm)	1	
1	T7-5-10110	Body Frame (For 550W~650W)	1	
	T7-5-10110S	Body Frame (For 550W~650W)	1	
		(Stainless Steel Model)		
	T7-5-10111	Body Frame (For 550Wx400H, CSA/UL)	1	
	T7-5-10111S	Body Frame (For 550Wx400H, CSA/UL)	1	
		(Stainless Steel Model)		
2	T7-5-10120	Rear Plate (For 550W)	1	
	T7-5-10120S	Rear Plate (For 550W)(Stainless	1	
		Steel Model)		
	T7-5-10121	Rear Plate (For 650W)	1	
	T7-5-10121S	Rear Plate (For 650W)(Stainless	1	
		Steel Model)		
	T7-5-10122	Rear Plate (For 850W)	2	
	T7-5-10122S	Rear Plate (For 850W)(Stainless	2	
		Steel Model)		
	T7-5-10123	Rear Plate (For 1050W)	2	
	T7-5-10123S	Rear Plate (For 1050W)(Stainless	2	
		Steel Model)		
	T7-5-10124	Rear Plate (For 1250W)	2	
	T7-5-10124S	Rear Plate (For 1250W)(Stainless	2	
		Steel Model)		
3	T7-5-10130	Front Door (For 550W)	1	
	T7-5-10130S	Front Door (For 550W)(Stainless	1	
		Steel Model)		
	T7-5-10131	Front Door (For 650W)	1	
	T7-5-10131S	Front Door (For 650W)(Stainless	1	
		Steel Model)		
	T7-5-10132	Front Door LH (For 850W)	1	
	T7-5-10132S	Front Door LH (For 850W)(Stainless	1	
		Steel Model)		
	T7-5-10133	Front Door LH (For 1050W)	1	
	T7-5-10133S	Front Door LH (For 1050W)(Stainless	1	
		Steel Model)		

REF. NO.   DESCRIPTION   QTY   REMARKS   T7-5-10134   Front Door RH (For 850W)   1   T7-5-10134S   Front Door RH (For 850W)(Stainless   1   Steel Model)   T7-5-10135S   Front Door RH (For 1050W)   1   T7-5-10135S   Front Door RH (For 1050W)(Stainless   1   Steel Model)   T7-5-10136S   Front Door RH (For 1250W)(Stainless   1   Steel Model)   T7-5-10136S   Front Door RH (For 1250W)(Stainless   1   Steel Model)   T7-5-10138S   Front Door LH (For 1250W)(Stainless   1   Steel Model)   T7-5-10138S   Front Door LH (For 1250W)(Stainless   1   Steel Model)   T7-5-10150S   Front Door LH (For 1250W)(Stainless   1   Steel Model)   T7-5-10150S   Fix Plate   4   T7-5-10150S   Fix Plate (Stainless Steel Model)   4   Adjustment Leg   4   Adjustment Leg   4   Adjustment Leg (Stainless Steel Model)   4   Adjustment Leg (Stainless Steel Model)   4   Adjustment Leg   Caster (Brake)   Caster (Brake)   2   Caster (Free)   2   Caster (Free)   Caster			(FOI 11-7011)		17-3-10004
T7-5-10134S		PART NO.	DESCRIPTION	Q'TY	REMARKS
T7-5-10135		T7-5-10134	Front Door RH (For 850W)	1	
T7-5-10135		T7-5-10134S	Front Door RH (For 850W)(Stainless	1	
T7-5-10135S			Steel Model)		
T7-5-10136		T7-5-10135	Front Door RH (For 1050W)	1	
T7-5-10136         Front Door RH (For 1250W)         1           T7-5-10136S         Front Door RH (For 1250W)(Stainless Steel Model)         1           T7-5-10138         Front Door LH (For 1250W)         1           T7-5-10138S         Front Door LH (For 1250W)(Stainless Steel Model)         1           4         T7-5-10140         Grommet         1           5         T7-5-10150         Fix Plate         4           T7-5-10160 S         Fix Plate (Stainless Steel Model)         4           6         T7-5-10160 Adjustment Leg         4           T7-5-10170 Caster (Brake)         2           T7-5-10170 Caster (Brake)(Stainless Steel Model)         2           8         T7-5-10180 Caster (Free)         2           T7-5-10180 Caster (Free)(Stainless Steel Model)         2           9         T7-5-10180 Caster (Free)(Stainless Steel Model)         2           9         T7-5-10190 Safety Switch Plate (For 550W~650W)         1           Safety Switch Plate (For 850W~1250W)         2           10         TE-010 Grommet (For 850W~1250W)         2           11         T7-5-10210 Switch Actuator (For 850W~1250W)         1           12         TK-035 Inter Lock Safety Switch (For 550W~650W)         2           13         T6-5-10		T7-5-10135S	Front Door RH (For 1050W)(Stainless	1	
T7-5-10136S         Front Door RH (For 1250W)(Stainless Steel Model)         1           T7-5-10138         Front Door LH (For 1250W)         1           T7-5-10138S         Front Door LH (For 1250W)(Stainless Steel Model)         1           4         T7-5-10140         Grommet         1           5         T7-5-10150         Fix Plate         4           6         T7-5-10160         Adjustment Leg         4           6         T7-5-10160S         Adjustment Leg (Stainless Steel Model)         4           7         T7-5-10170         Caster (Brake)         2           T7-5-10170S         Caster (Brake) (Stainless Steel Model)         2           8         T7-5-10180         Caster (Free)         2           8         T7-5-10180S         Caster (Free) (Stainless Steel Model)         2           9         T7-5-10190         Safety Switch Plate (For 550W~650W)         1           Safety Switch Plate (For 850W~1250W)         2           10         TE-010         Grommet (For 550W~650W)         1           Switch Actuator (For 850W~1250W)         2           12         TK-035         Inter Lock Safety Switch (For 850W~1250W)         2           13         T6-5-10160         Magnet Catch (For 550W~650W)			Steel Model)		
T7-5-10138		T7-5-10136	Front Door RH (For 1250W)	1	
T7-5-10138		T7-5-10136S	Front Door RH (For 1250W)(Stainless	1	
T7-5-10138S			Steel Model)		
Steel Model   1		T7-5-10138	Front Door LH (For 1250W)	1	
4       T7-5-10140       Grommet       1         5       T7-5-10150       Fix Plate       4         T7-5-10150S       Fix Plate (Stainless Steel Model)       4         6       T7-5-10160       Adjustment Leg       4         T7-5-10160S       Adjustment Leg (Stainless Steel Model)       4         7       T7-5-10170       Caster (Brake)       2         8       T7-5-10180       Caster (Brake)(Stainless Steel Model)       2         8       T7-5-10180       Caster (Free)       2         9       T7-5-10190       Safety Switch Plate (For 550W~650W)       1         10       TE-010       Grommet (For 550W~650W)       1         11       T7-5-10210       Switch Actuator (For 550W~650W)       1         12       TK-035       Inter Lock Safety Switch (For 550W~650W)       1         13       T6-5-10160       Magnet Catch (For 550W~650W)       2         13       T6-5-10240       Upper Table Front (For 5-6mm, 550W)       1         14       T7-5-10240       Upper Table Front (For 5-6mm, 550W)       1         14       T7-5-10240S       Upper Table Front (For 5-6mm, 550W)       1		T7-5-10138S	Front Door LH (For 1250W)(Stainless	1	
5         T7-5-10150         Fix Plate         4           6         T7-5-10160         Adjustment Leg         4           6         T7-5-10160S         Adjustment Leg (Stainless Steel Model)         4           7         T7-5-10170         Caster (Brake)         2           8         T7-5-10170S         Caster (Brake)(Stainless Steel Model)         2           8         T7-5-10180         Caster (Free)         2           9         T7-5-10180S         Caster (Free)(Stainless Steel Model)         2           9         T7-5-10190         Safety Switch Plate (For 550W~650W)         1           10         TE-010         Grommet (For 550W~650W)         1           10         T7-5-10210         Switch Actuator (For 550W~650W)         1           11         T7-5-10210         Switch Actuator (For 850W~1250W)         2           12         TK-035         Inter Lock Safety Switch (For 550W~650W)         1           13         T6-5-10160         Magnet Catch (For 550W~650W)         2           14         T7-5-10240         Upper Table Front (For 5-6mm, 550W)         1           14         T7-5-10240S         Upper Table Front (For 5-6mm, 550W)         1			Steel Model)		
T7-5-10150S         Fix Plate (Stainless Steel Model)         4           Adjustment Leg         4           T7-5-10160S         Adjustment Leg (Stainless Steel Model)         4           T7-5-10170         Caster (Brake)         2           T7-5-10170S         Caster (Brake) (Stainless Steel Model)         2           T7-5-10180         Caster (Free)         2           T7-5-10180S         Caster (Free) (Stainless Steel Model)         2           9         T7-5-10190         Safety Switch Plate (For 550W~650W)         1           Safety Switch Plate (For 850W~1250W)         2           10         TE-010         Grommet (For 850W~1250W)         2           11         T7-5-10210         Switch Actuator (For 550W~650W)         1           Switch Actuator (For 850W~1250W)         1         1           12         TK-035         Inter Lock Safety Switch (For 850W~1250W)         2           13         T6-5-10160         Magnet Catch (For 550W~650W)         2           Magnet Catch (For 850W~1250W)         4           14         T7-5-10240         Upper Table Front (For 5-6mm, 550W)         1           T7-5-10240S         Upper Table Front (For 5-6mm, 550W)         1	4	T7-5-10140	Grommet	1	
6       T7-5-10160       Adjustment Leg       4         7       T7-5-10170       Caster (Brake)       2         7       T7-5-10170S       Caster (Brake) (Stainless Steel Model)       2         8       T7-5-10180       Caster (Free)       2         7       T7-5-10180S       Caster (Free) (Stainless Steel Model)       2         9       T7-5-10190       Safety Switch Plate (For 550W~650W)       1         10       TE-010       Grommet (For 550W~650W)       1         Grommet (For 850W~1250W)       2         11       T7-5-10210       Switch Actuator (For 550W~650W)       1         Switch Actuator (For 850W~1250W)       2         12       TK-035       Inter Lock Safety Switch (For 850W~1250W)       2         13       T6-5-10160       Magnet Catch (For 550W~650W)       2         14       T7-5-10240       Upper Table Front (For 5-6mm, 550W)       1         14       T7-5-10240s       Upper Table Front (For 5-6mm, 550W)       1	5	T7-5-10150	Fix Plate	4	
7         T7-5-10160S         Adjustment Leg (Stainless Steel Model)         4           7         T7-5-10170         Caster (Brake)         2           8         T7-5-10170S         Caster (Brake)(Stainless Steel Model)         2           8         T7-5-10180S         Caster (Free)         2           9         T7-5-10190         Safety Switch Plate (For 550W~650W)         1           10         TE-010         Grommet (For 550W~650W)         2           11         T7-5-10210         Switch Actuator (For 550W~650W)         2           12         TK-035         Inter Lock Safety Switch (For 550W~650W)         1           13         T6-5-10160         Magnet Catch (For 550W~650W)         2           14         T7-5-10240         Upper Table Front (For 5-6mm, 550W)         1           14         T7-5-10240S         Upper Table Front (For 5-6mm, 550W)         1		T7-5-10150S	Fix Plate (Stainless Steel Model)	4	
7       T7-5-10170       Caster (Brake)       2         T7-5-10170S       Caster (Brake)(Stainless Steel Model)       2         8       T7-5-10180       Caster (Free)       2         T7-5-10180S       Caster (Free)(Stainless Steel Model)       2         9       T7-5-10190       Safety Switch Plate (For 550W~650W)       1         10       TE-010       Grommet (For 550W~650W)       2         11       T7-5-10210       Switch Actuator (For 550W~650W)       2         12       TK-035       Inter Lock Safety Switch (For 550W~650W)       1         12       TK-035       Inter Lock Safety Switch (For 850W~1250W)       2         13       T6-5-10160       Magnet Catch (For 550W~650W)       2         Magnet Catch (For 850W~1250W)       4         14       T7-5-10240       Upper Table Front (For 5-6mm, 550W)       1         T7-5-10240S       Upper Table Front (For 5-6mm, 550W)       1	6	T7-5-10160	Adjustment Leg	4	
8       T7-5-10170S       Caster (Brake)(Stainless Steel Model)       2         77-5-10180       Caster (Free)       2         77-5-10180S       Caster (Free)(Stainless Steel Model)       2         9       T7-5-10190       Safety Switch Plate (For 550W~650W)       1         10       TE-010       Grommet (For 550W~650W)       2         11       T7-5-10210       Switch Actuator (For 550W~650W)       1         12       TK-035       Inter Lock Safety Switch (For 550W~650W)       1         13       T6-5-10160       Magnet Catch (For 550W~650W)       2         14       T7-5-10240       Upper Table Front (For 5-6mm, 550W)       1         14       T7-5-10240S       Upper Table Front (For 5-6mm, 550W)       1		T7-5-10160S	Adjustment Leg (Stainless Steel Model)	4	
8       T7-5-10180       Caster (Free)       2         T7-5-10180S       Caster (Free)(Stainless Steel Model)       2         9       T7-5-10190       Safety Switch Plate (For 550W~650W)       1         10       TE-010       Grommet (For 550W~650W)       2         11       T7-5-10210       Switch Actuator (For 550W~650W)       2         11       T7-5-10210       Switch Actuator (For 550W~650W)       1         12       TK-035       Inter Lock Safety Switch (For 550W~650W)       1         13       T6-5-10160       Magnet Catch (For 550W~650W)       2         14       T7-5-10240       Upper Table Front (For 5-6mm, 550W)       1         17-5-10240S       Upper Table Front (For 5-6mm, 550W)       1	7	T7-5-10170	Caster (Brake)	2	
T7-5-10180S		T7-5-10170S	Caster (Brake)(Stainless Steel Model)	2	
9       T7-5-10190       Safety Switch Plate (For 550W~650W)       1         10       TE-010       Grommet (For 550W~650W)       2         11       T7-5-10210       Switch Actuator (For 550W~650W)       2         11       T7-5-10210       Switch Actuator (For 550W~650W)       1         Switch Actuator (For 850W~1250W)       2         12       TK-035       Inter Lock Safety Switch (For 550W~650W)       1         Inter Lock Safety Switch (For 850W~1250W)       2         Magnet Catch (For 550W~650W)       2         Magnet Catch (For 850W~1250W)       4         14       T7-5-10240       Upper Table Front (For 5-6mm, 550W)       1         T7-5-10240S       Upper Table Front (For 5-6mm, 550W)       1	8	T7-5-10180	Caster (Free)	2	
Safety Switch Plate (For 850W~1250W   2   10   TE-010   Grommet (For 550W~650W)   1   Grommet (For 850W~1250W)   2   11   T7-5-10210   Switch Actuator (For 550W~650W)   1   Switch Actuator (For 850W~1250W)   2   12   TK-035   Inter Lock Safety Switch (For 550W~650W)   1   Inter Lock Safety Switch (For 850W~1250W)   2   13   T6-5-10160   Magnet Catch (For 550W~650W)   2   Magnet Catch (For 850W~1250W)   4   14   T7-5-10240   Upper Table Front (For 5-6mm, 550W)   1   T7-5-10240S   Upper Table Front (For 5-6mm, 550W)   1   1   10   10   10   10   10   10		T7-5-10180S	Caster (Free)(Stainless Steel Model)	2	
10       TE-010       Grommet (For 550W~650W)       1         Grommet (For 850W~1250W)       2         11       T7-5-10210       Switch Actuator (For 550W~650W)       1         Switch Actuator (For 850W~1250W)       2         12       TK-035       Inter Lock Safety Switch (For 550W~650W)       1         Inter Lock Safety Switch (For 850W~1250W)       2         Magnet Catch (For 550W~650W)       2         Magnet Catch (For 850W~1250W)       4         14       T7-5-10240       Upper Table Front (For 5-6mm, 550W)       1         T7-5-10240S       Upper Table Front (For 5-6mm, 550W)       1	9	T7-5-10190	Safety Switch Plate (For 550W~650W)	1	
Grommet (For 850W~1250W) 2 Switch Actuator (For 550W~650W) 1 Switch Actuator (For 850W~1250W) 2 Inter Lock Safety Switch (For 550W~650W) 1 Inter Lock Safety Switch (For 850W~1250W) 2 Magnet Catch (For 550W~650W) 2 Magnet Catch (For 850W~1250W) 4 IT7-5-10240 Upper Table Front (For 5-6mm, 550W) 1 Upper Table Front (For 5-6mm, 550W) 1 Upper Table Front (For 5-6mm, 550W) 1			Safety Switch Plate (For 850W~1250W	2	
11       T7-5-10210       Switch Actuator (For 550W~650W)       1         Switch Actuator (For 850W~1250W)       2         12       TK-035       Inter Lock Safety Switch (For 550W~650W)       1         Inter Lock Safety Switch (For 850W~1250W)       2         Magnet Catch (For 550W~650W)       2         Magnet Catch (For 850W~1250W)       4         14       T7-5-10240       Upper Table Front (For 5-6mm, 550W)       1         T7-5-10240S       Upper Table Front (For 5-6mm, 550W)       1	10	TE-010	Grommet (For 550W~650W)	1	
Switch Actuator (For 850W~1250W)   2			Grommet (For 850W~1250W)	2	
12       TK-035       Inter Lock Safety Switch (For 550W~650W)       1         13       T6-5-10160       Magnet Catch (For 550W~650W)       2         14       T7-5-10240       Upper Table Front (For 5-6mm, 550W)       1         17-5-10240S       Upper Table Front (For 5-6mm, 550W)       1	11	T7-5-10210	Switch Actuator (For 550W~650W)	1	
13       T6-5-10160       Inter Lock Safety Switch (For 850W~1250W)       2         Magnet Catch (For 550W~650W)       2         Magnet Catch (For 850W~1250W)       4         14       T7-5-10240       Upper Table Front (For 5-6mm, 550W)       1         T7-5-10240S       Upper Table Front (For 5-6mm, 550W)       1			Switch Actuator (For 850W~1250W)	2	
13       T6-5-10160       Magnet Catch (For 550W~650W)       2         Magnet Catch (For 850W~1250W)       4         14       T7-5-10240       Upper Table Front (For 5-6mm, 550W)       1         T7-5-10240S       Upper Table Front (For 5-6mm, 550W)       1	12	TK-035	Inter Lock Safety Switch (For 550W~650W)	1	
Magnet Catch (For 850W~1250W) 4  14 T7-5-10240 Upper Table Front (For 5-6mm, 550W) 1  T7-5-10240S Upper Table Front (For 5-6mm, 550W) 1			Inter Lock Safety Switch (For 850W~1250W)	2	
14 T7-5-10240 Upper Table Front (For 5-6mm, 550W) 1 T7-5-10240S Upper Table Front (For 5-6mm, 550W) 1	13	T6-5-10160	Magnet Catch (For 550W~650W)	2	
T7-5-10240S Upper Table Front (For 5-6mm, 550W) 1			Magnet Catch (For 850W~1250W)	4	
	14	T7-5-10240	Upper Table Front (For 5-6mm, 550W)	1	
(Stainless Steel Model)		T7-5-10240S	Upper Table Front (For 5-6mm, 550W)	1	
			(Stainless Steel Model)		

		(101117011)		
REF.	PART NO.	DESCRIPTION	Q'TY	REMARKS
	T7-5-10241	Upper Table Front (For 5-6mm, 650W)	1	_
	T7-5-10241S	Upper Table Front (For 5-6mm, 650W)	1	
		(Stainless Steel Model)		
	T7-5-10242	Upper Table Front (For 5-6mm, 850W)	1	
	T7-5-10242S	Upper Table Front (For 5-6mm, 850W)	1	
		(Stainless Steel Model)		
	T7-5-10243	Upper Table Front (For 5-6mm, 1050W)	1	
	T7-5-10243S	Upper Table Front (For 5-6mm, 1050W)	1	
		(Stainless Steel Model)		
	T7-5-10244	Upper Table Front (For 9mm, 550W)	1	
	T7-5-10244S	Upper Table Front (For 9mm, 550W)	1	
		(Stainless Steel Model)		
	T7-5-10245	Upper Table Front (For 9mm, 650W)	1	
	T7-5-10245S	Upper Table Front (For 9mm, 650W)	1	
		(Stainless Steel Model)		
	T7-5-10246	Upper Table Front (For 5-6mm, 1250W)	1	
	T7-5-10246S	Upper Table Front (For 5-6mm, 1250W)	1	
		(Stainless Steel Model)		
	T7-5-10249	Upper Table Front (For 9mm, 850W)	1	
	T7-5-10249S	Upper Table Front (For 9mm, 850W)	1	
		(Stainless Steel Model)		
15	T7-5-10291	Upper Table Rear (For 650W)	1	
	T7-5-10291S	Upper Table Rear (For 650W)	1	
		(Stainless Steel Model)		
	T7-5-10292	Upper Table Rear (For 1050W)	1	
	T7-5-10292S	Upper Table Rear (For 1050W)	1	
		(Stainless Steel Model)		
	T7-5-10294	<b>Upper Table Rear (For 650W)(OPTION)</b>	1	
		(For Photo Eye)		
	T7-5-10294S	<b>Upper Table Rear (For 650W)(OPTION)</b>	1	
		(For Photo Eye)(Stainless Steel Model)		
	T7-5-10295	Upper Table Rear (For 1250W)	1	
	T7-5-10295S	Upper Table Rear (For 1250W)	1	
		(Stainless Steel Model)		
16	THS0612N	THS, M6x12 (N)	2	
	THS0612S	THS, M6x12 (Stainless Steel Model)	2	

#### **5-1**

#### BODY GROUP (For TP-701P)

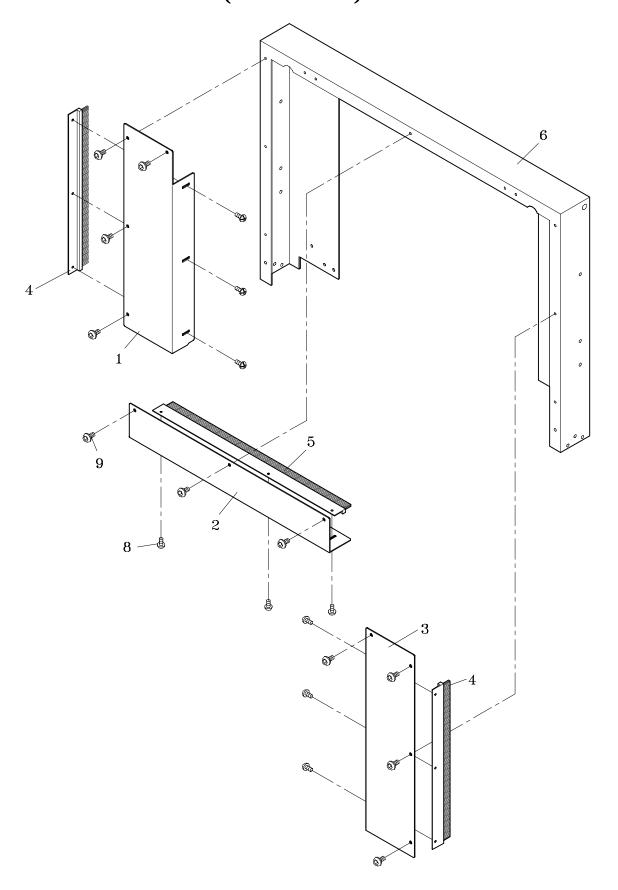
REF. NO.         PART NO.         DESCRIPTION         QTY         REMARKS           17         THS0508N THS, M5x8 (N) THS, M5x8 (Stainless Steel Model)         8           18         THS0616N THS, M6x16 (N) 6         6           19         FMS0510 FMS, M5x10 2         2           20         TMS0308 TMS, M3x8 4         4           21         CAP05 CAP, M5 2         2           22         HBS0520N HBS, M5x20 (N) 2         2           23         PW05 PW, M5 4         4           24         PW06A PW, M6 (A) (Stainless Steel Model) 10         10           25         SW05 SW, M5 4         4           26         SW06 SW, M6 (Stainless Steel Model) 16         16           SW06S SW, M6 (Stainless Steel Model) HN, M6         2
17       THS0508N       THS, M5x8 (N)       8         18       THS0616N       THS, M6x16 (N)       6         19       FMS0510       FMS, M5x10       2         20       TMS0308       TMS, M3x8       4         21       CAP05       CAP, M5       2         22       HBS0520N       HBS, M5x20 (N)       2         23       PW05       PW, M5       4         24       PW06A       PW, M6 (A)       10         PW06AS       PW, M6 (A) (Stainless Steel Model)       10         25       SW05       SW, M5       4         26       SW06       SW, M6       16         SW06S       SW, M6 (Stainless Steel Model)       16         27       HN06       HN, M6       2
THS0508S       THS, M5x8 (Stainless Steel Model)       8         THS0616N       THS, M6x16 (N)       6         THS0616S       THS, M6x16 (Stainless Steel Model)       6         19       FMS0510       FMS, M5x10       2         20       TMS0308       TMS, M3x8       4         21       CAP05       CAP, M5       2         22       HBS0520N       HBS, M5x20 (N)       2         23       PW05       PW, M5       4         24       PW06A       PW, M6 (A)       10         PW06AS       PW, M6 (A) (Stainless Steel Model)       10         25       SW05       SW, M5       4         26       SW06       SW, M6       16         SW06S       SW, M6 (Stainless Steel Model)       16         27       HN06       HN, M6       2
18       THS0616N       THS, M6x16 (N)       6         THS0616S       THS, M6x16 (Stainless Steel Model)       6         19       FMS0510       FMS, M5x10       2         20       TMS0308       TMS, M3x8       4         21       CAP05       CAP, M5       2         22       HBS0520N       HBS, M5x20 (N)       2         23       PW05       PW, M5       4         24       PW06A       PW, M6 (A)       10         PW06AS       PW, M6 (A) (Stainless Steel Model)       10         25       SW05       SW, M5       4         26       SW06       SW, M6       16         SW06S       SW, M6 (Stainless Steel Model)       16         27       HN06       HN, M6       2
THS0616S       THS, M6x16 (Stainless Steel Model)       6         19       FMS0510       FMS, M5x10       2         20       TMS0308       TMS, M3x8       4         21       CAP05       CAP, M5       2         22       HBS0520N       HBS, M5x20 (N)       2         23       PW05       PW, M5       4         24       PW06A       PW, M6 (A)       10         PW06AS       PW, M6 (A) (Stainless Steel Model)       10         25       SW05       SW, M5       4         26       SW06       SW, M6       16         SW06S       SW, M6 (Stainless Steel Model)       16         27       HN06       HN, M6       2
19       FMS0510       FMS, M5x10       2         20       TMS0308       TMS, M3x8       4         21       CAP05       CAP, M5       2         22       HBS0520N       HBS, M5x20 (N)       2         23       PW05       PW, M5       4         24       PW06A       PW, M6 (A)       10         PW06AS       PW, M6 (A) (Stainless Steel Model)       10         25       SW05       SW, M5       4         26       SW06       SW, M6       16         SW06S       SW, M6 (Stainless Steel Model)       16         27       HN06       HN, M6       2
20       TMS0308       TMS, M3x8       4         21       CAP05       CAP, M5       2         22       HBS0520N       HBS, M5x20 (N)       2         23       PW05       PW, M5       4         24       PW06A       PW, M6 (A)       10         PW06AS       PW, M6 (A) (Stainless Steel Model)       10         25       SW05       SW, M5       4         26       SW06       SW, M6       16         SW06S       SW, M6 (Stainless Steel Model)       16         27       HN06       HN, M6       2
21       CAP05       CAP, M5       2         22       HBS0520N       HBS, M5x20 (N)       2         23       PW05       PW, M5       4         24       PW06A       PW, M6 (A)       10         PW06AS       PW, M6 (A) (Stainless Steel Model)       10         25       SW05       SW, M5       4         26       SW06       SW, M6       16         SW06S       SW, M6 (Stainless Steel Model)       16         27       HN06       HN, M6       2
22       HBS0520N       HBS, M5x20 (N)       2         23       PW05       PW, M5       4         24       PW06A       PW, M6 (A)       10         PW06AS       PW, M6 (A) (Stainless Steel Model)       10         25       SW05       SW, M5       4         26       SW06       SW, M6       16         SW06S       SW, M6 (Stainless Steel Model)       16         27       HN06       HN, M6       2
23       PW05       PW, M5       4         24       PW06A       PW, M6 (A)       10         PW06AS       PW, M6 (A) (Stainless Steel Model)       10         25       SW05       SW, M5       4         26       SW06       SW, M6       16         SW06S       SW, M6 (Stainless Steel Model)       16         27       HN06       HN, M6       2
24       PW06A       PW, M6 (A)       10         PW06AS       PW, M6 (A) (Stainless Steel Model)       10         25       SW05       SW, M5       4         26       SW06       SW, M6       16         SW06S       SW, M6 (Stainless Steel Model)       16         27       HN06       HN, M6       2
PW06AS       PW, M6 (A) (Stainless Steel Model)       10         25       SW05       SW, M5       4         26       SW06       SW, M6       16         SW06S       SW, M6 (Stainless Steel Model)       16         27       HN06       HN, M6       2
25       SW05       SW, M5       4         26       SW06       SW, M6       16         SW06S       SW, M6 (Stainless Steel Model)       16         27       HN06       HN, M6       2
26       SW06       SW, M6       16         SW06S       SW, M6 (Stainless Steel Model)       16         27       HN06       HN, M6       2
SW06S         SW, M6 (Stainless Steel Model)         16           27         HN06         HN, M6         2
27 HN06 HN, M6 2
28   HN05   HN, M5   4
29 T7-5-10390 Colored Adhesive Stripes (For 550W) 1
T7-5-10391 Colored Adhesive Stripes (For 650W) 1
T7-5-10392 Colored Adhesive Stripes (For 850W) 1
T7-5-10393 Colored Adhesive Stripes (For 1050W) 1
T7-5-10394 Colored Adhesive Stripes (For 1250W) 1
30 FMS0615 FMS, M6x15 8
FMS, M6x15(For 850W/1050W) 10
FMS, M6x15(For 1250W) 12
FMS0615S FMS, M6x15(Stainless Steel Model) 8
FMS, M6x15(For 850W/1050W) 10
(Stainless Steel Model)
FMS, M6x15(For 1250W) (Stainless 12
Steel Model)
31 T7-5-10410 Label (Reel Brake Release) 1
32 T5-1-12370 Fan 1
33 T7-5-10430 Bracket 1
34 PMS0412 PMS, M4x12 2
35 SW04 SW, M4 6
36 HN04 HN, M4 2
37 HBS0510N HBS, M5x10 (N) 2

		(101117011)		
REF. NO.	PART NO.	DESCRIPTION	Q'TY	REMARKS
38	T7-5-10480	Upper Table Front (For 5-6mm, 850W)	1	
	T7-5-10480S	Upper Table Front (For 5-6mm, 850W)	1	
		(Stainless Steel Model)		
	T7-5-10481	Upper Table Front (For 9mm, 850W)	1	
	T7-5-10481S	Upper Table Front (For 9mm, 850W)	1	
		(Stainless Steel Model)		
	T7-5-10482	Upper Table Front (For 5-6mm, 1050W)	1	
	T7-5-10482S	Upper Table Front (For 5-6mm, 1050W)	1	
		(Stainless Steel Model)		
	T7-5-10483	Upper Table Front (For 9mm, 1050W)	1	
	T7-5-10483S	Upper Table Front (For 9mm, 1050W)	1	
		(Stainless Steel Model)		
	T7-5-10484	Upper Table Front (For 5~6mm, 1250W)	1	
	T7-5-10484S	Upper Table Front (For 5~6mm, 1250W)	1	
		(Stainless Steel Model)		
	T7-5-10486	Upper Table Front (For 9mm, 1250W)	1	
	T7-5-10486S	Upper Table Front (For 9mm, 1250W)	1	
		(Stainless Steel Model)		
39	T7-5-10510	Upper Rear (For 850W)	1	
	T7-5-10510S	Upper Rear (For 850W)	1	
		(Stainless Steel Model)		
	T7-5-10511	Upper Rear (For 1050W)	1	
	T7-5-10511S	Upper Rear (For 1050W)	1	
		(Stainless Steel Model)		
	T7-5-10512	Upper Rear (850W)(OPTION)	1	
	FF 7 107100	(For Photo Eye)		
	T7-5-10512S	Upper Rear (850W)(OPTION)	1	
	TT 5 10510	(For Photo Eye)(Stainless Steel Model)		
	T7-5-10513	Upper Rear (1050W) (OPTION)	1	
	T7 5 105120	(For Photo Eye)	1	
	T7-5-10513S	Upper Rear (1050W) (OPTION)	1	
	T7 5 10514	(For Photo Eye)(Stainless Steel Model)	1	
	T7-5-10514	Upper Rear (For 1250W)	1	
	T7-5-10514S	Upper Rear (For 1250W)	1	
		(Stainless Steel Model)		

		(101117011)		17 6 10001
REF. NO.	PART NO.	DESCRIPTION	Q'TY	REMARKS
	T7-5-10515	Upper Rear (1250W) (OPTION)	1	
		(For Photo Eye)		
	T7-5-10515S	Upper Rear (1250W) (OPTION)	1	
		(For Photo Eye)(Stainless Steel Model)		
40	T6-5-11120	Table Roller	12	
41	T6-5-11130	Table Roller Shaft	12	
42	T7-5-10220	Upper Table Support (For 1250W)	1	
43	ER07	Snap Ring, E-7	24	
	ER07S	Snap Ring, E-7 (Stainless Steel Model)	24	
44	T7-5-10540	Upper Table, Front Set (For 5-6mm, 850W)	1	
	T7-5-10540S	Upper Table, Front Set (For 5-6mm, 850W)	1	
		(Stainless Steel Model)		
	T7-5-10541	Upper Table, Front Set (For 9mm, 850W)	1	
	T7-5-10541S	Upper Table, Front Set (For 9mm, 850W)	1	
		(Stainless Steel Model)		
	T7-5-10542	Upper Table, Front Set (For 5-6mm, 1050W)	1	
	T7-5-10542S	Upper Table, Front Set (For 5-6mm, 1050W)	1	
		(Stainless Steel Model)		
	T7-5-10543	Upper Table, Front Set (For 9mm, 1050W)	1	
	T7-5-10543S	Upper Table, Front Set (For 9mm, 1050W)	1	
		(Stainless Steel Model)		
	T7-5-10544	Upper Table, Front Set (For 5-6mm, 1250W)	1	
	T7-5-10544S	Upper Table, Front Set (For 5-6mm, 1250W)	1	
		(Stainless Steel Model)		
	T7-5-10545	Upper Table, Front Set (For 9mm, 1250W)	1	
	T7-5-10545S	Upper Table, Front Set (For 9mm, 1250W)	1	
		(Stainless Steel Model)		
45	T7-5-10560	Upper Table, Rear Set (For 850W)	1	
	T7-5-10560S	Upper Table, Rear Set (For 850W)	1	
		(Stainless Steel Model)		
	T7-5-10561	Upper Table, Rear Set (For 1050W)	1	
	T7-5-10561S	Upper Table, Rear Set (For 1050W)	1	
		(Stainless Steel Model)		
	T7-5-10562	Upper Table, Rear Set (For 1250W)	1	
	T7-5-10562S	Upper Table, Rear Set (For 1250W)	1	
		(Stainless Steel Model)		

		(FOI 11-7011)		17-3-10004
REF.	PART NO.	DESCRIPTION	Q'TY	REMARKS
	T7-5-10564	Upper Table, Rear Set (For 850W)	1	
		(OPTION)(For Photo Eye)		
	T7-5-10564S	Upper Table, Rear Set (For 850W)	1	
		(OPTION)(For Photo Eye)		
		(Stainless Steel Model)		
	T7-5-10565	Upper Table, Rear Set (For 1050W)	1	
		(OPTION)(For Photo Eye)		
	T7-5-10565S	Upper Table, Rear Set (For 1050W)	1	
		(OPTION)(For Photo Eye)		
		(Stainless Steel Model)		
	T7-5-10566	Upper Table, Rear Set (For 1250W)	1	
		(OPTION)(For Photo Eye)		
	T7-5-10566S	Upper Table, Rear Set (For 1250W)	1	
		(OPTION)(For Photo Eye)		
		(Stainless Steel Model)		
46	HBS0616N	HBS, M6x16 (N)	8	
	HBS0616S	HBS, M6x16 (Stainless Steel Model)	8	
47	PW16	PW, M16 (OPTION)	2	
	PW16S	PW, M16 (OPTION)(Stainless Steel Model)		
48	SW16	SW, M16	4	
	SW16S	SW, M16 (Stainless Steel Model)	4	
57	PW04	PW, M4	4	
58	HBS0410N	HBS, M4x10 (N)	4	
61	PW06C	PW, M6 (C)	2	

## 5-2 FRONT ARCH COVER ASS'Y T7-5-11000 (For TP-701)



### 5-2 FRONT ARCH COVER ASS'Y T7-5-11000 (For TP-701)

REF.	PART NO.	DESCRIPTION	Q'TY	REMARKS
NO. 1	T7-5-11110	Arch Cover LH (For 300H)	1	
1	T7-5-11110S	Arch Cover LH (For 300H)(Stainless	$\begin{bmatrix} 1 \\ 1 \end{bmatrix}$	
	17 3 111105	Steel Model)	1	
	T7-5-11111	Arch Cover LH (For 400H)	1	
	T7-5-11111S	Arch Cover LH (For 400H)(Stainless	$\begin{bmatrix} 1 \\ 1 \end{bmatrix}$	
		Steel Model)		
	T7-5-11112	Arch Cover LH (For 500H)	$\begin{vmatrix} 1 \end{vmatrix}$	
	T7-5-11112S	Arch Cover LH (For 500H)(Stainless	$\frac{1}{1}$	
		Steel Model)		
	T7-5-11113	Arch Cover LH (For 600H)	1	
	T7-5-11113S	Arch Cover LH (For 600H)(Stainless	1	
		Steel Model)		
	T7-5-11114	Arch Cover LH (For 800H)	1	
	T7-5-11114S	Arch Cover LH (For 800H)(Stainless	1	
		Steel Model)		
	T7-5-11115	Arch Cover LH (For 1000H)	1	
	T7-5-11115S	Arch Cover LH (For 1000H)(Stainless	1	
		Steel Model)		
2	T7-5-11120	Arch Cover (Upper, For 550W)	1	
	T7-5-11120S	Arch Cover (Upper, For 550W)	1	
		(Stainless Steel Model)		
	T7-5-11121	Arch Cover (Upper, For 650W)	1	
	T7-5-11121S	Arch Cover (Upper, For 650W)	1	
		(Stainless Steel Model)		
	T7-5-11122	Arch Cover (Upper, For 850W)	1	
	T7-5-11122S	Arch Cover (Upper, For 850W)	1	
		(Stainless Steel Model)		
	T7-5-11123	Arch Cover (Upper, For 1050W)	1	
	T7-5-11123S	Arch Cover (Upper, For 1050W)	1	
		(Stainless Steel Model)		
	T7-5-11124	Arch Cover (Upper, For 300Hx550W)	1	
	T7-5-11124S	Arch Cover (Upper, For 300Hx550W)	1	
		(Stainless Steel Model)		
	T7-5-11125	Arch Cover (Upper, For 300Hx650W)	1	
	T7-5-11125S	Arch Cover (Upper, For 300Hx650W)	1	
		(Stainless Steel Model)		

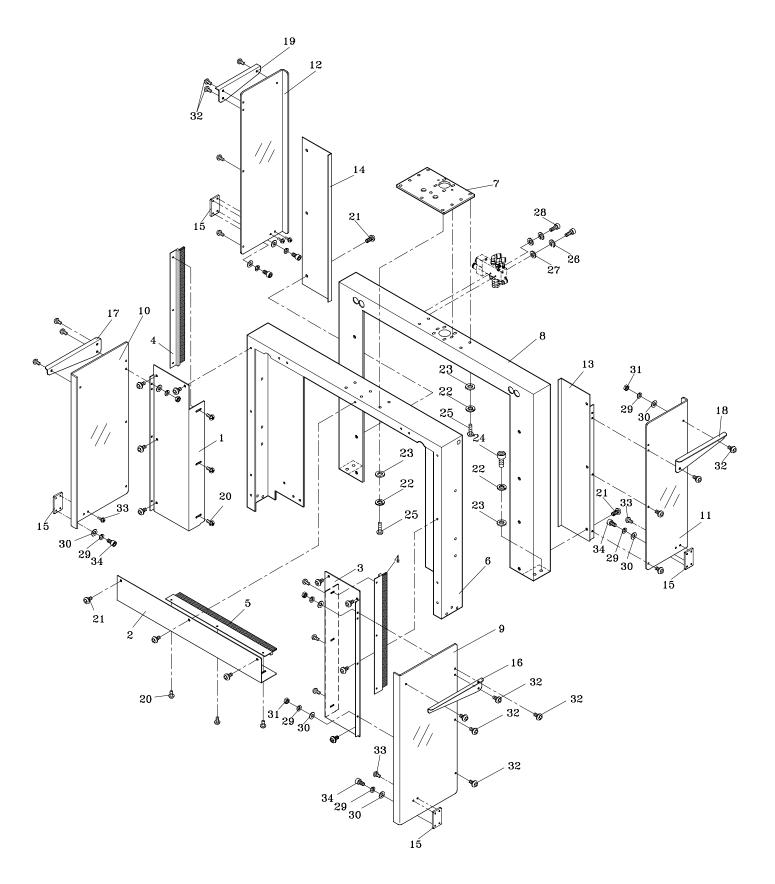
## 5-2 FRONT ARCH COVER ASS'Y T7-5-11000 (For TP-701)

REF.	PART NO.	DESCRIPTION	Q'TY	REMARKS
NO.	T7 5 11106	Arch Cover (Harrier For 20011/950W)	1	
	T7-5-11126 T7-5-11126S	Arch Cover (Upper, For 300Hx850W)	$\begin{bmatrix} 1 \\ 1 \end{bmatrix}$	
	17-3-111208	Arch Cover (Upper, For 300Hx850W)	1	
	T7-5-11127	(Stainless Steel Model)	$\begin{vmatrix} & & 1 & 1 \end{vmatrix}$	
	T7-5-11127	Arch Cover (Upper, For 300Hx1050W) Arch Cover (Upper, For 300Hx1050W)		
	17-3-111273	(Stainless Steel Model)		
	T7-5-11128	Arch Cover (Upper, For 1250W)	1	
	T7-5-11128S	Arch Cover (Upper, For 1250W)  Arch Cover (Upper, For 1250W)	$\begin{bmatrix} 1 \\ 1 \end{bmatrix}$	
	17-3-111203	(Stainless Steel Model)	1	
	T7-5-11129	Arch Cover (Upper, For 1650W)	1	
	T7-5-11129S	Arch Cover (Upper, For 1650W)	$\begin{bmatrix} 1 \\ 1 \end{bmatrix}$	
	17-3-111273	(Stainless Steel Model)	1	
3	T7-5-11130	Arch Cover RH (For 300H)	1	
3	T7-5-11130S	Arch Cover RH (For 300H)	$\begin{bmatrix} 1 \\ 1 \end{bmatrix}$	
	17-3-111303	(Stainless Steel Model)	1	
	T7-5-11131	Arch Cover RH (For 400H)	1	
	T7-5-11131S	Arch Cover RH (For 400H)	1	
	173111313	(Stainless Steel Model)	1	
	T7-5-11132	Arch Cover RH (For 500H)	1	
	T7-5-11132S	Arch Cover RH (For 500H)	1	
	17 3 111320	(Stainless Steel Model)		
	T7-5-11133	Arch Cover RH (For 600H)	1	
	T7-5-11133S	Arch Cover RH (For 600H)	1	
	1, 6 111662	(Stainless Steel Model)		
	T7-5-11134	Arch Cover RH (For 800H)	1	
	T7-5-11134S	Arch Cover RH (For 800H)	1	
		(Stainless Steel Model)		
	T7-5-11135	Arch Cover RH (For 1000H)	1	
	T7-5-11135S	Arch Cover RH (For 1000H)	1	
		(Stainless Steel Model)		
4	T7-5-11140	Brush (Side, For 300H)	2	
	T7-5-11141	Brush (Side, For 400H)	2	
	T7-5-11142	Brush (Side, For 500H)	2	
	T7-5-11143	Brush (Side, For 600H)	2	
	T7-5-11144	Brush (Side, For 800H)	2	
	T7-5-11145	Brush (Side, For 1000H)	2	

### 5-2 FRONT ARCH COVER ASS'Y T7-5-11000 (For TP-701)

(FOI 11-701)				
REF.	PART NO.	DESCRIPTION	Q'TY	REMARKS
5	T7-5-11150	Brush (Upper, For 550W)	1	
	T7-5-11151	Brush (Upper, For 650W)	1	
	T7-5-11152	Brush (Upper, For 850W)	1	
	T7-5-11153	Brush (Upper, For 1050W)	1	
	T7-5-11154	Brush (Upper, For 1250W)	2	
	T7-5-11155	Brush (Upper, For 1650W)	2	
6	T7-5-10610	Arch	1	
	T7-5-10610S	Arch (Stainless Steel Model)	1	
8	TTP0412BN	TTP, M4x12 (B)(N)	9	
	TTP0412BS	TTP, M4x12 (B)(Stainless Steel Model)	9	
9	THS0508N	THS, M5x8 (N)	11	
	THS0508S	THS, M5x8 (Stainless Steel Model)	11	

# 5-3 FRONT ARCH COVER ASS'Y T7-5-11030 (For TP-701P)



### 5-3 FRONT ARCH COVER ASS'Y T7-5-11030 (For TP-701P)

		, , , , , , , , , , , , , , , , , , ,	1	
REF.	PART NO.	DESCRIPTION	Q'TY	REMARKS
1	T7-5-11260	Arch Cover LH (For 500H)	1	
	T7-5-11260S	Arch Cover LH (For 500H)	1	
		(Stainless Steel Model)		
	T7-5-11261	Arch Cover LH (For 600H)	1	
	T7-5-11261S	Arch Cover LH (For 600H)	1	
		(Stainless Steel Model)		
	T7-5-11262	Arch Cover LH (For 800H)	1	
	T7-5-11262S	Arch Cover LH (For 800H)	1	
		(Stainless Steel Model)		
2	T7-5-11121	Arch Cover (Upper, For 650W)	1	
	T7-5-11121S	Arch Cover (Upper, For 650W)	1	
		(Stainless Steel Model)		
	T7-5-11122	Arch Cover (Upper, For 850W)	1	
	T7-5-11122S	Arch Cover (Upper, For 850W)	1	
		(Stainless Steel Model)		
	T7-5-11123	Arch Cover (Upper, For 1050W)	1	
	T7-5-11123S	Arch Cover (Upper, For 1050W)	1	
		(Stainless Steel Model)		
	T7-5-11128	Arch Cover (Upper, For 1250W)	1	
	T7-5-11128S	Arch Cover (Upper, For 1250W)	1	
		(Stainless Steel Model)		
3	T7-5-11250	Arch Cover RH (For 500H)	1	
	T7-5-11250S	Arch Cover RH (For 500H)	1	
		(Stainless Steel Model)		
	T7-5-11251	Arch Cover RH (For 600H)	1	
	T7-5-11251S	Arch Cover RH (For 600H)	1	
		(Stainless Steel Model)		
	T7-5-11252	Arch Cover RH (For 800H)	1	
	T7-5-11252S	Arch Cover RH (For 800H)	1	
		(Stainless Steel Model)		
4	T7-5-11142	Brush (Side, For 500H)	2	
	T7-5-11143	Brush (Side, For 600H)	2	
	T7-5-11144	Brush (Side, For 800H)	2	
5	T7-5-11151	Brush (Upper, For 650W)	1	
	T7-5-11152	Brush (Upper, For 850W)	1	
	T7-5-11153	Brush (Upper, For 1050W)	1	
	T7-5-11154	Brush (Upper, For 1250W)	2	

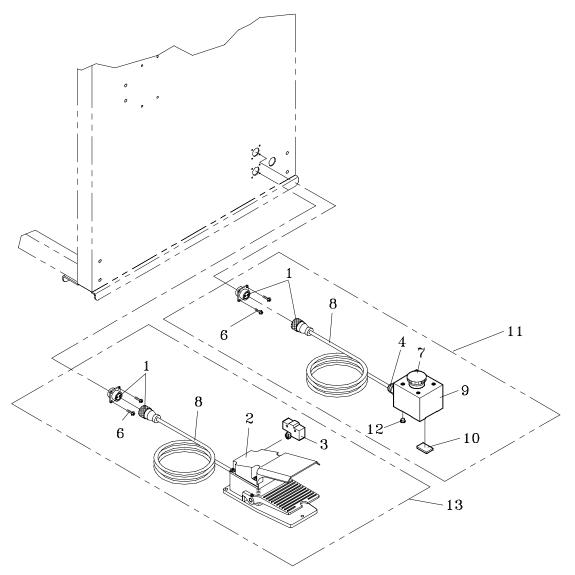
### 5-3 RONT ARCH COVER ASS'Y T7-5-11030 (For TP-701P)

REF.	PART NO.	DESCRIPTION	Q'TY	REMARKS
NO.	FART NO.	DESCRIPTION	QII	KEWAKKS
6	T7-5-10610	Arch	1	
	T7-5-10610S	Arch (Stainless Steel Model)	1	
7	T7-5-11160	Cylinder Base Reinforcement	1	
	T7-5-11160S	Cylinder Base Reinforcement	1	
		(Stainless Steel Model)		
8	T7-5-11170	Cylinder Base	1	
	T7-5-11170S	Cylinder Base (Stainless Steel Model)	1	
9	T7-5-11210	Safety Mask, Front Right	1	
10	T7-5-11220	Safety Mask, Front Left	1	
11	T7-5-11230	Safety Mask, Rear Right	1	
12	T7-5-11240	Safety Mask, Rear Left	1	
13	T7-5-11270	RH Cylinder Base Cover (For 500H)	1	
	T7-5-11270S	RH Cylinder Base Cover (For 500H)	1	
		(Stainless Steel Model)		
	T7-5-11271	RH Cylinder Base Cover (For 600H)	1	
	T7-5-11271S	RH Cylinder Base Cover (For 600H)	1	
		(Stainless Steel Model)		
	T7-5-11272	RH Cylinder Base Cover (For 800H)	1	
	T7-5-11272S	RH Cylinder Base Cover (For 800H)	1	
		(Stainless Steel Model)		
14	T7-5-11280	LH Cylinder Base Cover (For 500H)	1	
	T7-5-11280S	LH Cylinder Base Cover (For 500H)	1	
		(Stainless Steel Model)		
	T7-5-11281	LH Cylinder Base Cover (For 600H)	1	
	T7-5-11281S	LH Cylinder Base Cover (For 600H)	1	
		(Stainless Steel Model)		
	T7-5-11282	LH Cylinder Base Cover (For 800H)	1	
	T7-5-11282S	LH Cylinder Base Cover (For 800H)	1	
		(Stainless Steel Model)		
15	T7-5-11290	Support	1	
	T7-5-11290S	Support (Stainless Steel Model)	1	
16	T7-5-11300	Safety Mask, Front Right Piller	1	
	T7-5-11300S	Safety Mask, Front Right Piller	1	
		(Stainless Steel Model)		

### 5-3 RONT ARCH COVER ASS'Y T7-5-11030 (For TP-701P)

REF.				
NO.	PART NO.	DESCRIPTION	Q'TY	REMARKS
17	T7-5-11310	Safety Mask, Front Left Piller	1	
	T7-5-11310S	Safety Mask, Front Left Piller	1	
		(Stainless Steel Model)		
18	T7-5-11320	Safety Mask, Rear Right Piller	1	
	T7-5-11320S	Safety Mask, Rear Right Piller	1	
		(Stainless Steel Model)		
19	T7-5-11330	Safety Mask, Rear Left Piller	1	
	T7-5-11330S	Safety Mask, Rear Left Piller	1	
		(Stainless Steel Model)		
20	TTP0412BN	TTP, M4x12 (B)(N)	9	
	TTP0412BS	TTP, M4x12 (B)(Stainless Steel Model)	9	
21	THS0508N	THS, M5x8 (N)	17	
	THS0508S	THS, M5x8 (Stainless Steel Model)	17	
22	SW06	SW, M6	10	
23	PW06A	PW, M6 (A)	10	
24	HBS0612N	HBS, M6x12 (N)	4	
	HBS0612S	HBS, M6x12 (Stainless Steel Model)	4	
25	THS0612N	THS, M6x12 (N)	10	
26	SW04	SW, M4	2	
27	PW04	PW, M4	2	
28	HBS0435N	HBS, M4x35 (N)	2	
29	SW05	SW, M5	28	
30	PW05	PW, M5	28	
31	HN05	HN, M5	20	
32	THS0516N	THS, M5x16 (N)	20	
33	THS0510N	THS, M5x10 (N)	8	
34	HBS0512N	HBS, M5x12 (N)	8	

#### **START SWITCH T7-5-20000 5-4**

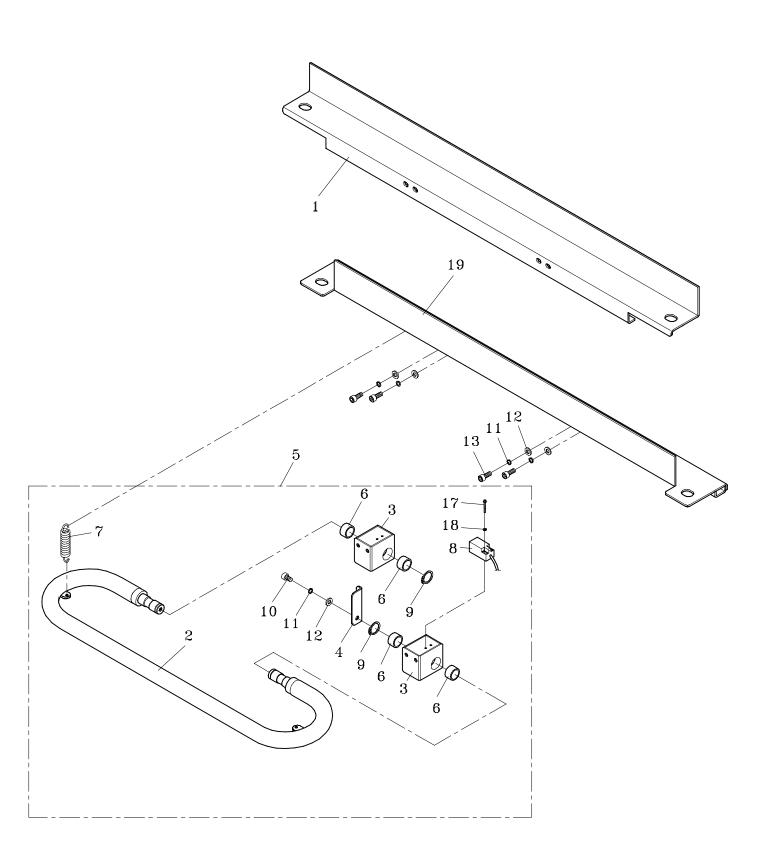


REF.	PART NO.	DESCRIPTION	Q'TY	REMARKS
1	T6-6-10350	Connector (Foot Switch)	2	
2	T6-6-10421	Foot Selector Switch	1	
3	T7-5-20130	Micro Switch	1	
4	T6-6-10340	Grommet (PG 13.5)	1	
6	TMS0308	TMS, M3x8	8	
	TMS0308S	TMS, M3x8 (Stainless Steel Model)	8	
7	T6-6-30008	Start Switch (OPTION)	1	
8	T7-5-20180	Power Cord	2	
9	T7-5-20190	Box (OPTION)	1	
10	T7-5-20200	Magnet (OPTION)	2	
11	T7-6-40000	Movable Control Box (OPTION)	1	
12	T7-5-20210	Grommet	4	
13	T7-6-40001	Pedal Control Set	1	

#### FOOT BAR (OPTION)

**5-5** 

#### T7-5-30000



5-5 FOOT BAR (OPTION) T7-5-30000

5-5		FOOT BAR (OPTION)		17-5-30000
REF.	PART NO.	DESCRIPTION	Q'TY	REMARKS
	T7-5-30000	Foot Bar (OPTION)(For 550W)	1	
	T7-5-30001	Foot Bar (OPTION)(For 650W)	1	
	T7-5-30002	Foot Bar (OPTION)(For 850W)	1	
	T7-5-30003	Foot Bar (OPTION)(For 1050W)	1	
	T7-5-30004	Foot Bar (OPTION)(For 1250W)	1	
	T7-5-30005	Foot Bar (OPTION)(For 1650W)	1	
1	T7-5-30110	Support (Rear) (For 550W)	1	
	T7-5-30110S	Support (Rear) (For 550W)	1	
		(Stainless Steel Model)		
	T7-5-30111	Support (Rear) (For 650W)	1	
	T7-5-30111S	Support (Rear) (For 650W)	1	
		(Stainless Steel Model)		
	T7-5-30112	Support (Rear) (For 850W)	1	
	T7-5-30112S	Support (Rear) (For 850W)	1	
		(Stainless Steel Model)		
	T7-5-30113	Support (Rear) (For 1050W)	1	
	T7-5-30113S	Support (Rear) (For 1050W)	1	
		(Stainless Steel Model)		
	T7-5-30114	Support (Rear) (For 1250W)	1	
	T7-5-30114S	Support (Rear) (For 1250W)	1	
		(Stainless Steel Model)		
	T7-5-30115	Support (Rear) (For 1650W)	1	
	T7-5-30115S	Support (Rear) (For 1650W)	1	
		(Stainless Steel Model)		
2	T7-5-30120	Foot Pedal (For 550W/650W)	1	
	T7-5-30121	Foot Pedal (For 850W~1650W)	1	
3	T7-5-30131	Block	2	
4	T7-5-30141	Sensor Plate	1	
5	T7-5-30250	Foot Bar Ass'y (For 550W/650W)	1	
	T7-5-30251	Foot Bar Ass'y (For 850W/1050W)	1	
6	H55-022	Bushing	4	
7	TB-114	Return Spring	1	
8	T7-5-30180	Proximity Sensor	1	
9	SR16	Stop Ring, S-16	2	
10	HBS0610N	HBS, M6x10 (N)	1	
11	SW06	SW, M6	5	
12	PW06A	PW, M6 (A)	5	
13	HBS0616N	HBS, M6x16 (N)	4	

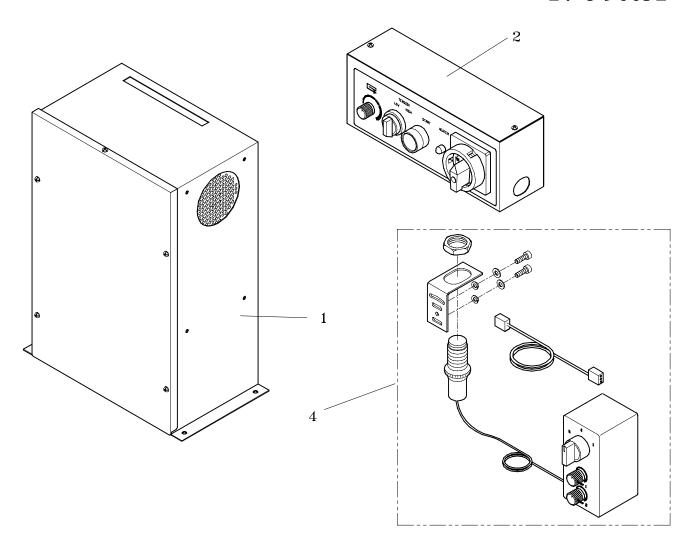
_	_
	_
_ 7	)

#### FOOT BAR (OPTION)

#### **T7-5-30000**

<u>J-J</u>		FOOT BAR (OF HOW)		17-3-30000
REF. NO.	PART NO.	DESCRIPTION	Q'TY	REMARKS
17	PMS0315	PMS, M3x15	2	
18	SW05	SW, M5	2	
19	T7-5-30190	Support (Front) (For 550W)	1	
	T7-5-30190S	Support (Front) (For 550W)	1	
		(Stainless Steel Model)		
	T7-5-30191	Support (Front) (For 650W)	1	
	T7-5-30191S	Support (Front) (For 650W)	1	
		(Stainless Steel Model)		
	T7-5-30192	Support (Front) (For 850W)	1	
	T7-5-30192S	Support (Front) (For 850W)	1	
		(Stainless Steel Model)		
	T7-5-30193	Support (Front) (For 1050W)	1	
	T7-5-30193S	Support (Front) (For 1050W)	1	
		(Stainless Steel Model)		
	T7-5-30194	Support (Front) (For 1250W)	1	
	T7-5-30194S	Support (Front) (For 1250W)	1	
		(Stainless Steel Model)		
	T7-5-30195	Support (Front) (For 1650W)	1	
	T7-5-30195S	Support (Front) (For 1650W)	1	
		(Stainless Steel Model)		
	<u> </u>	I .	1	

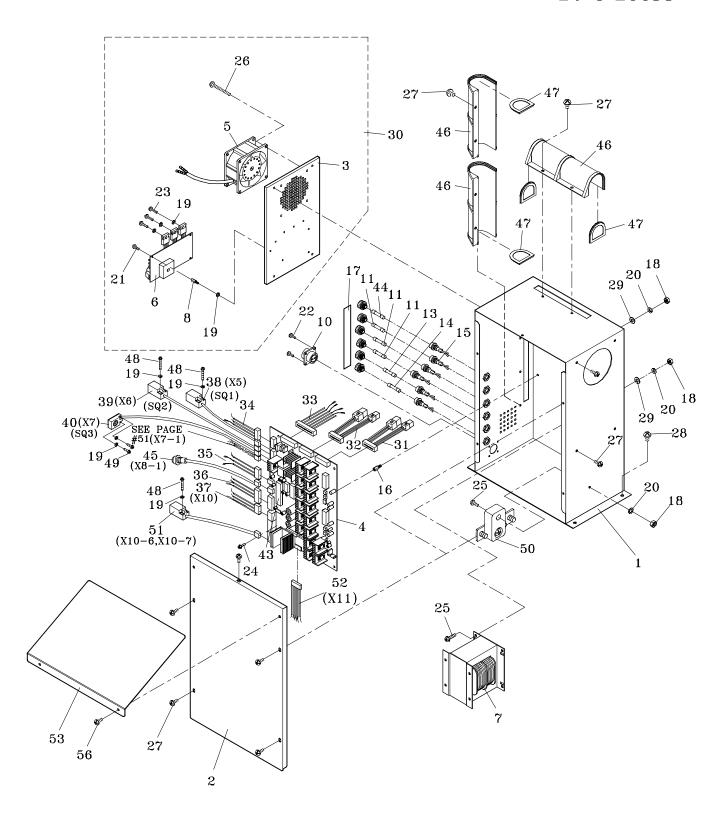
### 6 ELECTRIC CONTROL UNIT T7-6-90030 T7-6-90031



REF.	PART NO.	DESCRIPTION	Q'TY	REMARKS
	T7-6-90030	Electric Control Unit (For TP-701)	1	
	T7-6-90031	Electric Control Unit (For TP-701P)	1	
1	T7-6-10030	Control Group (For TP-701, 110V)	1	SEE PAGE 47
	T7-6-10031	Control Group (For TP-701, 220V)	1	SEE PAGE 47
	T7-6-10032	Control Group (For TP-701P, 110V)	1	SEE PAGE 47
	T7-6-10033	Control Group (For TP-701P, 220V)	1	SEE PAGE 47
2	Т7-6-20000	Electric Group	1	SEE PAGE 49
4	T7-6-31000	Photo Eye Ass'y (OPTION)	1	SEE PAGE 51

#### 6-1 CONTROL GROUP

T7-6-10030 T7-6-10031 T7-6-10032 T7-6-10033



#### 6-1 CONTROL GROUP

T7-6-10030 T7-6-10031

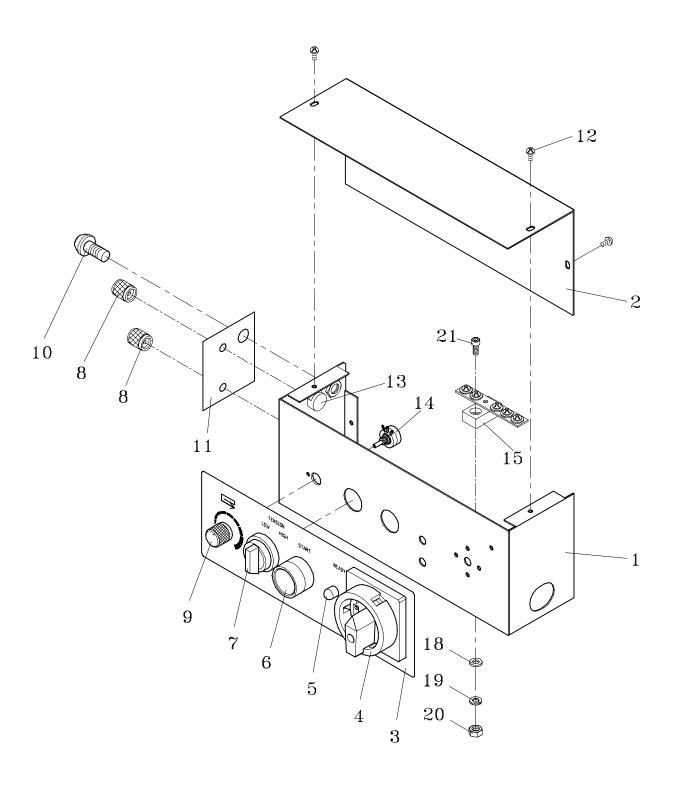
				17 0 10051
REF. NO.	PART NO.	DESCRIPTION	Q'TY	REMARKS
	T7-6-10030	Control Group (For TP-701, 110V)	1	
	T7-6-10031	Control Group (For TP-701, 220V)	1	
	T7-6-10032	Control Group (For TP-701P, 110V)	1	
	T7-6-10033	Control Group (For TP-701P, 220V)	1	
1	T7-6-10110	Control Box	1	
2	T7-6-10120	Cover	1	
3	T7-6-10130	Radiator	1	
4	T7-6-10140	P. C. Board (For TP-701)	1	
	T7-6-10141	P. C. Board (For TP-701P)	1	
5	T5-1-12370	Fan	1	
6	T7-6-10160	Auto Voltage Regulator	1	
7	T7-6-10170	Transformer (For 220V/230V/240V)	1	
	T7-6-10171	Transformer (For 110V)	1	
8	T7-6-10180	Bolt	4	
10	T6-6-30022	Connector (Power)	1	
11	T6-6-30133	Fuse (10A)	3	
13	T6-6-30033	Fuse (110V/5A)	1	
	T6-6-30032	Fuse (220V/230V/240V/3A)	1	
14	T6-6-30036	Fuse (1A)	1	
15	T5-4-10160	Fuse Holder	6	
16	T7-6-10260	Bolt	4	
17	T7-6-10270	Panel	1	
18	HN04	HN, M4	9	
19	SW03	SW, M3	13	
	SW03	SW, M3 (OPTION)	2	
20	SW04	SW, M4	9	
21	PMS0305	PMS, M3x5	4	
22	TMS0308	TMS, M3x8	4	
23	PMS0312	PMS, M3x12	3	
24	PMS0306	PMS, M3x6	5	
25	TMS0412	TMS, M4x12	5	
26	PMS0408	PMS, M4x8	4	
27	TMS0408	TMS, M4x8	15	
28	TMS0508	TMS, M5x8	4	
29	PW04	PW, M4	4	
30	T7-6-10400	Auto Voltage Regulator Ass'y	1	

#### 6-1 CONTROL GROUP

T7-6-10030 T7-6-10031

				17 0 10051
REF. NO.	PART NO.	DESCRIPTION	Q'TY	REMARKS
31	T7-6-10410	Wire Ass'y X1 (For Motor M1)	1	
32	T7-6-10420	Wire Ass'y X2 (For Motor M2)	1	
33	T7-6-10430	Wire Ass'y X3 (For Motor M3,M4,M5/	1	
		M1 Magnet Brake/Reel Magnet Brake)		
34	T7-6-10440	Wire Ass'y X4 (For Heater/Fan)	1	
35	T7-6-10450	Wire Ass'y X8 (For Safety Switch/Foot	1	
		Switch/Micro Switch SQ4,SQ5)		
36	T7-6-10460	Wire Ass'y X9 (For Electric Group)	1	
37	T7-6-10470	Wire Ass'y X10 (For Jog Switch/Weld Cooling	1	
		Timer/HeaterTemperatureAdjustment)		
38	T7-1-10680	Proximity Sensor (X5)(SQ1)	1	SEE PAGE 2
39	T7-1-10730	Proximity Sensor (X6)(SQ2)	1	SEE PAGE 2
40	T7-1-10750	Proximity Sensor (X7)(SQ3)	1	SEE PAGE 2
43	T7-6-10530	CPU (For TP-701)	1	
	T7-6-10531	CPU (For TP-701P)	1	
44	T6-6-40007	Fuse (15A)	1	
45	T7-6-10550	Wire Ass'y X8-1 (For Reel Break Release)	1	
46	T7-6-10560	Anti-Dust Mask	3	
47	T7-6-10570	End Plate	4	
48	PMS0320	PMS, M3x20	4	
	PMS0320	PMS, M3x20 (OPTION)	2	
49	PMS0310	PMS, M3x10	2	
50	T6-6-30200	Earth Plate (3P)	1	
51	T7-6-10790	Proximity Sensor (X10-6, X10-7)	2	SEE PAGE 2, 23
		(SQ6, SQ7) (OPTION)		
52	T7-6-10476	Wire Ass'y X11 (For transformer)	1	
53	T7-6-10520	Cover (Stainless Steel Model)	1	
<b>-</b> C	TIME 0 400 C	TIME N/A 0 (C) 1 1 C( 1 N/L 1 1)	2	
56	TMS0408S	TMS, M4x8 (Stainless Steel Model)	2	

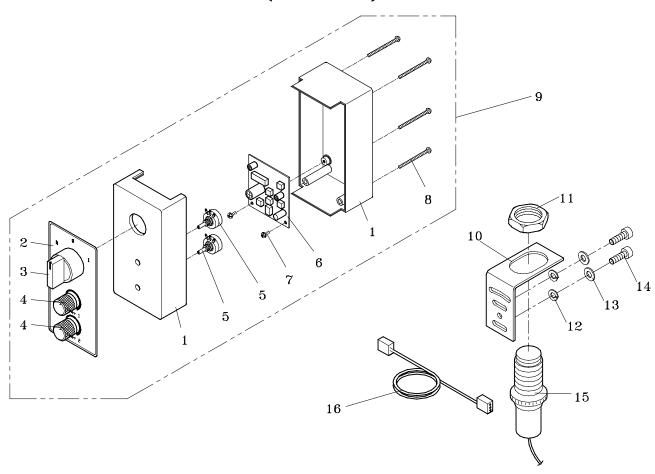
**T7-6-20000** 



6-2	<b>ELECTRIC</b>	GROUP	T7-6-20000
V <b>=</b>		OILOOI	

0-2		ELECTRIC GROUI		17-0-20000
REF.	PART NO.	DESCRIPTION	Q'TY	REMARKS
1	T7-6-20111	Box	1	
2	T7-6-20120	Cover	1	
3	T7-6-20130	Panel	1	
4	TK-001	Main Power Switch	1	
5	T5-4-10260	Ready Lamp	1	
6	T6-6-10301	Strat Switch	1	
7	T6-6-40016	Selector Switch (High-Low)	1	
8	T5-4-10221	Knob (Hole § 3.2)	2	
9	T5-4-10222	Knob (Hole § 6.0)	1	
10	T5-4-10210	Jog Switch	1	
11	T7-6-20210	Panel	1	
12	TMS0408	TMS, M4x8	1	
13	T5-4-10231	Variable Resistor (5K) ( § 3.2)	2	
14	T5-4-10232	Variable Resistor (5K) ( § 6.0)	1	
15	T5-4-10310	Earth Plate (5P)	1	
18	PW05	PW, M5	1	
19	SW05	SW, M5	1	
20	HN05	HN, M5	1	
21	HBS0516N	HBS, M5x16 (N)	1	

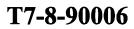
# 6-3 PHOTO EYE ASS'Y T7-6-31000 (OPTION)

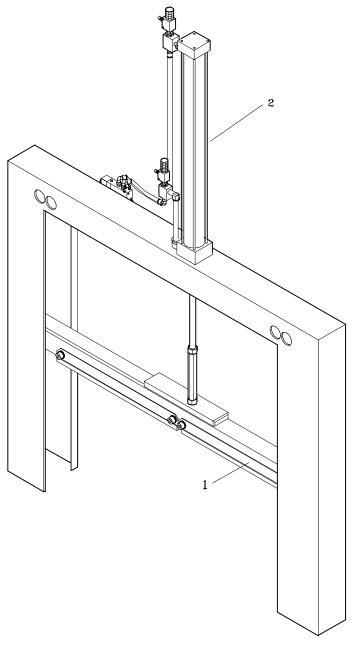


REF.	PART NO.	DESCRIPTION	Q'TY	REMARKS
	T7 ( 20110	D	1	0000
1	T7-6-30110	Box	1	0000
2	T7-6-30120	Panel	1	
3	T6-6-10570	Selector Switch (Strap/Box)	1	
4	T5-4-10221	Knob	2	
5	T5-4-10231	Variable Resistor (5K)	2	
6	T7-6-30160	P.C.Board	1	
7	PMS0305	PMS, M3x5	2	
8	PMS0340	PMS, M3x40	4	
9	T7-6-30000	Timer Box (OPTION)	1	
10	T7-1-20230	Bracket (OPTION)	1	
11	T7-5-42660	Nut	1	
12	SW04	SW, M4	2	
13	PW04	PW, M4 (OPTION)	2	
14	HBS0412N	HBS, M4x12 (N) (OPTION)	2	
15	T7-1-20350	Photo Eye (OPTION)	1	
16	T7-6-10510	Wire X7-1(For Photo Eye Time Box) (OPTION)	1	

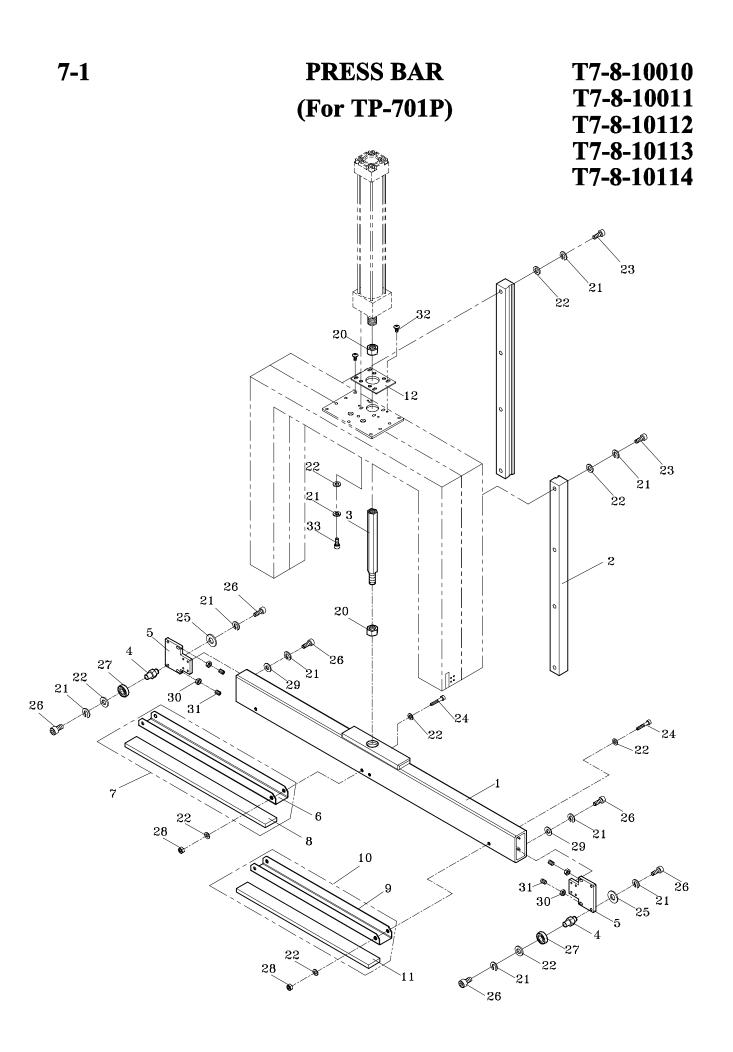
7

### PNEUMATIC UNIT (For TP-701P)





REF.	PART NO.	DESCRIPTION	Q'TY	REMARKS
1	T7-8-10010	Press Bar (For 650Wx500H)	1	SEE PAGE 53
	T7-8-10011	Press Bar (For 850Wx600H)	1	SEE PAGE 53
	T7-8-10012	Press Bar (For 1050Wx800H)	1	SEE PAGE 53
	T7-8-10013	Press Bar (For 1250Wx500H)	1	SEE PAGE 53
	T7-8-10014	Press Bar (For 1250Wx800H)	1	SEE PAGE 53
2	T7-8-30010	Pneumatic Parts (For 600H)	1	SEE PAGE 56
	T7-8-30020	Pneumatic Parts (For 800H)	1	SEE PAGE 56
	T7-8-30040	Pneumatic Parts (For 500H)	1	SEE PAGE 56



### 7-1 PRESS BAR (For TP-701P)

T7-8-10010 T7-8-10011

		(FOI II-70II)		17-0-10011
REF.	PART NO.	DESCRIPTION	Q'TY	REMARKS
	T7-8-10010	Press Bar (For 650Wx500H)	1	
	T7-8-10011	Press Bar (For 850Wx600H)	1	
	T7-8-10012	Press Bar (For 1050Wx800H)	1	
	T7-8-10013	Press Bar (For 1250Wx500H)	1	
	T7-8-10014	Press Bar (For 1250Wx800H)	1	
1	T7-8-10501	Press Bar Absober Plate (For 650W)	2	
	T7-8-10502	Press Bar Absober Plate (For 850W)	1	
	T7-8-10503	Press Bar Absober Plate (For 1050W)	2	
	T7-8-10504	Press Bar Absober Plate (For 1250W)	1	
2	T7-8-10511	Track (For 500H)	2	
	T7-8-10512	Track (For 600H)	2	
	T7-8-10513	Track (For 800H)	2	
3	T7-8-10520	Extension Bar	1	
4	T7-8-10530	Bearing Shaft	8	
5	T7-8-10540	Sliding Block	2	
6	T7-8-10390	Press Bar Absober Plate (For 850W)	2	
		Press Bar Absober Plate (For 1250W)	3	
7	T7-8-10430	Press Bar Absober Ass'y (For 850W)	2	
		Press Bar Absober Ass'y (For 1250W)	3	
8	T7-8-10400	Press Bar Absober (For 850W)	2	
		Press Bar Absober (For 1250W)	3	
9	T7-8-10391	Press Bar Absober Plate (For 650W)	1	
		Press Bar Absober Plate (For 1050W)	2	
10	T7-8-10431	Press Bar Absober Ass'y (For 650W)	1	
		Press Bar Absober Ass'y (For 1050W)	2	
11	T7-8-10401	Press Bar Absober (For 650W)	1	
		Press Bar Absober (For 1050W)	2	
12	T7-5-11190	Cylinder Bracket	1	
20	HN12	HN, M12	2	
21	SW06	SW, M6	46	

7-1 PRESS BAR (For TP-701P)

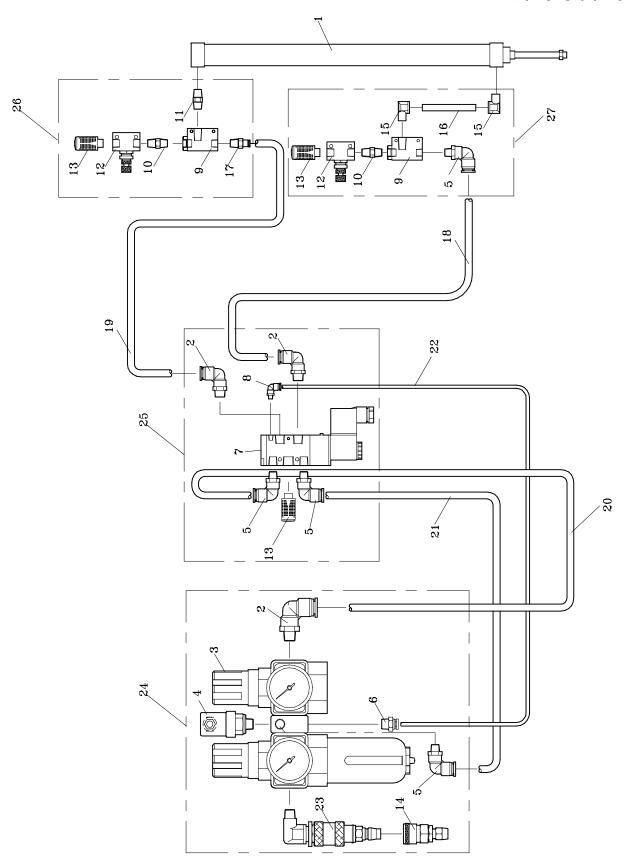
T7-8-10010 T7-8-10011

REF. NO.   DESCRIPTION   QTY   REMARKS			(101 11 7011)		17 0 10011
22       PW06A       PW, M6 (A)       22         23       HBS0630N       HBS, M6x30 (N)       8         24       HBS0640N       HBS, M6x40 (N)       4         25       PW06C       PW, M6 (C)       8         26       HBS0612N       HBS, M6x12 (N)       32         27       BR608ZZ       Bearing, 608ZZ       8         28       HN06       HN, M6       4         29       PW06B       PW, M6 (B)       8         30       HN05       HN, M5       4         31       HSS0515N       HSS, M5x15 (N)       4         32       THS0508N       THS, M5x8 (N)       4		PART NO.	DESCRIPTION	Q'TY	REMARKS
23       HBS0630N       HBS, M6x30 (N)       8         24       HBS0640N       HBS, M6x40 (N)       4         25       PW06C       PW, M6 (C)       8         26       HBS0612N       HBS, M6x12 (N)       32         27       BR608ZZ       Bearing, 608ZZ       8         28       HN06       HN, M6       4         29       PW06B       PW, M6 (B)       8         30       HN05       HN, M5       4         31       HSS0515N       HSS, M5x15 (N)       4         32       THS0508N       THS, M5x8 (N)       4		PW06A	PW. M6 (A)	22	
24       HBS0640N       HBS, M6x40 (N)       4         25       PW06C       PW, M6 (C)       8         26       HBS0612N       HBS, M6x12 (N)       32         27       BR608ZZ       Bearing, 608ZZ       8         28       HN06       HN, M6       4         29       PW06B       PW, M6 (B)       8         30       HN05       HN, M5       4         31       HSS0515N       HSS, M5x15 (N)       4         32       THS0508N       THS, M5x8 (N)       4					
25       PW06C       PW, M6 (C)       8         26       HBS0612N       HBS, M6x12 (N)       32         27       BR608ZZ       Bearing, 608ZZ       8         28       HN06       HN, M6       4         29       PW06B       PW, M6 (B)       8         30       HN05       HN, M5       4         31       HSS0515N       HSS, M5x15 (N)       4         32       THS0508N       THS, M5x8 (N)       4			1	4	
26       HBS0612N       HBS, M6x12 (N)       32         27       BR608ZZ       Bearing, 608ZZ       8         28       HN06       HN, M6       4         29       PW06B       PW, M6 (B)       8         30       HN05       HN, M5       4         31       HSS0515N       HSS, M5x15 (N)       4         32       THS0508N       THS, M5x8 (N)       4				8	
28       HN06       HN, M6       4         29       PW06B       PW, M6 (B)       8         30       HN05       HN, M5       4         31       HSS0515N       HSS, M5x15 (N)       4         32       THS0508N       THS, M5x8 (N)       4	26	HBS0612N	HBS, M6x12 (N)	32	
29       PW06B       PW, M6 (B)       8         30       HN05       HN, M5       4         31       HSS0515N       HSS, M5x15 (N)       4         32       THS0508N       THS, M5x8 (N)       4	27	BR608ZZ	Bearing, 608ZZ	8	
30 HN05 HN, M5 4 31 HSS0515N HSS, M5x15 (N) 4 32 THS0508N THS, M5x8 (N) 4	28	HN06	HN, M6	4	
31 HSS0515N HSS, M5x15 (N) 4 32 THS0508N THS, M5x8 (N) 4	29	PW06B	PW, M6 (B)	8	
32 THS0508N THS, M5x8 (N) 4	30	HN05	HN, M5	4	
	31	HSS0515N	HSS, M5x15 (N)	4	
33 HBS0625N HBS, M6x25 (N) 4	32	THS0508N	THS, M5x8 (N)	4	
	33	HBS0625N	HBS, M6x25 (N)	4	

#### 7-2

#### **PNEUMATIC PARTS**

T7-8-30010 T7-8-30020 T7-8-30040



7-2

### PNEUMATIC PARTS (For TP-701P)

T7-8-30010 T7-8-30020

		(FULTE-701F)		17-0-30020
REF.	PART NO.	DESCRIPTION	Q'TY	REMARKS
	T7-8-30010	Pneumatic Parts (For 600H)	1	
	T7-8-30020	Pneumatic Parts (For 800H)	1	
	T7-8-30040	Pneumatic Parts (For 500H)	1	
1	T6-9-50060	Cylinder (For 600H)	1	
	T6-9-50061	Cylinder (For 800H)	1	
	T7-8-10310	Cylinder (For 500H)	1	
2	T7-8-30160	Tube Fitting-Elbow, § 8-38"	3	
3	T7-8-30170	Air F.R.R Units	1	
4	T7-8-30180	Pressure Switch	1	
5	T7-8-30190	Tube Fitting-Elbow, § 8-1/4"	4	
6	T7-8-30200	Tube Fitting-Straight, § 4-1/4"	1	
7	T7-8-30261	Solenoid Valve	1	
8	T7-8-30270	Tube Fitting-Elbow, § 4-M5	1	
9	T7-8-30321	Quick Exhaust Valve	2	
10	T7-8-30331	Tube Fitting-Straight, 3/8"-3/8'	2	
11	T7-8-30332	Tube Fitting-Straight, 1/4"x1/4"	1	
12	T7-8-30341	Control Valve, 3/8"	2	
13	T7-8-30351	Resin Silencer, 3/8"	3	
14	T7-8-30370	Quick Coupler (Female), 6.5x10	1	
15	T7-8-30501	Tube Fitting-Elbow, 1/4"	2	
16	T7-8-30510	Tube Fitting-Straight, 1/4x2'	1	
17	T7-8-30520	Tube Fitting	1	
18	PU080080	PU Tubing, § 8x80	1	
19	PU080600	PU Tubing, § 8x600 (500H)	1	
	PU080700	PU Tubing, § 8x700 (600H)	1	
	PU080900	PU Tubing, § 8x900 (800H)	1	
20	PU081500	PU Tubing, § 8x1500	1	
21	PU081650	PU Tubing, § 8x1650	1	
22	PU041900	PU Tubing, § 4x1900	1	
23	T6-9-60040	Quick Coupler (Male), 1/4" Ass'y	1	
24	T7-8-30610	Air F.R.R Units Ass'y	1	
25	T7-8-30620	Solenoid Valve Ass'y	1	
26	T7-8-30630	Control Valve Ass'y	1	
27	T7-8-30640	Control Valve Ass'y	1	
				10/2006

10/2006